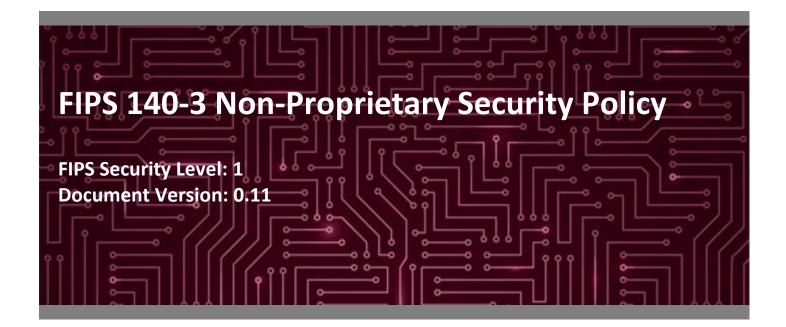
ExtraHop Networks, Inc.

ExtraHop Cryptographic Module Software Version: 1.0



Prepared for:



ExtraHop Networks, Inc. 520 Pike St., Suite 1600 Seattle, WA 98101 United States of America

Phone: +1 877 333 9872 <u>www.extrahop.com</u> Prepared by:



Corsec Security, Inc. 12600 Fair Lakes Circle, Suite 210 Fairfax, VA 22033 United States of America

Phone: +1 703 267 6050 www.corsec.com

<u>Abstract</u>

This is a non-proprietary Cryptographic Module Security Policy for the ExtraHop Cryptographic Module (software version: 1.0) from ExtraHop Networks, Inc. (ExtraHop). This Security Policy describes how the ExtraHop Cryptographic Module meets the security requirements of Federal Information Processing Standards (FIPS) Publication 140-3, which details the U.S. and Canadian government requirements for cryptographic modules. More information about the FIPS 140-3 standard and validation program is available on the Cryptographic Module Validation Program (CMVP) website, which is maintained by the National Institute of Standards and Technology (NIST) and the Canadian Centre for Cyber Security (CCCS).

This document also describes how to run the module in a secure Approved mode of operation. This policy was prepared as part of the Level 1 FIPS 140-3 validation of the module. The ExtraHop Cryptographic Module is referred to in this document as "ExtraHop Crypto Module" or "module".

References

This document deals only with operations and capabilities of the module in the technical terms of a FIPS 140-3 cryptographic module security policy. More information is available on the module from the following sources:

- The ExtraHop website (<u>www.extrahop.com</u>) contains information on the full line of products and solutions from ExtraHop.
- The search page on the CMVP website (<u>https://csrc.nist.gov/Projects/cryptographic-module-validation-program/Validated-Modules/Search</u>) can be used to locate and obtain vendor contact information for technical or sales-related questions about the module.

Document Organization

ISO/IEC 19790 Annex B uses the same section naming convention as *ISO/IEC 19790* section 7 - Security requirements. For example, Annex B section B.2.1 is named "General" and B.2.2 is named "Cryptographic module specification," which is the same as *ISO/IEC 19790* section 7.1 and section 7.2, respectively. Therefore, the format of this Security Policy is presented in the same order as indicated in Annex B, starting with "General" and ending with "Mitigation of other attacks." If sections are not applicable, they have been marked as such in this document.

Table of Contents

1.	General5		
2.	Crypt (2.1 2.2 2.3 2.4	ographic Module Specification Operational Environments Algorithm Implementations Cryptographic Boundary Modes of Operation	.7 .8 L4
3.	Crypt	ographic Module Interfaces1	L 7
4.	Roles , 4.1 4.2 4.3	Services, and Authentication 1 Authorized Roles 1 Authentication Methods 1 Services 1	18 19
5.	Softw	are/Firmware Security2	23
6.	Opera	itional Environment2	24
7.	Physic	cal Security2	25
8.	Non-I	nvasive Security2	26
9.	Sensit	ive Security Parameter Management2	27
	9.1	Keys and Other SSPs 2	
	9.2	DRBGs	
	9.3	SSP Storage Techniques	
	9.4 0.5	SSP Zeroization Methods	
	9.5	RBG Entropy Sources 3	
10.		ests	
	10.1 10.2	Pre-Operational Self-Tests	
	10.2	Self-Test Failure Handling	
11		ycle Assurance	
11.	11.1	Secure Installation	
	11.2	Initialization	
	11.2	Setup	
	11.4	Administrator Guidance	
	11.5	Non-Administrator Guidance	
12.	Mitiga	ation of Other Attacks	36
Арр	endix A	A. Acronyms and Abbreviations3	37

List of Tables

Table 1 – Security Levels	5
, Table 2 – Tested Operational Environments	
Table 3 – Vendor-Affirmed Operational Environments	
Table 4 – Approved Algorithms	9
Table 5 – Non-Approved Algorithms Allowed in the Approved Mode of Operation	
Table 6 – Non-Approved Algorithms Not Allowed in the Approved Mode of Operation	. 13
Table 7 – Ports and Interfaces	. 17
Table 8 – Roles, Service Commands, Input and Output	. 18
Table 9 – Approved Services	. 19
Table 10 – Non-Approved Services	. 21
Table 11 – SSPs	. 27
Table 12 – Non-Deterministic Random Number Generation Specification	. 30
Table 13 – Acronyms and Abbreviations	. 37

List of Figures

Figure 1 – GPC Block Diagram	15
Figure 2 – Module Block Diagram (with Cryptographic Boundary)	16

1. General

ExtraHop Networks, Inc. is a recognized market leader in cloud-native network detection and response (NDR). ExtraHop's dynamic cyber defense platform, Reveal(x) 360, helps organizations detect and respond to advanced threats—before they compromise a business. ExtraHop applies cloud-scale Al¹ to petabytes of traffic per day, performing line-rate decryption and behavioral analysis across all infrastructure, workloads, and data-in-flight. With complete visibility from ExtraHop, enterprises can detect malicious behavior, hunt advanced threats, and forensically investigate any incident with confidence.

Reveal(x) 360 is a SaaS²-based NDR solution that provides unified security across on-premises and cloud environments, 360-degree visibility and situational intelligence without friction, and immediate value with a low management burden. ExtraHop sensors deployed in data centers, clouds, and remote sites decrypt and process network data, extracting records and de-identified metadata which are sent securely to Reveal(x) 360 for behavioral analysis, real-time threat detection, and investigation. A cloud-hosted control plane—accessible from anywhere via the secure web-based Reveal(x) 360 user interface—provides a unified view of the environments where sensors are deployed.

The ExtraHop Cryptographic Module 1.0 is a cryptographic library embedded in the ExtraHop Reveal(x) 360 application software. The ExtraHop Cryptographic Module 1.0 offers symmetric encryption/decryption, digital signature generation/verification, hashing, cryptographic key generation, random number generation, message authentication, and key establishment functions to secure data-at-rest/data-in-flight and to support secure communications protocols (including SSH³ and TLS⁴ 1.2/1.3).

The ExtraHop Cryptographic Module is validated at the FIPS 140-3 section levels shown in Table 1.

ISO/IEC 24579 Section 6. [Number Below]	FIPS 140-3 Section Title	Security Level
1	General	1
2	Cryptographic Module Specification	1
3	Cryptographic Module Interfaces	1
4	Roles, Services, and Authentication	1
5	Software/Firmware Security	1
6	Operational Environment	1
7	Physical Security	N/A
8	Non-Invasive Security	N/A
9	Sensitive Security Parameter Management	1
10	Self-Tests	1

Table 1 – Security Levels

¹ AI – Artificial Intelligence

² SaaS – Software as a Service

³ SSH – Secure Shell

⁴ TLS – Transport Layer Security

ISO/IEC 24579 Section 6. [Number Below]	FIPS 140-3 Section Title	Security Level
11	Life-Cycle Assurance	1
12	Mitigation of Other Attacks	N/A

The module has an overall security level of 1.

2. Cryptographic Module Specification

The ExtraHop Cryptographic Module is a software module with a multi-chip standalone embodiment. The module is designed to operate within a modifiable operational environment. Additionally, the module is designed to utilize the AES-NI⁵ extended instruction set when available by the host platform's CPU for processor algorithm acceleration (PAA) of its AES implementation.

2.1 Operational Environments

The module was tested and found to be compliant with FIPS 140-3 requirements on the operational environments (OE) listed in Table 2.

#	Operating System	Hardware Platform	Processor	PAA/Acceleration
1	ExtraHop OS 8.6	EDA 8200 appliance	Intel Xeon Silver 4110	With
2	ExtraHop OS 8.6	EDA 8200 appliance	Intel Xeon Silver 4110	Without
3	ExtraHop OS 8.6 on VMware ESXi 6.7	Dell PowerEdge R640-XL	Intel Xeon Silver 4110	With
4	ExtraHop OS 8.6 on VMware ESXi 6.7	Dell PowerEdge R640-XL	Intel Xeon Silver 4110	Without
5	ExtraHop OS 8.6 on VMware ESXi 7.0	Dell PowerEdge R740	Intel Xeon Silver 4110	With
6	ExtraHop OS 8.6 on VMware ESXi 7.0	Dell PowerEdge R740	Intel Xeon Silver 4110	Without

Table 2 – Tested Operational Environments

The vendor affirms the module's continued validation compliance when operating on the bare-metal environments listed in Table 3.

	Tuble 5 Vendor Annieu Operational Environments					
#	Operating System	Hardware Platform				
1	ExtraHop OS 8.6	EDA 1200 appliance				
2	ExtraHop OS 8.6	EDA 4200 appliance				
3	ExtraHop OS 8.6	EDA 6200 appliance				
4	ExtraHop OS 8.6	EDA 9200 appliance				
5	ExtraHop OS 8.6	EDA 10200 appliance				
6	ExtraHop OS 8.6	EXA 5200 appliance				
7	ExtraHop OS 8.6	ETA 8250 appliance				
8	ExtraHop OS 8.7	EDA 1200 appliance				

Table 3 – Vendor-Affirmed Operational Environments

⁵ AES-NI – Advanced Encryption Algorithm New Instructions

#	Operating System	Hardware Platform
9	ExtraHop OS 8.7	EDA 4200 appliance
10	ExtraHop OS 8.7	EDA 6200 appliance
11	ExtraHop OS 8.7	EDA 9200 appliance
12	ExtraHop OS 8.7	EDA 10200 appliance
13	ExtraHop OS 8.7	EXA 5200 appliance
14	ExtraHop OS 8.7	ETA 8250 appliance

The cryptographic module maintains validation compliance when operating on any general-purpose computer (GPC) provided that the GPC uses any single-user operating system/mode specified on the validation certificate, or another compatible single-user operating system. The module also maintains compliance when operating on a GPC in any of the following virtual environments:

- ExtraHop OS 8.6 or 8.7 on VMware ESX/ESXi (5.5 or later)
- ExtraHop OS 8.6 or 8.7 on Linux KVM
- ExtraHop OS 8.6 or 8.7 on Microsoft Hyper-V (Windows Server 2012 or later)

Note that such a GPC may be deployed on-prem or in one of the following supported public cloud environments:

- Amazon Web Services
- Google Cloud Platform
- Microsoft Azure

The CMVP makes no statement as to the correct operation of the module or the security strengths of the generated keys when ported to an operational environment not listed on the validation certificate.

2.2 Algorithm Implementations

The module implements cryptographic algorithms in the following providers:

- ExtraHop Cryptographic Module (libcrypto) version 1.0 Cert. A2293)
- ExtraHop Cryptographic Module (libssl) version 1.0 (Cert. A2294)

Validation certificates for each Approved security function are listed in Table 4. Note that there are algorithms, modes, and key/moduli sizes that have been CAVP-tested but are not used by any Approved service of the module. Only the algorithms, modes/methods, and key lengths/curves/moduli shown in Table 4 are used by an Approved service of the module.

CAVP Certificate ⁶	Algorithm and Standard	Mode / Method	Description / Key Size(s) / Key Strengths	Use / Function
<u>A2293</u>	AES FIPS PUB ⁷ 197 NIST SP 800-38A	CBC ⁸ , CFB1 ⁹ , CFB8, CFB128, CTR ¹⁰ , ECB ¹¹ , OFB ¹²	128, 192, 256	Encryption/decryption
<u>A2293</u>	AES NIST SP 800-38B	CMAC ¹³	128, 192, 256	MAC generation/verification
<u>A2293</u>	AES NIST SP 800-38C	CCM ¹⁴	128, 192, 256	Encryption/decryption
<u>A2293</u>	AES NIST SP 800-38D	GCM ¹⁵ (internal IV)	128, 192, 256	Encryption/decryption
<u>A2293</u>	AES NIST SP 800-38D	GMAC ¹⁶	128, 192, 256	MAC Generation/verification
<u>A2293</u>	AES NIST SP 800-38E	XTS ^{17,18,19}	128, 256	Encryption/decryption
<u>A2293</u>	AES NIST SP 800-38F	KW ²⁰ , KWP ²¹	128, 192, 256	Key wrapping/unwrapping
Vendor Affirmed	CKG ²² NIST SP 800-133rev2	-	-	Cryptographic key generation
<u>A2293</u>	CVL ²³ NIST SP 800-135rev1	KDF (SSH, TLS ²⁴ v1.0/1.1, v1.2)	-	Key derivation No parts of the SSH or TLS protocols, other than the KDFs, have been tested by the CAVP and CMVP.
<u>A2293</u>	CVL RFC ²⁵ 7627	KDF (TLS v1.2)	-	Key derivation No part of the TLS v1.2 protocol, other than the KDF, has been tested by the CAVP and CMVP.

Table 4 – Approved Algorithms

⁶ This table includes vendor-affirmed algorithms that are approved but CAVP testing is not yet available.

- ⁷ PUB Publication
- ⁸ CBC Cipher Block Chaining
- ⁹ CFB Cipher Feedback
- ¹⁰ CTR Counter
- ¹¹ ECB Electronic Code Book
- ¹² OFB Output Feedback
- ¹³ CMAC Cipher-Based Message Authentication Code
- $^{\rm 14}\,\rm CCM$ Counter with Cipher Block Chaining Message Authentication Code
- ¹⁵ GCM Galois Counter Mode
- $^{\rm 16}\,\rm GMAC$ Galois Message Authentication Code
- $^{\rm 17}$ XOR Exclusive OR
- $^{\rm 18}\,\rm XEX-XOR$ Encrypt XOR
- $^{19}\,\rm XTS$ XEX-Based Tweaked-Codebook Mode with Ciphertext Stealing
- ²⁰ KW Key Wrap
- ²¹ KWP Key Wrap with Padding
- ²² CKG Cryptographic Key Generation
- ²³ CVL Component Validation List
- ²⁴ TLS Transport Layer Security
- ²⁵ RFC Request for Comments

ExtraHop Cryptographic Module 1.0 ©2023 ExtraHop Networks, Inc.

CAVP Certificate ⁶	Algorithm and Standard	Mode / Method	Description / Key Size(s) / Key Strengths	Use / Function
<u>A2294</u>	CVL <i>RFC 8446</i>	KDF (TLS v1.3)	-	Key derivation
				No part of the TLS v1.3 protocol, other than the KDF, has been tested by the CAVP and CMVP.
<u>A2293</u>	DRBG ²⁷ NIST SP 800-90Arev1	Counter-based	128, 192, 256-bit AES-CTR	Deterministic random bit generation
<u>A2293</u>	DSA ²⁸ FIPS PUB 186-4	-	2048/224, 2048/256, 3072/256	Key pair generation
		-	2048/224, 2048/256, 3072/256 (SHA2-224, SHA2- 256, SHA2-384, SHA2-512)	Domain parameter generation
		-	2048/224, 2048/256, 3072/256 (SHA2-224, SHA2- 256, SHA2-384, SHA2-512)	Domain parameter verification
		-	2048/224, 2048/256, 3072/256 (SHA-1, SHA2-224, SHA2-256, SHA2-384, SHA2- 512)	Digital signature verification
<u>A2293</u>	ECDSA ²⁹ FIPS PUB 186-4	Secret generation mode: Testing candidates	B-233, B-283, B-409, B-571, K-233, K-283, K-409, K-571, P-224, P-256, P-384, P-521	Key pair generation
		-	B-163, B-233, B-283, B-409, B-571, K-163, K-233, K-283, K-409, K-571, P-192, P-224, P-256, P-384, P-521 (SHA-1, SHA2-224, SHA2-256, SHA2- 384, SHA2-512)	Public key validation
		-	B-163, B-233, B-283, B-409, B-571, K-163, K-233, K-283, K-409, K-571, P-192, P-224, P-256, P-384, P-521 (SHA-1, SHA2-224, SHA2-256, SHA2- 384, SHA2-512)	Digital signature verification
<u>A2293</u>	HMAC FIPS PUB 198-1	SHA-1, SHA2-224, SHA2- 256, SHA2-384, SHA2- 512, SHA3-224, SHA3- 256, SHA3-384, SHA3- 512	112 (minimum)	Message authentication
<u>A2293</u>	KAS-ECC-SSC ³⁰ NIST SP 800-56Arev3	ephemeralUnified	B-233, B-283, B-409, B-571, K-233, K-283, K-409, K-571, P-224, P-256, P-384, P-521	Shared secret computation

ExtraHop Cryptographic Module 1.0

©2023 ExtraHop Networks, Inc.

²⁷ DRBG – Deterministic Random Bit Generator

²⁸ DSA – Digital Signature Algorithm

 ²⁹ ECDSA – Elliptic Curve Digital Signature Algorithm
 ³⁰ KAS-ECC-SSC – Key Agreement Scheme - Elliptic Curve Cryptography - Shared Secret Computation

CAVP Certificate ⁶	Algorithm and Standard	Mode / Method	Description / Key Size(s) / Key Strengths	Use / Function
<u>A2293</u>	KAS-FFC-SSC ³¹ NIST SP 800-56Arev3	dhEphem	2048/224 (FB), 2048/256 (FC)	
<u>A2293</u>	KDA ³² NIST SP 800-56Crev2	HKDF	SHA2-224, SHA2-256, SHA2- 384, SHA2-512, SHA2- 512/224, SHA2-512/256, SHA3-224, SHA3-256, SHA3- 384, SHA3-512)	Key derivation
<u>A2293</u>	KTS ³³ NIST SP 800-38C	AES-CCM	128, 192, 256	Key wrap/unwrap (authenticated encryption) ³⁴ Key establishment methodology provides between 128 and 256 bits of encryption strength
<u>A2293</u>	KTS NIST SP 800-38D	AES-GCM	128, 192, 256	Key wrap/unwrap (authenticated encryption) ³⁵ Key establishment methodology provides between 128 and 256 bits of encryption strength
<u>A2293</u>	KTS NIST SP 800-38F	AES-KW, AES-KWP	128, 192, 256	Key wrap/unwrap Key establishment methodology provides between 128 and 256 bits of encryption strength
<u>A2293</u>	KTS FIPS PUB 197 NIST SP 800-38B	AES-CMAC	128, 192, 256	Key wrap/unwrap (encryption with message authentication) ³⁶ Key establishment methodology provides between 128 and 256 bits of encryption strength
<u>A2293</u>	KTS FIPS PUB 197 FIPS PUB 198-1	AES-ECB with HMAC	128, 192, 256	Key wrap/unwrap (encryption with message authentication) ³⁷ Key establishment methodology provides between 128 and 256 bits of encryption strength
<u>A2293</u>	PBKDF2 ³⁸ NIST SP 800-132	Section 5.4, option 1a	SHA-1, SHA2-224, SHA2-256, SHA2-384, SHA2-512, SHA3- 224, SHA3-256, SHA3-384, SHA3-512	Password-based key derivation
<u>A2293</u>	RSA³⁹ FIPS PUB 186-4, Appendix B.3.3	Key generation mode: B.3.3	2048, 3072, 4096	Key pair generation

³¹ KAS-FFC-SSC – Key Agreement Scheme - Finite Field Cryptography - Shared Secret Computation

³⁸ PBKDF – Password-based Key Derivation Function

©2023 ExtraHop Networks, Inc.

³² KDA – Key Derivation Algorithm

³³ KTS – Key Transport Scheme

³⁴ Per FIPS 140-3 Implementation Guidance D.G, AES-CCM is an Approved key transport technique.

³⁵ Per FIPS 140-3 Implementation Guidance D.G, AES-GCM is an Approved key transport technique.

 $^{^{\}rm 36}$ Per FIPS 140-3 Implementation Guidance D.G, AES with CMAC is an Approved key transport technique.

³⁷ Per FIPS 140-3 Implementation Guidance D.G, AES (in any Approved mode) with HMAC is an Approved key transport technique.

³⁹ RSA – Rivest Shamir Adleman

CAVP Certificate ⁶	Algorithm and Standard	Mode / Method	Description / Key Size(s) / Key Strengths	Use / Function
<u>A2293</u>	RSA FIPS PUB 186-4	X9.31	2048, 3072, 4096 (SHA2-256, SHA2-384, SHA2-512)	Digital signature generation
			1024, 2048, 3072, 4096 (SHA-1, SHA2-256, SHA2- 384, SHA2-512)	Digital signature verification
		PKCS#1 v1.5	2048, 3072, 4096 (SHA2-224, SHA2-256, SHA2-384, SHA2- 512)	Digital signature generation
			1024, 2048, 3072, 4096 (SHA-1, SHA2-224, SHA2- 256, SHA2-384, SHA2-512)	Digital signature verification
		PSS ⁴⁰	2048, 3072, 4096 (SHA2-224, SHA2-256, SHA2-384, SHA2- 512)	Digital signature generation
			1024, 2048, 3072, 4096 (SHA-1, SHA2-224, SHA2- 256, SHA2-384, SHA2-512)	Digital signature verification
<u>A2293</u>	SHA-3 FIPS PUB 202	SHA3-224, SHA3-256, SHA3-384, SHA3-512, SHAKE ⁴¹ -128, SHAKE-256	-	Message digest
<u>A2293</u>	SHS ⁴² FIPS PUB 180-4	SHA-1, SHA2-224, SHA2- 256, SHA2-384, SHA2- 512	-	Message digest
<u>A2293</u>	Triple-DES NIST SP 800-67 NIST SP 800-38A	CBC, CFB1, CFB8, CFB64, ECB, OFB	112, 168	Decryption
<u>A2293</u>	Triple-DES NIST SP 800-67 NIST SP 800-38B	CMAC	112, 168	MAC verification

The vendor affirms the following cryptographic security methods:

<u>Cryptographic key generation</u> – In compliance with section 6.1 of *NIST SP 800-133rev2*, the module uses its Approved DRBG to generate random bits and seeds used for asymmetric key generation. The generated seed is an unmodified output from the DRBG. The cryptographic module invokes a GET command to obtain entropy for random number generation (the module requests 256 bits of entropy from the calling application per request), and then passively receives entropy from the calling application while having no knowledge of the entropy source and exercising no control over the amount or the quality of the obtained entropy.

⁴⁰ PSS – Probabilistic Signature Scheme

⁴¹ SHAKE – Secure Hash Algorithm KECCAK

⁴² SHS – Secure Hash Standard

The calling application and its entropy sources are located within the operational environment inside the module's physical perimeter but outside the cryptographic boundary. Thus, there is no assurance of the minimum strength of the generated keys.

The module implements the non-Approved but allowed algorithms shown in Table 5 below.

Algorithm	Caveat	Use / Function
AES (Cert. <u>A2293</u>)	Key establishment methodology provides between 112 and 256 bits of encryption strength	Key unwrapping (using any Approved mode)
RSA (Cert. <u>A2293</u>)	Key establishment methodology provides between 112 and 256 bits of encryption strength	Key transport ⁴³ (un-encapsulation only)
SHA-1 (Cert. <u>A2293</u>)	-	Digital signature generation in TLS v1.0/1.144
Triple-DES (Cert. <u>A2293</u>)	Key establishment methodology provides 112 bits of encryption strength	Key unwrapping (using any Approved mode with two-key or three-key)

Table 5 – Non-Approved Algorithms Allowed in the Approved Mode of Operation

The module does not implement any non-Approved algorithms in the Approved mode of operation with no security claimed.

The module employs the non-Approved algorithms shown in Table 6 below. These algorithms shall not be used in the module's Approved mode of operation.

Algorithm	Use / Function
AES-GCM (non-compliant when used with external IV)	Authenticated encryption/decryption
AES-OCB ⁴⁵	Authenticated encryption/decryption
ANSI X9.31 RNG (with 128-bit AES core)	Random number generation
ARIA	Encryption/decryption
Blake2	Encryption/decryption
Blowfish	Encryption/decryption
Camellia	Encryption/decryption
CAST, CAST5	Encryption/decryption
ChaCha20	Encryption/decryption
DES	Encryption/decryption
DH (non-compliant with key sizes below 2048 bits)	Key agreement
DSA (non-compliant)	Digital signature generation

⁴³ Per FIPS 140-3 Implementation Guidance D.G, RSA key transport is an allowed key transport technique when using the PKCS #1 v1.5 padding scheme and a modulus of at least 2048 bits.

⁴⁵ OCB – Offset Codebook

⁴⁴ Per NIST SP 800-52, SHA-1 is allowed for generating digital signatures on ephemeral parameters within TLS v1.0/1.1.

Algorithm	Use / Function
ECDSA (non-compliant)	Digital signature generation
RSA (non-compliant when used with SHA-1 outside the TLS protocol)	Digital signature generation
DSA (non-compliant with key sizes below the minimums Approved for Approved mode)	Key pair generation, digital signature verification
ECDH (non-compliant with curves P-192, K-163, B- 163, and non-NIST curves)	Key agreement
ECDSA (non-compliant with curves P-192, K-163, B- 163, and non-NIST curves)	Key pair generation, digital signature verification
EdDSA ⁴⁶	Key pair generation, digital signature generation, digital signature verification
IDEA	Encryption/decryption
MD2, MD4, MD5	Message digest
Poly1305	Message authentication code
RC2 ⁴⁷ , RC4, RC5	Encryption/decryption
RIPEMD	Message digest
RMD160	Message digest
RSA (non-compliant with non-approved/untested key sizes, and functions)	Key pair generation; digital signature generation; digital signature verification; key transport
SEED	Encryption/decryption
SM2, SM3	Message digest
SM4	Encryption/decryption
Triple-DES (non-compliant)	Encryption; MAC generation; key wrap
Whirlpool	Message digest

2.3 Cryptographic Boundary

As a software cryptographic module, the module has no physical components. The physical perimeter of the cryptographic module is defined by each host platform on which the module is installed. Figure 1 below illustrates a block diagram of a typical GPC and the module's physical perimeter.

⁴⁷ RC – Rivest Cipher

⁴⁶ EdDSA – Edwards-curve Digital Signature Algorithm

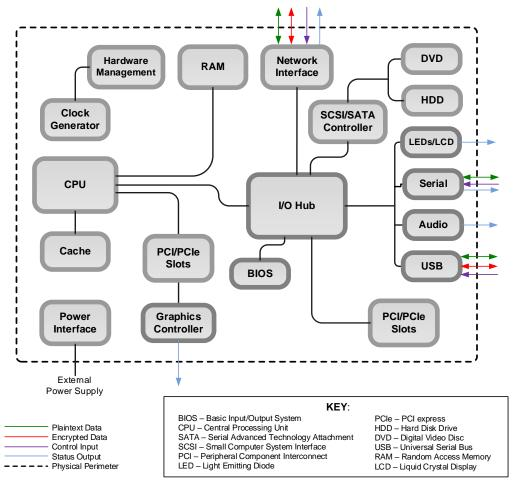


Figure 1 – GPC Block Diagram

The module's cryptographic boundary consists of all functionalities contained within the module's compiled source code and comprises the following components:

- libcrypto (cryptographic primitives library file)
- libssl (TLS protocol library file)
- libcrypto.hmac (an HMAC digest file for libcrypto integrity checks)
- libssl.hmac (an HMAC digest file for libssl integrity checks)

The cryptographic boundary is the contiguous perimeter that surrounds all memory-mapped functionality provided by the module when loaded and stored in the host device's memory. The module is entirely contained within the physical perimeter.

Figure 2 shows the logical block diagram of the module executing in memory and its interactions with surrounding software components, as well as the module's physical perimeter and cryptographic boundary.

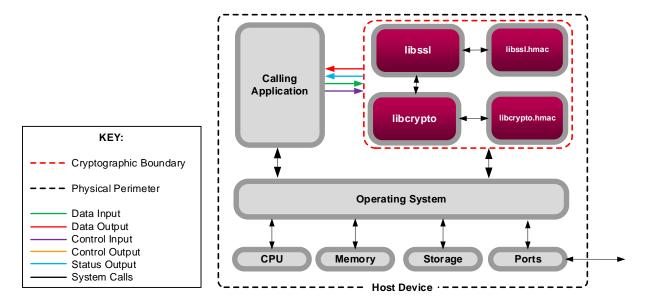


Figure 2 – Module Block Diagram (with Cryptographic Boundary)

2.4 Modes of Operation

The module supports two modes of operation: Approved and Non-approved. The module will be in Approved mode when all pre-operational self-tests have completed successfully, and only Approved services are invoked. Table 4 and Table 5 above list the Approved and allowed algorithms; Table 9 provides descriptions of the Approved services.

The module can also alternate service-by-service between Approved and non-Approved modes of operation. The module will switch to the non-Approved mode upon execution of a non-Approved service. The module will switch back to the Approved mode upon execution of an Approved service. Table 6 lists the non-Approved algorithms implemented by the module; Table 10 below lists the services that constitute the non-Approved mode.

When following the guidance in this document, CSPs are not shared between Approved and non-Approved services and modes of operation.

3. Cryptographic Module Interfaces

FIPS 140-3 defines the following logical interfaces for cryptographic modules:

- Data Input
- Data Output
- Control Input
- Control Output
- Status Output

As a software library, the cryptographic module has no direct access to any of the host platform's physical ports, as it communicates only to the calling application via its well-defined API. A mapping of the FIPS-defined interfaces and the module's ports and interfaces at the physical and logical boundaries can be found in Table 7. Note that the module does not output control information, and thus has no specified control output interface.

Physical Port	Logical Interface	Data That Passes Over Port/Interface
Physical data input port(s) of the tested platforms	 Data Input API input arguments that provide input data for processing 	 Data to be encrypted, decrypted, signed, verified, or hashed Keys to be used in cryptographic services Random seed material for the module's DRBG Keying material to be used as input to key establishment services
Physical data output port(s) of the tested platforms	 Data Output API output arguments that return generated or processed data back to the caller 	 Data that has been encrypted, decrypted, or verified Digital signatures Hashes Random values generated by the module's DRBG Keys established using module's key establishment methods
Physical control input port(s) of the tested platforms	 Control Input API input arguments that are used to initialize and control the operation of the module 	 API commands invoking cryptographic services Modes, key sizes, etc. used with cryptographic services
Physical status output port(s) of the tested platforms	Status Output API call return values 	 Status information regarding the module Status information regarding the invoked service/operation

Table 7 – Ports and Interfaces

4. Roles, Services, and Authentication

The sections below describe the module's authorized roles, services, and operator authentication methods.

4.1 Authorized Roles

The module supports a Crypto Officer (CO) that authorized operators can assume. The CO role performs cryptographic initialization or management functions and general security services.

The module also supports the following role(s):

• User – The User role performs general security services, including cryptographic operations and other approved security functions.

The module does not support multiple concurrent operators. The calling application that loaded the module is its only operator.

Table 8 below lists the supported roles, along with the services (including input and output) available to each role.

Role	Service	Input	Output
со	Show Status	API call parameters	Current operational status
СО	Perform self-tests on-demand	Re-instantiate module; API call parameters	Status
СО	Zeroize	Restart calling application; reboot or power-cycle host platform	None
CO	Show versioning information	API call parameters	Module name, version
User	Perform symmetric encryption	API call parameters, key, plaintext	Status, ciphertext
User	Perform symmetric decryption	API call parameters, key, ciphertext	Status, plaintext
User	Generate symmetric digest	API call parameters, key, plaintext	Status, digest
User	Verify symmetric digest	API call parameters, digest	Status
User	Perform authenticated symmetric encryption	API call parameters, key, plaintext	Status, ciphertext
User	Perform authenticated symmetric decryption	API call parameters, key, ciphertext	Status, plaintext
User	Generate random number	API call parameters	Status, random bits
User	Perform keyed hash operations	API call parameters, key, message	Status, MAC ⁴⁸
User	Perform hash operation	API call parameters, message	Status, hash
User	Generate DSA domain parameters	API call parameters	Status, domain parameters
User	Verify DSA domain parameters	API call parameters	Status, domain parameters
User	Generate asymmetric key pair	API call parameters	Status, key pair
User	Verify ECDSA public key	API call parameters, key	Status
User	Generate digital signature	API call parameters, key, message	Status, signature

Table 8 – Roles, Service Commands, Input and Output

⁴⁸ MAC – Message Authentication Code

Role	Service	Input	Output
User	Verify digital signature	API call parameters, key, signature, message	Status
User	Perform key wrap	API call parameters, encryption key, key	Status, encrypted key
User	Perform key unwrap	API call parameters, decryption key, encrypted key	Status, decrypted key
User	Compute shared secret	API call parameters	Status, shared secret
User	Derive SSH keys	API call parameters, SSH master secret	Status, SSH keys
User	Derive TLS keys	API call parameters, TLS pre- master secret	Status, TLS keys
User	Derive key via HKDF	API call parameters	Status, key
User	Derive key via PBKDF2	API call parameters, passphrase	Status, key
User	Generate symmetric digest (CMAC)	API call parameters, key, message	Status, MAC

4.2 Authentication Methods

The module does not support authentication mechanisms; roles are implicitly selected based on the service invoked. Refer to Table 8 above for a listing of the services associated with each authorized role.

4.3 Services

Descriptions of the services available to the authorized roles are provided in Table 9 below.

This module is a software library that provides cryptographic functionality to calling applications. As such, calls to cryptographic functions originate outside the module boundary and occur at the API level, and it cannot be determined by context if the invoked security function is being used as part of an approved security service. Thus, per *FIPS 140-3 Implementation Guidance IG* 2.4.C, the module is not required to provide the indicator at the API level of cryptographic functions. The return values listed in the "Indicator" column provide status that the invoked cryptographic function has completed.

Please note that the keys and Sensitive Security Parameters (SSPs) listed in the table indicate the type of access required using the following notation:

- G = Generate: The module generates or derives the SSP.
- R = Read: The SSP is read from the module (e.g., the SSP is output).
- W = Write: The SSP is updated, imported, or written to the module.
- E = Execute: The module uses the SSP in performing a cryptographic operation.
- Z = Zeroize: The module zeroizes the SSP.

Service	Description	Approved Security Function(s)	Keys and/or SSPs	Roles	Access Rights to Keys and/or SSPs	Indicator
Show Status	Return mode status	None	None	СО	N/A	N/A
Perform self- tests on- demand	Perform pre- operational self- tests	None	None	СО	N/A	API return value

Table 9 – Approved Services

ExtraHop Cryptographic Module 1.0

©2023 ExtraHop Networks, Inc.

Service	Description	Approved Security Function(s)	Keys and/or SSPs	Roles	Access Rights to Keys and/or SSPs	Indicator
Zeroize	Zeroize and de- allocate memory containing sensitive data	None	All SSPs	со	All SSPs – Z	N/A
Show versioning information	Return module versioning information	None	None	СО	N/A	N/A
Perform symmetric encryption	Encrypt plaintext data	AES (CBC, CFB1, CFB8, CFB128, CTR, ECB, OFB, KW, KWP) (Cert. <u>A2293</u>) XTS-AES (Cert. <u>A2293</u>)	AES key XTS-AES key	User	AES key – WE XTS-AES key – WE	API return value
Perform symmetric decryption	Decrypt ciphertext data	AES (CBC, CFB1, CFB8, CFB128, CTR, ECB, OFB, KW, KWP) (Cert. <u>A2293</u>) XTS-AES (Cert. <u>A2293</u>) Triple-DES (CBC, CFB1, CFB8, CFB64, ECB, OFB) (Cert. <u>A2293</u>)	AES key XTS-AES key Triple-DES key	User	AES key – WE XTS-AES key – WE Triple-DES key – WE	API return value
Generate symmetric digest	Generate symmetric digest	AES CMAC (Cert. <u>A2293</u>) AES GMAC (Cert. <u>A2293</u>)	AES CMAC key AES GMAC key	User	AES CMAC key – WE AES GMAC key – WE	API return value
Verify symmetric digest	Verify symmetric digest	AES CMAC (Cert. <u>A2293</u>) AES GMAC (Cert. <u>A2293</u>) Triple-DES CMAC (Cert. <u>A2293</u>)	AES CMAC key AES GMAC key Triple-DES CMAC key	User	AES CMAC key – WE AES GMAC key – WE Triple-DES CMAC key – WE	API return value
Perform authenticated symmetric encryption	Encrypt plaintext using supplied AES GCM key and IV	AES GCM (Cert. <u>A2293</u>)	AES GCM key AES GCM IV	User	AES GCM key – WE AES GCM IV – WE	API return value
Perform authenticated symmetric decryption	Decrypt ciphertext using supplied AES GCM key and IV	AES GCM (Cert. <u>A2293</u>)	AES GCM key AES GCM IV	User	AES GCM key – WE AES GCM IV – WE	API return value
Generate random number	Return random bits to the calling application	DRBG (Cert. <u>A2293</u>)	DRBG entropy input DRBG seed DRBG 'V' value DRBG 'Key' value	User	DRBG entropy input – WE DRBG seed – GE DRBG 'V' value – GE DRBG 'Key' value – GE	API return value
Perform keyed hash operations	Compute a message authentication code	HMAC (Cert. <u>A2293)</u> SHA (Cert. <u>A2293</u>)	HMAC key	User	HMAC key – WE	API return value
Perform hash operation	Compute a message digest	SHA (Cert. <u>A2293</u>)	None	User	N/A	API return value
Generate DSA domain parameters	Generate DSA domain parameters	DSA (Cert. <u>A2293</u>)	None	User	N/A	API return value
Verify DSA domain parameters	Verify DSA domain parameters	DSA (Cert. <u>A2293</u>)	None	User	N/A	API return value
Generate asymmetric key pair	Generate a public/private key pair	DSA (Cert. <u>A2293</u>) ECDSA (Cert. <u>A2293</u>) RSA (Cert. <u>A2293</u>)	DSA public key DSA private key ECDSA public key ECDSA private key RSA public key RSA private key	User	DSA public key – GR DSA private key – GR ECDSA public key – GR ECDSA private key – GR RSA public key – GR RSA private key – GR	API return value
Verify ECDSA public key	Verify an ECDSA public key	ECDSA (Cert. <u>A2293</u>)	ECDSA public key	User	ECDSA public key – W	API return value
Generate digital signature	Generate a digital signature	RSA (Cert. <u>A2293</u>)	RSA private key	User	RSA private key – WE	API return value
Verify digital signature	Verify a digital signature	ECDSA (Cert. <u>A2293</u>) RSA (Cert. <u>A2293</u>)	ECDSA public key RSA public key	User	ECDSA public key – WE RSA public key – WE	API return value

Service	Description	Approved Security Function(s)	Keys and/or SSPs	Roles	Access Rights to Keys and/or SSPs	Indicator
Perform key wrap	Perform key wrap	KTS (Cert. <u>A2293</u>)	AES key AES CMAC key AES GMAC key AES GCM key AES GCM IV HMAC key	User	AES key – WE AES CMAC key – WE AES GMAC key – WE AES GCM key – WE AES GCM IV – WE HMAC key – WE	API return value
Perform key unwrap	Perform key unwrap	KTS (Cert. <u>A2293</u>)	AES key AES CMAC key AES GMAC key AES GCM key AES GCM IV HMAC key Triple-DES key	User	AES key – WE AES CMAC key – WE AES GMAC key – WE AES GCM key – WE AES GCM IV – WE HMAC key – WE Triple-DES key – WE	API return value
Compute shared secret	Compute DH/ECDH shared secret suitable for use as input to an internal TLS KDF	KAS-ECC-SSC (Cert. <u>A2293)</u> KAS-FFC-SSC (Cert. <u>A2293</u>)	DH public component DH private component ECDH public component ECDH private component TLS pre-master secret	User	DH public component – WE DH private component – WE ECDH public component – WE ECDH private component – WE TLS pre-master secret – GE	API return value
Derive SSH keys	Derive SSH session and integrity keys	KDF (SSH) (Cert. <u>A2293</u>)	SSH master secret AES key HMAC key	User	SSH master secret – WE AES key – GR HMAC key – GR	API return value
Derive TLS keys	Derive TLS session and integrity keys	KDF (TLS 1.0/1.1) (Cert. <u>A2293</u>) KDF (TLS 1.2) (Cert. <u>A2293</u>) KDF (TLS 1.3) (Cert. <u>A2294</u>)	TLS pre-master secret TLS master secret AES key AES GCM key AES GCM IV HMAC key	User	TLS pre-master secret – WE TLS master secret – GE AES key – GR AES GCM key – GR AES GCM IV – GR HMAC key – GR	API return value
Derive key via HKDF	Derive key from HKDF	HKDF (Cert. <u>A2293</u>)	AES key	User	AES key – GR	API return value
Derive key via PBKDF2	Derive key from PBKDF2	PBKDF (Cert. <u>A2293</u>)	Passphrase AES key Triple-DES key	User	Passphrase – WE AES key – GR Triple-DES key – GR	API return value

*Per FIPS 140-3 Implementation Guidance 2.4.C, the Show Status, Zeroize, and Show Versioning Information services do not require a service indicator.

Table 10 below lists the non-approved services available to module operators.

Table 10 – Non-Approved Services

Service	Description	Algorithm(s) Accessed	Role	Indicator
Perform data encryption (non-compliant)	Perform symmetric data encryption	ARIA, Blake2, Blowfish, Camellia, CAST, CAST5, ChaCha20, DES, IDEA, RC2, RC4, RC5, SEED, SM4, Triple- DES (non-compliant)	User	API return value
Perform data decryption (non-compliant)	Perform symmetric data decryption	ARIA, Blake2, Blowfish, Camellia, CAST, CAST5, ChaCha20, DES, IDEA, RC2, RC4, RC5, SEED, SM4	User	API return value
Perform MAC operations (non-compliant)	Perform message authentication operations	Poly1305, Triple-DES/CMAC (non-compliant for MAC generation)	User	API return value
Perform hash operation (non- compliant)	Perform hash operation	MD2, MD4, MD5, RIPEMD, RMD160, SM2, SM3, Whirlpool	User	API return value

ExtraHop Cryptographic Module 1.0

©2023 ExtraHop Networks, Inc.

Service	Description	Algorithm(s) Accessed	Role	Indicator
Perform digital signature functions (non-compliant)	Perform digital signature functions	DSA (non-compliant), ECDSA (non-compliant), EdDSA, RSA (non-compliant)	User	API return value
Perform key encapsulation (non-compliant)	Perform key encapsulation functions	RSA (non-compliant)	User	API return value
Perform key un-encapsulation (non-compliant)	Perform key un-encapsulation functions	RSA (non-compliant)	User	API return value
Perform key wrap (non- compliant)	Perform key wrap functions	Triple-DES/CMAC (non- compliant)	User	API return value
Perform authenticated encryption/decryption (non- compliant)	Perform authenticated encryption/decryption	AES-OCB	User	API return value
Perform random number generation (non-compliant)	Perform random number generation	ANSI X9.31 RNG (with 128-bit AES core)	User	API return value
Perform key pair generation (non-compliant)	Perform key pair generation	DSA (non-compliant), ECDSA (non-compliant), EdDSA, RSA (non-compliant)	User	API return value

5. Software/Firmware Security

All software components within the cryptographic boundary are verified using an Approved integrity technique implemented within the cryptographic module itself. The module implements independent HMAC SHA2-256 digest checks to test the integrity of each library file ; failure of the integrity check on either library file will cause the module to enter a critical error state.

The module's integrity check is performed automatically at module instantiation (i.e., when the module is loaded into memory for execution) without action from the module operator. The CO can initiate the pre-operational tests on demand by re-instantiating the module or issuing the FIPS selftest() API command.

The ExtraHop Cryptographic Module is not delivered to end-users as a standalone offering. Rather, it is a pre-built integrated component of ExtraHop's Reveal(x) 360 solution. ExtraHop does not provide end-users with any mechanisms to directly access the module, its source code, its APIs, or any information sent to/from the module. Thus, end-users have no ability to independently load the module onto target platforms. No configuration steps are required to be performed by end-users, and no end-user action is required to initialize the module for operation.

6. **Operational Environment**

The ExtraHop Cryptographic Module comprises a software cryptographic library that executes in a modifiable operational environment.

The cryptographic module has control over its own SSPs. The process and memory management functionality of the host device's OS prevents unauthorized access to plaintext private and secret keys, intermediate key generation values and other SSPs by external processes during module execution. The module only allows access to SSPs through its well-defined API. The operational environments provide the capability to separate individual application processes from each other by preventing uncontrolled access to CSPs and uncontrolled modifications of SSPs regardless of whether this data is in the process memory or stored on persistent storage within the operational environment. Processes that are spawned by the module are owned by the module and are not owned by external processes/operators.

Please refer to section 2.1 of this document for a list/description of the applicable operational environments.

7. Physical Security

The cryptographic module is software module and does not include physical security mechanisms. Therefore, per ISO/IEC 19790:2012(E) section 7.7.1, requirements for physical security are not applicable.

8. Non-Invasive Security

This section is not applicable. There are currently no approved non-invasive mitigation techniques referenced in *ISO/IEC 19790:2021* Annex F.

9. Sensitive Security Parameter Management

9.1 Keys and Other SSPs

The module supports the keys and other SSPs listed in Table 11. Note that all SSP import and export is electronic and is performed within the Tested OE's Physical Perimeter (TOEPP).

Key/SSP Name/Type	Strength	Security Function and Cert. Number	Generation	Import / Export	Establishment	Storage	Zeroization	Use & Related Keys
Keys								
AES key (CSP)	Between 128 and 256 bits	AES (CBC, CCM, CFB, CTR, ECB, OFB, KW, KWP modes) (Cert. <u>A2293</u>) KTS (Cert. <u>A2293</u>)	-	Imported in plaintext via API parameter Never exported	Established via TLS or SSH KDF	Not persistently stored by the module	Unload module; Remove power	Symmetric encryption, decryption
AES GCM key (CSP)	Between 128 and 256 bits	AES (GCM mode) (Cert. <u>A2293</u>) KTS (Cert. <u>A2293</u>)	-	Imported in plaintext via API parameter Never exported	Established via TLS or SSH KDF	Not persistently stored by the module	Unload module; Remove power	Authenticated symmetric encryption, decryption
XTS-AES key (CSP)	128 or 256 bits	AES (XTS mode) (Cert. <u>A2293</u>)	-	Imported in plaintext via API parameter Never exported	-	Not persistently stored by the module	Unload module; Remove power	Symmetric encryption, decryption
AES CMAC key (CSP)	Between 128 and 256 bits	AES (CMAC mode) (Cert. <u>A2293</u>) KTS (Cert. <u>A2293</u>)	-	Imported in plaintext via API parameter Never exported	-	Not persistently stored by the module	Unload module; Remove power	MAC generation, verification
AES GMAC key (CSP)	Between 128 and 256 bits	AES (GMAC mode) (Cert. <u>A2293</u>) KTS (Cert. <u>A2293</u>)	-	Imported in plaintext via API parameter Never exported	-	Not persistently stored by the module	Unload module; Remove power	MAC generation, verification
Triple-DES key (CSP)	-	Triple-DES (CBC, CFB1, CFB8, CFB64, ECB, OFB modes) (Cert. <u>A2293</u>) KTS (Cert. <u>A2293</u>)	-	Imported in plaintext via API parameter Never exported	-	Not persistently stored by the module	Unload module; Remove power	Symmetric decryption; key unwrapping
Triple-DES CMAC key (CSP)	-	Triple-DES (CMAC mode) (Cert. <u>A2293</u>)	-	Imported in plaintext via API parameter Never exported	-	Not persistently stored by the module	Unload module; Remove power	MAC verification
HMAC key (CSP)	112 bits (minimum)	HMAC (Cert. <u>A2293</u>) KTS (Cert. <u>A2293</u>)	-	Imported in plaintext via API parameter Never exported	Established via TLS or SSH KDF	Not persistently stored by the module	Unload module; Remove power	Keyed hash

Table 11 – SSPs

ExtraHop Cryptographic Module 1.0

©2023 ExtraHop Networks, Inc.

Key/SSP Name/Type	Strength	Security Function and Cert. Number	Generation	Import / Export	Establishment	Storage	Zeroization	Use & Related Keys
DSA private key (CSP)	112 or 128 bits	DSA (Cert. <u>A2293</u>)	Generated via Approved DRBG	Imported in plaintext via API parameter	-	Not persistently stored by the	Unload module; Remove power	Digital signature generation
				Exported in plaintext via API parameter		module		
DSA public key (PSP)	112 or 128 bits	DSA (Cert. <u>A2293</u>)	Generated via approved DRBG	Imported in plaintext via API parameter	-	Not persistently stored by the	Unload module; Remove power	Digital signature verification
				Exported in plaintext via API parameter		module		
ECDSA private key (CSP)	Between 112 and 256 bits	ECDSA (Cert. <u>A2293</u>)	Generated via approved DRBG	Imported in plaintext via API parameter	-	Not persistently stored by the module	Unload module; Remove power	Digital signature generation
				Exported in plaintext via API parameter				
ECDSA public key (PSP)	Between 112 and 256 bits	ECDSA (Cert. <u>A2293</u>)	Generated via approved DRBG	Imported in plaintext via API parameter	-	Not persistently stored by the module	Unload module; Remove power	Digital signature verification
(101)				Exported in plaintext via API parameter				
RSA private key (CSP)	Between 112 and 150 bits	RSA (Cert. <u>A2293</u>)	Generated via approved DRBG	Imported in plaintext via API parameter	-	Not persistently stored by the module	Unload module; Remove power	Digital signature generation
		KTS (Cert. <u>A2293</u>)		Exported in plaintext via API parameter				
RSA public key (PSP)	Between 80 and 150 bits	RSA (Cert. <u>A2293</u>)	Generated via approved DRBG	Imported in plaintext via API parameter	-	Not persistently stored by the module	Unload module; Remove power	Digital signature verification
		KTS (Cert. <u>A2293</u>)		Exported in plaintext via API parameter				
DH private component (CSP)	112 bits	KAS-FFC-SSC (Cert. <u>A2293</u>)	Generated via approved DRBG	Imported in plaintext via API parameter	-	Not persistently stored by the module	Unload module; Remove power	DH shared secret computation
				Exported in plaintext via API parameter				
DH public component (PSP)	112 bits	KAS-FFC-SSC (Cert. <u>A2293</u>)	Generated via approved DRBG	Imported in plaintext via API parameter	-	Not persistently stored by the module	Unload module; Remove power	DH shared secret computation
				Exported in plaintext via API parameter				
ECDH private component (CSP)	Between 112 and 256 bits	KAS-ECC-SSC (Cert. <u>A2293</u>)	Generated via approved DRBG	Imported in plaintext via API parameter	-	Not persistently stored by the module	Unload module; Remove power	ECDH shared secret computation
				Exported in plaintext via API parameter				
ECDH public component (PSP)	Between 112 and 256 bits	KAS-ECC-SSC (Cert. <u>A2293</u>)	Generated via approved DRBG	Imported in plaintext via API parameter	-	Not persistently stored by the module	Unload module; Remove power	ECDH shared secret computation
				Exported in plaintext via API parameter				
Other SSPs								
Passphrase (PSP)	-	PBKDF (Cert. <u>A2293</u>)	-	Imported in plaintext via API parameter	-	Not persistently stored by the module	Unload module; Remove power	Input to PBKDF for key derivation
				Never exported				
AES GCM IV (CSP)	-	AES (GCM mode) (Cert. <u>A2293</u>)	Generated in compliance with the provisions of a peer-to-peer industry standard protocol	-	-	Not persistently stored by the module	Unload module; Remove power	Initialization vector for AES GCM

ExtraHop Cryptographic Module 1.0 ©2023 ExtraHop Networks, Inc. This document may be freely reproduced and distributed whole and intact including this copyright notice. **Page 28 of 39**

Key/SSP Name/Type	Strength	Security Function and Cert. Number	Generation	Import / Export	Establishment	Storage	Zeroization	Use & Related Keys
SSH shared secret (CSP)	-	KDF (SSH) (Cert. <u>A2293</u>)	-	Imported in plaintext via API parameter Exported in plaintext via API parameter	Established via ECC/FFC shared secret computation	Not persistently stored by the module	Unload module; Remove power	Derivation of the AES key and HMAC key used for securing SSH connections
TLS pre-master secret (CSP)	-	KDF (TLS 1.0/1.1) (Cert. <u>A2293</u>) KDF (TLS 1.2) (Cert. <u>A2293</u>)	-	Imported in plaintext via API parameter Exported in plaintext via API parameter	Established via ECC/FFC shared secret computation	Not persistently stored by the module	Unload module; Remove power	Derivation of the TLS master secret
TLS master secret (CSP)	-	KDF (TLS 1.0/1.1) (Cert. <u>A2293</u>) KDF (TLS 1.2) (Cert. <u>A2293</u>)	-	-	Established via TLS KDF (using imported TLS pre-master secret)	Not persistently stored by the module	Unload module; Remove power	Derivation of the AES/AES- GCM key and HMAC key used for securing TLS connections
DRBG entropy input (CSP)	-	DRBG (Cert. <u>A2293</u>)	-	Imported in plaintext via API parameter ⁴⁹ ; Never exported	-	Not persistently stored by the module	Unload module; Remove power	Entropy material for DRBG
DRBG seed (CSP)	-	DRBG (Cert. <u>A2293</u>)	Generated using nonce along with DRBG entropy input	-	-	Not persistently stored by the module	Unload module; Remove power	Seeding material for DRBG
DRBG 'V' value (CSP)	-	DRBG (Cert. <u>A2293</u>)	Generated	-	-	Not persistently stored by the module	Unload module; Remove power	State values for DRBG
DRBG 'Key' value (CSP)	-	DRBG (Cert. <u>A2293</u>)	Generated	-	-	Not persistently stored by the module	Unload module; Remove power	State values for DRBG

9.2 DRBGs

The module implements the following Approved DRBG:

• Counter-based DRBG

This DRBG is used to generate random values at the request of the calling application. Outputs from this DRBG are also used as seeds in the generation of asymmetric key pairs.

The module implements the following non-Approved DRBGs (which are only available in the non-Approved mode of operation):

- Hash-based DRBG (non-compliant)
- HMAC-based DRBG (non-compliant)
- ANSI X9.31 RNG (non-Approved)

⁴⁹ The module relies on entropy input received from the calling application, which is outside of the logical cryptographic boundary. As such, there is no assurance of the minimum strength of generated keys.

9.3 SSP Storage Techniques

There is no mechanism within the module's cryptographic boundary for the persistent storage of SSPs. The module stores DRBG state values for the lifetime of the DRBG instance. The module uses SSPs passed in on the stack by the calling application and does not store these SSPs beyond the lifetime of the API call.

9.4 SSP Zeroization Methods

Maintenance, including protection and zeroization, of any keys and CSPs that exist outside the module's cryptographic boundary are the responsibility of the end-user. For the zeroization of keys in volatile memory, module operators can unload the module from memory or reboot/power-cycle the host device.

9.5 **RBG Entropy Sources**

Table 12 below specifies the module's entropy sources.

Entropy Source(s)	Minimum Number of Bits of Entropy	Details
Calling application	256	256 bits of seed material are provided to the module's DRBG by the calling application. The calling application and its entropy sources are outside the module's cryptographic boundary. The calling application shall use entropy sources that meet the security strength required for the CTR_DRBG as shown in <i>NIST SP</i> <i>800-90Arev1</i> , Table 3. This entropy shall be supplied by means of a callback function. The callback function must return an error if the minimum entropy strength cannot be met.

Table 12 – Non-Deterministic Random Number Generation Specification

10. Self-Tests

Both pre-operational and conditional self-tests are performed by the module. Pre-operational tests are performed between the time the cryptographic module is instantiated and before the module transitions to the operational state. Conditional self-tests are performed by the module during module operation when certain conditions exist. The following sections list the self-tests performed by the module, their expected error status, and the error resolutions.

Pre-Operational Self-Tests 10.1

The module performs the following pre-operational self-test(s):

- Software integrity test for libcrypto (using an HMAC SHA2-256 digest)
- Software integrity test for libssl (using an HMAC SHA2-256 digest) •

10.2 **Conditional Self-Tests**

The module performs the following conditional self-tests:

- Conditional cryptographic algorithm self-tests (CASTs)
 - AES GCM encrypt KAT⁵⁰ (128-bit)
 - AES GCM decrypt KAT (128-bit)
 - XTS-AES encrypt KAT (128-bit)
 - XTS-AES decrypt KAT (256-bit)
 - Triple-DES ECB decrypt KAT (3-Key)
 - Triple-DES CMAC verify KAT (3-key)
 - CRNGT⁵¹ for the entropy input
 - CTR DRBG KAT (AES, 256-bit, with derivation function)
 - CTR DRBG generate/instantiate/reseed KAT (256-bit AES) 0
 - DSA verify KAT (P-224 and K-233 curve, SHA2-256)
 - ECDSA verify KAT (P-224 and K-233 curve, SHA2-256)
 - HKDF KAT
 - HMAC KAT (SHA2-256)
 - RSA sign KAT (2048-bit; SHA2-256; PKCS#1.5 scheme)
 - RSA verify KAT (2048-bit; SHA2-256; PKCS#1.5 scheme)
 - SHA KATs (SHA-1, SHA2-512, SHA3-256) 0
 - FFC DH Shared Secret "Z" Computation KAT (2048-bit)
 - ECC CDH Shared Secret "Z" Computation KAT (P-224 curve) 0
 - PBKDF2 KAT
 - SSH KDF KAT 0
 - TLS KDF KAT (1.0/1.1, 1.2) \cap

⁵⁰ KAT – Known Answer Test

⁵¹ CRNGT – Continuous Random Number Generator Test

To ensure all CASTs are performed prior to the first operational use of the associated algorithm, all CASTs are performed during the module's initial power-up sequence. The SHA and HMAC KATs are performed prior to the pre-operational software integrity test; all other CASTs are executed after the successful completion of the software integrity test.

- Conditional pair-wise consistency tests (PCTs)
 - DSA sign/verify PCT⁵²
 - ECDSA sign/verify PCT
 - RSA sign/verify PCT (SHA-256)
 - DH key generation PCT
 - o ECDH key generation PCT

10.3 Self-Test Failure Handling

The module reaches the critical error state when any self-test fails. Upon test failure, the module will set an internal flag and enter a critical error state. In this state, the module will no longer perform cryptographic services or output data over the data output interfaces. For any subsequent request for cryptographic services, the module will return a failure indicator.

To recover, the module must be re-instantiated by the calling application. If the pre-operational self-tests complete successfully, then the module can resume normal operations. If the module continues to experience self-test failures after reinitializing, then the module will not be able to resume normal operations, and the CO should contact ExtraHop Networks, Inc. for assistance.

⁵² PCT – Pairwise Consistency Test

11. Life-Cycle Assurance

The sections below describe how to ensure the module is operating in its validated configuration, including the following:

- Procedures for secure installation, initialization, startup, and operation of the module
- Maintenance requirements
- Administrator and non-Administrator guidance

Operating the module without following the guidance herein (including the use of undocumented services) will result in non-compliant behavior and is outside the scope of this Security Policy.

11.1 Secure Installation

As the module is an integrated component of the ExtraHop's Reveal(s) 360 software solution, module operators have no ability to independently load the module onto the target platform. The module and its calling application are to be installed on a platform specified in section 2.1 or one where portability is maintained. ExtraHop does not provide any mechanisms to directly access the module, its source code, its APIs, or any information sent between it and the Reveal(x) 360 solution.

11.2 Initialization

This module is designed to support ExtraHop applications, and these applications are the sole consumers of the cryptographic services provided by the module. No end-user action is required to initialize the module for operation; the calling application performs any actions required to initialize the module.

The pre-operational integrity test and cryptographic algorithm self-tests are performed automatically via a default entry point (DEP) when the module is loaded for execution, without any specific action from the calling application or the end-user. End-users have no means to short-circuit or bypass these actions. Failure of any of the initialization actions will result in a failure of the module to load for execution.

11.3 Setup

No setup steps are required to be performed by end-users.

11.4 Administrator Guidance

There are no specific management activities required of the CO role to ensure that the module runs securely. However, if any irregular activity is noticed or the module is consistently reporting errors, then ExtraHop Customer Support should be contacted.

The following list provides additional guidance for module administrators:

- The fips_post_status() API can be used to determine the module's operational status. A non-zero return value indicates that the module has passed all pre-operational self-tests and is currently in its Approved mode.
- The OpenSSL_version() API can be used to obtain the module's versioning information. The API call will return "ExtraHop Cryptographic Module v1.0", which correlates to the following information on the module's FIPS 140-3 validation certificate:
 - Module Name: ExtraHop Cryptographic Module
 - Software Versions: **1.0**
- The CO can initiate the pre-operational self-tests and CASTs on demand for periodic testing of the module by re-instantiating the module or issuing the FIPS_selftest() API command.

11.5 Non-Administrator Guidance

The following list provides additional policies for non-Administrators:

- The module uses PBKDF2 option 1a from section 5.4 of *NIST SP 800-132*.
 - The iteration count shall be selected as large as possible, as long as the time required to generate the resultant key is acceptable for module operators. The minimum iteration count shall be 1000.
 - The length of the passphrase used in the PBKDF shall be of at least 20 characters, and shall consist of lower-case, upper-case, and numeric characters. The upper bound for the probability of guessing the value is estimated to be $1/62^{20} = 10^{-36}$, which is less than 2^{-112} .
 - Passphrases (used as an input for the PBKDF) shall not be used as cryptographic keys.
 - Keys derived from passphrases may only be used in storage applications.
- The length of a single data unit encrypted or decrypted with the AES-XTS shall not exceed 2²⁰ AES blocks; that is, 16 MB of data per AES-XTS instance. An XTS instance is defined in section 4 of *NIST SP 800-38E*.

The AES-XTS mode shall only be used for the cryptographic protection of data on storage devices. The AES-XTS shall not be used for other purposes, such as the encryption of data in transit. The module implements the check to ensure that the two AES keys used in the XTS-AES algorithm are not identical.

- AES GCM encryption is used in the context of the TLS protocol versions 1.2 and 1.3. To meet the AES GCM (key/IV) pair uniqueness requirements from *NIST SP 800-38D*, the module generates the IV as follows:
 - For TLS v1.2, the module supports acceptable AES GCM cipher suites from section 3.3.1 of *NIST SP 800-52rev2*. Per scenario 1 in *FIPS 140-3 IG* C.H, the mechanism for IV generation is compliant with *RFC 5288*. The counter portion of the IV is strictly increasing. When the IV exhausts the maximum number of possible values for a given session key, a failure in encryption will occur and a handshake to establish a new encryption key will be required. It is the responsibility of the

module operator (i.e., the first party, client, or server) to trigger this handshake in accordance with *RFC 5246* when this condition is encountered.

The module also supports internal IV generation using the module's Approved DRBG. The IV is at least 96 bits in length per section 8.2.2 of *NIST SP 800-38D*. Per *NIST SP 800-38D* and scenario 2 of *FIPS 140-3 IG* C.H, the DRBG generates outputs such that the (key/IV) pair collision probability is less than 2⁻³².

In the event that power to the module is lost and subsequently restored, the calling application must ensure that any AES-GCM keys used for encryption or decryption are re-distributed.

- The cryptographic module's services are designed to be provided to a calling application. Excluding the use of the NIST-defined elliptic curves as trusted third-party domain parameters, all other assurances from *FIPS PUB 186-4* (including those required of the intended signatory and the signature verifier) are outside the scope of the module and are the responsibility of the calling application.
- The module performs assurances for its key agreement schemes as specified in the following sections of *NIST SP 800-56Arev3:*
 - Section 5.5.2 (for assurances of domain parameter validity)
 - Section 5.6.2.1 (for assurances required by the key pair owner)

Note that several of the assurances required by the key pair owner are provided by the fact that the module itself, when acting as the key pair owner, generates the key pairs.

The module includes the capability to provide the required recipient assurance of public key validity specified in section 5.6.2.2 of *NIST SP 800-56Arev3*. However, since public keys from other modules are not received directly by this module (those keys are received by the calling application), the module has no knowledge of when a public key is received. Validation of another module's public key is the responsibility of the calling application.

- The calling application is responsible for ensuring that CSPs are not shared between approved and nonapproved services and modes of operation.
- The calling application is responsible for using entropy sources that meet the minimum security strength of 112 bits required for the CTR_DRBG as shown in *NIST SP 800-90Arev1*, Table 3.

12. Mitigation of Other Attacks

This section is not applicable. The module does not claim to mitigate any attacks beyond the FIPS 140-3 Level 1 requirements for this validation.

Appendix A. Acronyms and Abbreviations

Table 13 provides definitions for the acronyms and abbreviations used in this document.

Table 13 – Acronyms and Abbreviation	ns

Term	Definition
AES	Advanced Encryption Standard
ANSI	American National Standards Institute
ΑΡΙ	Application Programming Interface
CAST	Cryptographic Algorithm Self-Test
СВС	Cipher Block Chaining
CCCS	Canadian Centre for Cyber Security
ССМ	Counter with Cipher Block Chaining - Message Authentication Code
CFB	Cipher Feedback
СКБ	Cryptographic Key Generation
CMAC	Cipher-Based Message Authentication Code
СМVР	Cryptographic Module Validation Program
со	Cryptographic Officer
CPU	Central Processing Unit
CSP	Critical Security Parameter
CTR	Counter
CVL	Component Validation List
DEP	Default Entry Point
DES	Data Encryption Standard
DH	Diffie-Hellman
DRBG	Deterministic Random Bit Generator
DSA	Digital Signature Algorithm
ECB	Electronic Code Book
ECC	Elliptic Curve Cryptography
ECC CDH	Elliptic Curve Cryptography Cofactor Diffie-Hellman
ECDH	Elliptic Curve Diffie-Hellman
ECDSA	Elliptic Curve Digital Signature Algorithm
FFC	Finite Field Cryptography
FIPS	Federal Information Processing Standard
GCM	Galois/Counter Mode
GMAC	Galois Message Authentication Code

ExtraHop Cryptographic Module 1.0

©2023 ExtraHop Networks, Inc.

Term	Definition
GPC	General-Purpose Computer
НМАС	(keyed-) Hash Message Authentication Code
KAS	Key Agreement Scheme
КАТ	Known Answer Test
KDF	Key Derivation Function
ктѕ	Key Transport Scheme
кw	Key Wrap
кwp	Key Wrap with Padding
MD	Message Digest
NIST	National Institute of Standards and Technology
ОСВ	Offset Codebook
OE	Operational Environment
OFB	Output Feedback
OS	Operating System
PBKDF	Password-Based Key Derivation Function
РСТ	Pairwise Consistency Test
РКСЅ	Public Key Cryptography Standard
PSS	Probabilistic Signature Scheme
PUB	Publication
RC	Rivest Cipher
RNG	Random Number Generator
RSA	Rivest Shamir Adleman
SHA	Secure Hash Algorithm
SHAKE	Secure Hash Algorithm KECCAK
SHS	Secure Hash Standard
SP	Special Publication
SSC	Shared Secret Computation
SSP	Sensitive Security Parameter
TDES	Triple Data Encryption Standard
TLS	Transport Layer Security
ΤΟΕΡΡ	Tested OE's Physical Perimeter
XEX	XOR Encrypt XOR
хтѕ	XEX-Based Tweaked-Codebook Mode with Ciphertext Stealing

Prepared by: Corsec Security, Inc.



12600 Fair Lakes Circle, Suite 210 Fairfax, VA 22033 United States of America

> Phone: +1 703 267 6050 Email: <u>info@corsec.com</u> <u>http://www.corsec.com</u>