Apple Inc.

Apple iPad and iPhone Mobile Devices with iOS 12

Security Target

PP_MD_V3.1 with EP_MDM_AGENT_V3.0, PP_WLAN_CLI_EP_V1.0, MOD_VPN_CLI_V2.1.

> Version 1.6 2019-03-12 VID: 10937

Prepared for: Apple Inc. One Apple Park Way MS 927-1CPS Cupertino, CA 95014 www.apple.com Prepared by: atsec information security Corp. 9130 Jollyville Road, Suite 260 Austin, TX 78759 www.atsec.com

Table of Contents

Re	visior	n History	9
1	Secu	rity Target Introduction	11
	1.1	Security Target Reference	
	1.2	TOE Reference	
	1.3	TOE Overview	11
	1.4	TOE Description	
		1.4.1 General information	
		1.4.2 Obtaining the mobile devices	12
		1.4.3 Obtaining software updates	
		1.4.4 Supervising and configuring the mobile devices	13
		1.4.5 Mobile devices covered by this evaluation	13
	1.5	TOE Architecture	28
		1.5.1 Physical Boundaries	29
		1.5.2 Security Functions provided by the TOE	29
		1.5.3 TOE Documentation	34
		1.5.4 Other References	35
2	Conf	ormance Claims	36
-	2.1	CC Conformance	
	2.2	Protection Profile (PP) Conformance	
	<i>L.L</i>	2.2.1 Technical Decisions	
	2.3	Conformance Rationale	
2			
3	Secu 3.1	Irity Problem Definition	
	3.1 3.2		
	3.2 3.3	Assumptions Organizational Security Policies	
4		irity Objectives	
	4.1	Security Objectives for the TOE	
	4.2	Security Objectives for the TOE Environment	44
5	Exte	nded Components Definition	46
6	Secu	rity Functional Requirements	47
	6.1	Security Audit (FAU)	48
		nt Alerts (FAU_ALT)	48
	-	FAU_ALT_EXT.2 Extended: Agent Alerts	48
	Audia	t Data Generation (FAU_GEN)	48
		FAU_GEN.1(1) Audit Data Generation	48
		FAU_GEN.1(2) Audit Data Generation	
	Secu	rity Audit Event Selection (FAU_SEL)	52
		FAU_SEL.1(2) Security Audit Event Selection	52
	Secu	rity Audit Event Storage (FAU_STG)	52
		FAU_STG.1 Audit Storage Protection	52
		FAU_STG.4 Prevention of Audit Data Loss	52
	6.2	Cryptographic Support (FCS)	
	Cryp	tographic Key Management (FCS_CKM)	
		FCS_CKM.1(1) Cryptographic Key Generation	53

FCS_CKM.1/WLAN Cryptographic Key Generation (Symmetric Keys for WPA2	
Connections)	
FCS_CKM.1/VPN VPN Cryptographic Key Generation (IKE)	. 53
FCS_CKM.2(1) Cryptographic Key Establishment	. 53
FCS_CKM.2(2) Cryptographic Key Establishment (While device is locked)	. 54
FCS_CKM.2/WLAN WLAN Cryptographic Key Distribution (GTK)	. 54
FCS_CKM_EXT.1 Extended: Cryptographic Key Support (REK)	. 54
FCS_CKM_EXT.2 Extended: Cryptographic Key Random Generation	. 54
FCS_CKM_EXT.3 Extended: Cryptographic Key Generation	. 54
FCS_CKM_EXT.4 Extended: Key Destruction	. 55
FCS_CKM_EXT.5 Extended: TSF Wipe	. 55
FCS_CKM_EXT.6 Extended: Salt Generation	. 55
FCS_CKM_EXT.7 Extended: Cryptographic Key Support (REK)	. 56
Cryptographic Operations (FCS_COP)	
FCS_COP.1(1) Confidentiality Algorithms	. 57
FCS_COP.1(2) Hashing Algorithms	
FCS_COP.1(3) Signature Algorithms	
FCS_COP.1(4) Keyed Hash Algorithms	
FCS_COP.1(5) Password-Based Key Derivation Functions	
HTTPS Protocol (FCS_HTTPS)	
FCS_HTTPS_EXT.1 Extended: HTTPS Protocol	
IPsec Protocol (FCS_IPSEC)	
FCS_IPSEC_EXT.1 Extended: IPsec	
Initialization Vector Generation (FCS_IV)	. 59
FCS_IV_EXT.1 Extended: Initialization Vector Generation	
Random Bit Generation (FCS_RBG)	. 60
FCS_RBG_EXT.1(Kernel and User space) Extended: Cryptographic Operation	
(Random Bit Generation)	. 60
FCS_RBG_EXT.1(SEP) Extended: Cryptographic Operation (Random Bit	
Generation)	
Cryptographic Algorithm Services (FCS_SRV)	
FCS_SRV_EXT.1 Extended: Cryptographic Algorithm Services	. 60
Cryptographic Key Storage (FCS_STG)	. 61
FCS_STG_EXT.1 Extended: Secure Key Storage	
FCS_STG_EXT.2 Extended: Encrypted Cryptographic Key Storage	
FCS_STG_EXT.3 Extended: Integrity of Encrypted Key Storage	. 61
FCS_STG_EXT.4 Extended: Cryptographic Key Storage	
TLS Client Protocol (FCS_TLSC)	
FCS_TLSC_EXT.1 Extended: TLS Protocol	
FCS_TLSC_EXT.1/WLAN Extended: Extensible Authentication Protocol-Transpo	ort
Layer Security (EAP-TLS)	
FCS_TLSC_EXT.2 Extended: TLS Protocol	
6.3 User Data Protection (FDP)	
Access Control (FDP_ACF)	
FDP_ACF_EXT.1 Extended: Security Access Control	
Data-At-Rest Protection (FDP_DAR)	
FDP_DAR_EXT.1 Extended: Protected Data Encryption	
FDP_DAR_EXT.2 Extended: Sensitive Data Encryption	
Subset Information Flow Control - VPN (FDP_IFC)	
FDP_IFC_EXT.1 Extended: Subset Information Flow Control	
Storage of Critical Biometric Parameters (FDP_PBA)	. 65

FDP_PBA_EXT.1 Extended: Storage of Critical Biometric Parameters	. 65
Residual Information Protection (FDP_RIP)	. 65
FDP_RIP.2 Full Residual Information Protection	. 65
Certificate Data Storage (FDP_STG)	. 65
FDP_STG_EXT.1 Extended: User Data Storage	. 65
Inter-TSF User Data Protected Channel (FDP_UPC)	
FDP_UPC_EXT.1 Extended: Inter-TSF User Data Transfer Protection	
6.4 Identification and Authentication (FIA)	
Authentication Failures (FIA_AFL)	
FIA_AFL_EXT.1 Extended: Authentication Failure Handling	
Bluetooth Authorization and Authentication (FIA_BLT)	
FIA_BLT_EXT.1 Extended: Bluetooth User Authorization	
FIA_BLT_EXT.2 Extended: Bluetooth Mutual Authentication	
FIA_BLT_EXT.3 Extended: Rejection of Duplicate Bluetooth Connections	
FIA_BLT_EXT.4 Extended: Secure Simple Pairing	
Biometric Authentication (FIA_BMG)	
FIA_BMG_EXT.1 Extended: Accuracy of Biometric Authentication	
FIA_BMG_EXT.2 Extended: Biometric Enrollment	
FIA_BMG_EXT.3 Extended: Biometric Verification	
FIA_BMG_EXT.5 Extended: Handling Unusual Biometric Templates	
Enrollment of Mobile Device into Management (FIA_ENR)	
FIA_ENR_EXT.2 Extended: Enrollment of Mobile Device into Management	
Port Access Entity Authentication (FIA_PAE)	
FIA_PAE_EXT.1 Extended: PAE Authentication	
Password Management (FIA_PMG)	
FIA_PMG_EXT.1 Extended: Password Management	
Authentication Throttling (FIA_TRT)	
FIA_TRT_EXT.1 Extended: Authentication Throttling	
User Authentication (FIA_UAU)	
FIA_UAU.5 Multiple Authentication Mechanisms	
FIA_UAU.6 Re-Authentication	
FIA_UAU.7 Protected authentication feedback	
FIA_UAU_EXT.1 Extended: Authentication for Cryptographic Operation	
FIA_UAU_EXT.2 Extended: Timing of Authentication	
X509 Certificates (FIA_X509_EXT)	
FIA X509 EXT.1 Extended: Validation of Certificates	. 70
X509 Certificate Authentication (FIA_X509_EXT) FIA_X509_EXT.2 Extended: X509 Certificate Authentication	
FIA_X509_EXT.2/WLAN Extended: X509 Certificate Authentication (EAP-TLS)	
Request Validation of Certificates (FIA_X509_EXT)	
FIA_X509_EXT.3 Extended: Request Validation of Certificates	
6.5 Security Management (FMT) Management of Functions in TSF (FMT_MOF)	70
Manadement of EUnctions in TSE (EMU MUE)	. 72
	. 72
FMT_MOF_EXT.1 Extended: Management of Security Functions Behavior	. 72 . 72
FMT_MOF_EXT.1 Extended: Management of Security Functions Behavior	. 72 . 72 . 72
FMT_MOF_EXT.1 Extended: Management of Security Functions Behavior <i>Trusted Policy Update (FMT_POL)</i> FMT_POL_EXT.2 Trusted Policy Update	. 72 . 72 . 72 . 72 . 72
FMT_MOF_EXT.1 Extended: Management of Security Functions Behavior <i>Trusted Policy Update (FMT_POL)</i> FMT_POL_EXT.2 Trusted Policy Update <i>Specification of Management Functions (FMT_SMF)</i>	. 72 . 72 . 72 . 72 . 72 . 72
FMT_MOF_EXT.1 Extended: Management of Security Functions Behavior <i>Trusted Policy Update (FMT_POL)</i> FMT_POL_EXT.2 Trusted Policy Update <i>Specification of Management Functions (FMT_SMF)</i> FMT_SMF_EXT.1 Extended: Specification of Management Functions	. 72 . 72 . 72 . 72 . 72 . 72 . 72
FMT_MOF_EXT.1 Extended: Management of Security Functions Behavior <i>Trusted Policy Update (FMT_POL)</i> FMT_POL_EXT.2 Trusted Policy Update <i>Specification of Management Functions (FMT_SMF)</i>	. 72 . 72 . 72 . 72 . 72 . 72 . 72 . 75

. 76
. 76
. 76
. 76
. 77
. 77
. 77
. 77
. 77
. 77
. 77
. 77
. 77
. 77
. 78
. 78
. 78
. 78
. 78
. 78
. 78
. 78
. 78
. 78
. 79
. 79
. 79
. 79
. 79
. 79
. 79
. 80
. 80
. 81
. 81
. 81
. 81
. 81
. 81
. 81
. 82
. 82 . 82
. 82 . 82
. 82 . 82
. 83
. 83

7

		7.1.2	Extended Components Definition (ASE_ECD.1)	85
		7.1.3	ST Introduction (ASE_INT.1)	
		7.1.4	Security Objectives for the Operational Environment (ASE_OBJ.1)	
		7.1.5	Stated Security Requirements (ASE_REQ.1)	
		7.1.6	Security Problem Definition (ASE_SPD.1)	
		7.1.7	TOE Summary Specification (ASE_TSS.1)	
	7.2		ppment (ADV)	88
		7.2.1	Basic Functional Specification (ADV_FSP.1)	
	7.3		nce documents (AGD)	
		7.3.1	Operational User Guidance (AGD_OPE.1)	
		7.3.2	Preparative Procedures (AGD_PRE.1)	
	7.4		cle support (ALC)	
			Labelling of the TOE (ALC_CMC.1)	
			TOE CM Coverage (ALC_CMS.1)	
		7.4.3	Timely Security Updates (ALC_TSU_EXT.1)	90
	7.5	Tests ((ATE)	
		7.5.1	Independent Testing - Conformance (ATE_IND.1)	
	7.6	Vulner	ability assessment (AVA)	
		7.6.1	Vulnerability Survey (AVA_VAN.1)	
8	TOE	Summ	ary Specification (TSS)	92
	8.1		ng to the Security Functional Requirements	
	8.2		are Protection Functions	
		8.2.1	The Secure Enclave	
		8.2.2	Memory Protection	
	8.3	Crvpto	graphic Support	
		8.3.1	Overview of Key Management	
		8.3.2	Storage of Persistent Secrets and Private Keys by the Agent	
		8.3.3	Randomness extraction step	
		8.3.4	Explanation of usage for cryptographic functions	
	8.4		Data Protection (FDP)	
		8.4.1	Protection of Files	
		8.4.2	Application Access to Files	
		8.4.3	Declaring the Required Device Capabilities of an Application	
		8.4.4	App Groups	
		8.4.5	Restricting Applications Access to Services	
		8.4.6	Keychain Data Protection	
		8.4.7	VPN	
		8.4.8	Keyed Hash	
	8.5		cation and Authentication (FIA)	
	0.0	8.5.1	Biometric Authentication	
		8.5.2	Certificates	
		8.5.3	MDM Server Reference ID	
	8.6		ication of Management Functions (FMT)	
	0.0	8.6.1	Enrollment	
		8.6.2	Configuration Profiles	
		8.6.3	Biometric Authentication Factors (BAFs)	
		8.6.4	Unenrollment	
		8.6.5	Radios	
		8.6.6	Audio and Visual collection devices	
		8.6.7	VPN Certificate Credentials	
		5.0.7		

8.7	Protect	tion of the TSF (FPT)	150
	8.7.1	Secure Boot	150
	8.7.2	Joint Test Action Group (JTAG) Disablement	150
	8.7.3	Secure Software Update	151
	8.7.4	Security Updates	151
	8.7.5	Domain Isolation	152
	8.7.6	Device Locking	152
	8.7.7	Time	
	8.7.8	Inventory of TSF Binaries and Libraries	
	8.7.9	Self-Tests	
8.8	TOE A	ccess (FTA)	
	8.8.1	Session Locking	
	8.8.2	Restricting Access to Wireless Networks	
	8.8.3	Lock Screen / Access Banner Display	
8.9	Trustee	d Path/Channels (FTP)	
	8.9.1	EAP-TLS and TLS	159
	8.9.2	Bluetooth	
	8.9.3	Wireless LAN	
	8.9.4	VPN	
8.10		ty Audit (FAU)	
		Audit Records	
		MDM Agent Alerts	
8.11	Invento	ory of TSF binaries and libraries	168
Abbrevia	ations a	and Acronyms	169

Table of Figures

Figure 1: Layers of iOS	28
Figure 2: Block Diagram of the Apple CoreCrypto Cryptographic Module for ARM	30
Figure 3: Block Diagram of the Apple CoreCrypto Kernel Module for ARM	31
Figure 4: Block Diagram of the Apple Secure Key Store Cryptographic Module	32
Figure 5: Key Hierarchy in iOS	. 128

Table of Tables

. 27
. 50
. 51
. 75
121
126
127
137
141
146
154

Table 12: Apple CoreCrypto Kernel Cryptographic Module for ARM Cryptographic Algorithm T	
Table 13: Apple Secure Key Store v9.0 Cryptographic Algorithm Tests	
Table 14: Protocols used for trusted channels	. 158
Table 15: WiFi Alliance certificates	163
Table 16: MDM Agent Status Commands	. 166

Revision History

Version	Date	Change
1.0	2018-08-23	Initial version
1.6	2019-03-12	Final version

© Copyright Apple Inc. 2019. All Rights Reserved.

The following terms are trademarks of Apple Inc. in the United States, other countries, or both:

- AirPrint®
- App Store®
- Apple®
- Apple Pay®
- Apple Store®
- Cocoa®
- Cocoa Touch®
- Face ID®
- iCloud®
- iPad®
- iPad Air®
- iPad mini™
- iPad Pro®
- iPhone®
- iTunes®
- Keychain®
- Lightning®
- macOS®
- OS X®
- Safari®
- Touch ID®
- Xcode®

The following term is a trademark of Cisco in the United States, other countries, or both:

• IOS®

Common Criteria is a registered trademark of the National Security Agency, a federal agency of the United States.

1 Security Target Introduction

This document is the Common Criteria (CC) Security Target (ST) for the Apple iOS 12 operating system on various hardware platforms, listed in section 1.4, *TOE Description*, to be evaluated as Mobile Devices in exact conformance with:

- The Mobile Device Fundamentals Protection Profile Version 3.1, dated 16 June, 2017 [PP_MD_V3.1];
 - The Extended Package for Mobile Device Management Agents Version 3.0 [EP_MDM_AGENT_V3.0], dated 21 November, 2016;
 - The General Purpose Operating Systems Protection Profile/ Mobile Device Fundamentals Protection Profile Extended Package (EP) Wireless Local Area Network {WLAN} Clients, Version 1.0, dated 8 February, 2016 [PP_WLAN_CLI_EP_V1.0]; and
 - The PP-Module for Virtual Private Network {VPN} Clients, Version 2.1, dated 5 October, 2017 [MOD_VPN_CLI_V2.1].

For the sake of readability, in this document the term "PP-Group" has been used to refer to this set of PPs, PP-Modules and Extended Packages.

1.1 Security Target Reference

ST Title: Apple iPad and iPhone Mobile Devices with iOS 12

ST Version: Version 1.6

ST Date: 2019-03-12

1.2 TOE Reference

Target of Evaluation (TOE) Identification

- Apple iPad and iPhone Mobile Devices with iOS 12 (Please refer to section 1.4, *TOE Description*, for specific device information.)
- The TOE guidance documentation as detailed in section 1.5.3, TOE Documentation
- TOE Developer: Apple Inc
- Evaluation Sponsor: Apple Inc

1.3 TOE Overview

The TOE is a series of Apple iPad and iPhone mobile devices running the iOS 12 operating system, an MDM agent which is included on the mobile devices as an application, a WLAN client application component also executing on the mobile devices and VPN capabilities.

With the exception of the iPad Pro devices, all of the devices, listed in this ST were tested using iOS 12.0 The iPad Pro devices were tested using iOS 12.1 since this release of iOS 12 added the necessary support for the newly released devices. Note that iOS 12.1 did not introduce any new security functionality.

The operating system manages the device hardware, provides mobile device agent functionality, and provides the technologies required to implement native apps. iOS 12 provides a built-in Mobile Device Management (MDM) framework application programmer interface (API), giving management features that may be utilized by external MDM solutions, allowing enterprises to use profiles to control some of the device settings.

iOS 12 provides a consistent set of capabilities allowing the supervision of enrolled devices. This includes the preparation of devices for deployment, the subsequent management of the devices, and the termination of management.

The TOE provides cryptographic services for the encryption of data-at rest, for secure communication channels, for protection of Configuration Profiles, and for use by applications.

User data protection is provided by encrypting the user data, restricting access by applications and by restricting access until the user has been successfully authenticated.

User identification and authentication is provided by a user defined passphrase (and in some devices supplemented by biometric technologies) where the minimum length of the passphrase, passphrase rules, and the maximum number of consecutive failed authentication attempts can be configured by an administrator.

Security management capabilities are provided to users via the user interface of the device and to administrators through the installation of Configuration Profiles on the device. This installation can be done using the Apple Configurator tool or by using an MDM system.

The TOE protects itself by having its own code and data protected from unauthorized access (using hardware provided memory protection features), by encrypting user and TOE Security Functionality (TSF) data using TSF protected keys and encryption/decryption functions, by self-tests, by ensuring the integrity and authenticity of TSF updates and downloaded applications, and by locking the TOE upon user request or after a defined time of user inactivity.

In addition, the TOE implements a number of cryptographic protocols that can be used to establish a trusted channel to other IT entities.

The MDM Agent provides secure alerts to the MDM Server indicating status events.

1.4 **TOE Description**

1.4.1 General information

The TOE is a series of Apple iPad and iPhone mobile devices running the iOS 12 operating system, an MDM agent which is included on the mobile devices as an application, a WLAN client application component also executing on the mobile devices, and VPN support.

The TOE is intended to be used as a communication solution providing mobile staff connectivity to enterprise data.

The TOE hardware is uniquely identified by the model number (See Table 1: Devices Covered by the Evaluation), and the TOE software is identified by its version number: Apple iOS 12. The TOE includes documentation that is listed in section 1.5.3, *TOE Documentation*.

The TOE provides wireless connectivity and includes support for VPN connection; for access to the protected enterprise network, enterprise data and applications; and for communicating with other Mobile Devices.

The TOE does not include the user applications that run on top of the operating system, but does include controls that limit application behavior and enforces data segregation and impermeability across applications by establishing containerization principles. The TOE may be used as a mobile device within an enterprise environment where the configuration of the device is managed through an MDM solution.

1.4.2 Obtaining the mobile devices

The normal distribution channels for a regular end user to obtain these hardware devices include the following.

- The Apple Store (either a physical store or online at https://apple.com)
- Apple retailers
- Service carriers (e.g., AT&T, Verizon)
- Resellers

Business

There is a distinct online store for Business customers with a link from the "Apple Store." From the link to the "Apple Store" (https://www.apple.com), go to the upper left of the page and click "Business Store Home." Or optionally, use the following link.

https://www.apple.com/us_smb_78313/shop

Government

Government customers can use the following link.

https://www.apple.com/r/store/government/

Additional

Large customers can also have their own Apple Store Catalog for their employees to purchase devices directly from Apple under their corporate employee purchase program.

1.4.3 Obtaining software updates

iOS devices support wireless software updates. Software update availability can be prompted on the device with a message pushed in the Notification Center, or with a button in the General Settings. Installation of the latest version of iOS can be performed automatically (if the Software Automatic Update Settings are turned ON), manually from the device, or manually using iTunes.

At the highest level, the operating system part of the TOE acts as an intermediary between the underlying hardware and the apps operating on the TOE. Apps do not talk to the underlying hardware directly. Instead, they communicate with the hardware through a set of well-defined system interfaces. These interfaces make it easy to write apps that work consistently on devices having different hardware capabilities.

1.4.4 Supervising and configuring the mobile devices

The TOE provides an interface allowing the enterprise to supervise devices under their control.

Supervision gives enterprises greater control over the iOS devices they are responsible for. With supervision, the administrator can apply extra restrictions like turning off AirDrop or preventing access to the App Store. It also provides additional device configurations and features, like silently updating apps or filtering web usage.

The TOE needs to be configured by an authorized administrator to operate in compliance with the requirements defined in this [ST]. The evaluated configuration for this includes:

- the requirement to define a passcode for user authentication,
- the specification of a passcode policy defining criteria on the minimum length and complexity of a passcode,
- the specification of the maximum number of consecutive failed attempts to enter the passcode,
- the specification of the session locking policy,
- the specification of the audio and video collection devices allowed,
- the specification of the virtual private network (VPN) connection,
- · the specification of the wireless networks allowed, and
- the requirement of the certificates in the trust anchor database.

1.4.5 Mobile devices covered by this evaluation

Table 1: Devices Covered by the Evaluation, following, lists the devices that are covered by this evaluation and gives the technical characteristics of each.

								VID: 1093
Processor	Device Name	Model Number	Wi-Fi	Cellular	Blue- tooth	N F C	B A F	Broad com Core
A8	iPhone 6	A1549 A1586	-	UMTS/HSPA+/DC-HSDPA (850, 900, 1700/2100, 1900, 2100 MHz) GSM/EDGE (850, 900, 1800, 1900 MHz) LTE (Bands 1, 2, 3, 4, 5, 7, 8, 13, 17, 18, 19, 20, 25, 26, 28, 29) CDMA EV-DO Rev. A and Rev. B (800, 1700/2100, 1900, 2100 MHz) UMTS/HSPA+/DC-HSDPA (850, 900, 1700/2100, 1900, 2100 MHz) TD-SCDMA 1900 (F), 2000 (A) GSM/EDGE (850, 900, 1800, 1900 MHz) FDD-LTE (Bands 1, 2, 3, 4, 5, 7, 8, 13, 17, 18, 19, 20, 25, 26, 28, 29)	4.2	2.4 GHz	Touch ID	4345
		A1589		TD-LTE (Bands 38, 39, 40, 41) CDMA EV-DO Rev. A and Rev. B (800, 1700/2100, 1900, 2100 MHz) UMTS/HSPA+/DC-HSDPA (850, 900, 1700/2100, 1900, 2100 MHz) TD-SCDMA 1900 (F), 2000 (A) GSM/EDGE (850, 900, 1800, 1900 MHz) FDD-LTE (Bands 1, 2, 3, 4, 5, 7, 8, 13, 17, 18, 19, 20, 25, 26, 28, 29) TD-LTE (Bands 38, 39, 40, 41)		Hz	ID 1	Ċī
	iPhone 6 Plus	A1522 A1524 A1593	802.11 /a/b/g/n/ac	UMTS/HSPA+/DC-HSDPA (850, 900, 1700/2100, 1900, 2100 MHz) GSM/EDGE (850, 900, 1800, 1900 MHz) LTE (Bands 1, 2, 3, 4, 5, 7, 8, 13, 17, 18, 19, 20, 25, 26, 28, 29) CDMA EV-DO Rev. A and Rev. B (800, 1700/2100, 1900, 2100 MHz) UMTS/HSPA+/DC-HSDPA (850, 900, 1700/2100, 1900, 2100 MHz) TD-SCDMA 1900 (F), 2000 (A) GSM/EDGE (850, 900, 1800, 1900 MHz) FDD-LTE (Bands 1, 2, 3, 4, 5, 7, 8, 13, 17, 18, 19, 20, 25, 26, 28, 29) TD-LTE (Bands 38, 39, 40, 41) CDMA EV-DO Rev. A and Rev. B (800, 1700/2100, 1900, 2100 MHz) UMTS/HSPA+/DC-HSDPA (850, 900, 1700/2100, 1900, 2100 MHz) UMTS/HSPA+/DC-HSDPA (850, 900, 1700/2100, 1900, 2100 MHz) TD-SCDMA 1900 (F), 2000 (A) GSM/EDGE (850, 900, 1800, 1900 MHz) FDD-LTE (Bands 1, 2, 3, 4, 5, 7, 8, 13, 17, 18, 19, 20, 25, 26, 28, 29) TD-LTE (Bands 1, 2, 3, 4, 5, 7, 8, 13, 17, 18, 19, 20, 25, 26, 28, 29) TD-LTE (Bands 1, 2, 3, 4, 5, 7, 8, 13, 17, 18, 19, 20, 25, 26, 28, 29) TD-LTE (Bands 1, 2, 3, 4, 5, 7, 8, 13, 17, 18, 19, 20, 25, 26, 28, 29) TD-LTE (Bands 38, 39, 40, 41)	4.2	2.4 GHz	Touch ID 1	4345
	iPad mini 4	A1538 A1550		Wi-Fi only Wi-Fi only UMTS/HSPA/HSPA+/DC-HSDPA (850, 900, 1700/2100, 1900, 2100 MHz); GSM/EDGE (850, 900, 1800, 1900 MHz) CDMA EV-DO Rev. A and Rev. B (800, 1900 MHz) LTE (Bands 1, 2, 3, 4, 5, 7, 8, 13, 17, 18, 19, 20, 25, 26, 28, 29, 38, 39, 40, 41)	4.2	N/A	Touch ID 1	4350
A8X	iPad Air 2	A1566	b∕a	Wi-Fi only	4.2	~ 7	Ъ	οσω

VID: 10937

Processor	Device Name	Model Number	Wi-Fi	Cellular	Blue- tooth	N F C	B A F	Broad com Core
		A1567		GSM/EDGE (850, 900, 1800, 1900 MHz), UMTS/HSPA/HSPA+/DC-HSDPA (850, 900, 1700/2100, 1900, 2100 MHz), CDMA EV-DO Rev. A and Rev. B (800, 1900 MHz), TD-SCDMA LTE (Bands 1, 2, 3, 4, 5, 7, 8, 13, 17,18, 19, 20, 25, 26, 28, 29) TD-LTE (Bands 38, 39, 40,41)				

Processor	Device Name	Model Number	Wi-Fi	Cellular	Blue- tooth	N F C	B A F	Broad com Core
A9	iPhone 6s	A1633 A1688	802.11 /a/b/g/n/ac	LTE (Bands 1, 2, 3, 4, 5, 7, 8, 12, 13, 17, 18, 19, 20, 25, 26, 27, 28, 29, 30) TD-LTE (Bands 38, 39, 40, 41) TD-SCDMA 1900 (F), 2000 (A) UMTS/HSPA+/DC-HSDPA (850, 900, 1700/2100, 1900, 2100 MHz) CDMA EV-DO Rev. A (800, 1700/2100, 1900, 2100 MHz) GSM/EDGE (850, 900, 1800, 1900 MHz) LTE (Bands 1, 2, 3, 4, 5, 7, 8, 12, 13, 17, 18, 19, 20, 25, 26, 27, 28, 29) TD-LTE (Bands 38, 39, 40, 41) TD-SCDMA 1900 (F), 2000 (A) CDMA EV-DO Rev. A (800, 1700/2100, 1900, 2100 MHz) UMTS/HSPA+/DC-HSDPA (850, 900, 1700/2100, 1900, 2100 MHz) UMTS/HSPA+/DC-HSDPA (850, 900, 1700/2100, 1900, 2100 MHz) GSM/EDGE (850, 900, 1800, 1900 MHz)	4.2	2.4 GHz	Touch ID 2	
		A1691 (China) A1700	- 20	LTE (Bands 1, 2, 3, 4, 5, 7, 8, 12, 13, 17, 18, 19, 20, 25, 26, 27, 28, 29) TD-LTE (Bands 38, 39, 40, 41) TD-SCDMA 1900 (F), 2000 (A) LTE (Bands 1, 2, 3, 4, 5, 7, 8, 12, 13, 17, 18, 19, 20, 25, 26, 27, 28,				4350
		(China)		29) TD-LTE (Bands 38, 39, 40, 41) TD-SCDMA 1900 (F), 2000 (A)				0
	iPhone 6s Plus	A1634	80; /a/b/	LTE (Bands 1, 2, 3, 4, 5, 7, 8, 12, 13, 17, 18, 19, 20, 25, 26, 27, 28, 29, 30) TD-LTE (Bands 38, 39, 40, 41) TD-SCDMA 1900 (F), 2000 (A) UMTS/HSPA+/DC-HSDPA (850, 900, 1700/2100, 1900, 2100 MHz) CDMA EV-DO Rev. A (800, 1700/2100, 1900, 2100 MHz) GSM/EDGE (850, 900, 1800, 1900 MHz)		2.4	Touch ID	
		A1687	802.11 /a/b/g/n/ac	LTE (Bands 1, 2, 3, 4, 5, 7, 8, 12, 13, 17, 18, 19, 20, 25, 26, 27, 28, 29) TD-LTE (Bands 38, 39, 40, 41) TD-SCDMA 1900 (F), 2000 (A) CDMA EV-DO Rev. A (800, 1700/2100, 1900, 2100 MHz) UMTS/HSPA+/DC-HSDPA (850, 900, 1700/2100, 1900, 2100 MHz) GSM/EDGE (850, 900, 1800, 1900 MHz)	- 4.2	2.4 GHz	h ID 2	

Processor	Device Name	Model Number	Wi-Fi	Cellular	Blue- tooth	N F C	B A F	VID: 1093 Broad com Core
		A1690 (China)		LTE (Bands 1, 2, 3, 4, 5, 7, 8, 12, 13, 17, 18, 19, 20, 25, 26, 27, 28, 29) TD-LTE (Bands 38, 39, 40, 41) TD-SCDMA 1900 (F), 2000 (A)				
		A1699 (China)		LTE (Bands 1, 2, 3, 4, 5, 7, 8, 12, 13, 17, 18, 19, 20, 25, 26, 27, 28, 29) TD-LTE (Bands 38, 39, 40, 41) TD-SCDMA 1900 (F), 2000 (A)				
	iPhone SE	A1662	802.	LTE (Bands 1, 2, 3, 4, 5, 8, 12, 13, 17, 18, 19, 20, 25, 26, 29) CDMA EVDO Rev. A (800, 1700/2100, 1900, 2100 MHz) UMTS/HSPA+/DCHSDPA (850, 900, 1700/2100, 1900, 2100 MHz) GSM/EDGE (850, 900, 1800, 1900 MHz) LTE (Bands 1, 2, 3, 4, 5, 7, 8, 12, 17, 18, 19, 20, 25, 26, 28)	_			
		(China)	802.11 /a/b/g/n/ac	TD-LTE (Bands 38, 39, 40, 41) TD-SCDMA 1900 (F), 2000 (A) CDMA EVDO Rev. A (800, 1700/2100, 1900, 2100 MHz) UMTS/HSPA+/DCHSDPA (850, 900, 1700/2100, 1900, 2100 MHz) GSM/EDGE (850, 900, 1800, 1900 MHz)	4.2	2.4 GHz	Touch ID 1	43452
		A1724 (China)		LTE (Bands 1, 2, 3, 4, 5, 7, 8, 12, 17, 18, 19, 20, 25, 26, 28) TD-LTE (Bands 38, 39, 40, 41) TD-SCDMA 1900 (F), 2000 (A)				
	iPad 9.7-inch (5 th generation)	A1822 A1823	802.11 /a/b/g/n/ac	Wi-Fi only UMTS/HSPA/HSPA+/ DC-HSDPA (850, 900, 1700/2100, 1900, 2100 MHz); GSM/EDGE (850, 900, 1800, 1900 MHz) CDMA EV-DO Rev. A and Rev. B (800, 1900 MHz) LTE (Bands 1, 2, 3, 4, 5, 7, 8, 12, 13, 17, 18, 19, 20, 25, 26, 28, 29, 38, 39, 40, 41)	4.2	N/A	Touch ID 1	4355

Processor	Device Name	Model Number	Wi-Fi	Cellular	Blue- tooth	N F C	B A F	Broad com Core
A9X	iPad Pro 9.7- inch	A1673 A1674 A1675	802.11 /a/b/g/n/ac	Wi-Fi only UMTS/HSPA/HSPA+/DC-HSDPA (850, 900, 1700/2100, 1900, 2100 MHz); GSM/EDGE (850, 900, 1800, 1900 MHz) CDMA EV-DO Rev. A and Rev. B (800, 1900 MHz) LTE Advanced (Bands 1, 2, 3, 4, 5, 7, 8, 12, 13, 17, 18, 19, 20, 25, 26, 27, 28, 29, 30, 38, 39, 40, 41) UMTS/HSPA/HSPA+/DC-HSDPA (850, 900, 1700/2100, 1900, 2100 MHz); GSM/EDGE (850, 900, 1800, 1900 MHz) CDMA EV-DO Rev. A and Rev. B (800, 1900 MHz) LTE Advanced (Bands 1, 2, 3, 4, 5, 7, 8, 12, 13, 17, 18, 19, 20, 25, 26, 27, 28, 29, 30, 38, 39, 40, 41)	4.2	N/A	Touch ID 1	4355
	iPad Pro 12.9- inch	A1584 A1652	802.11 /a/b/g/n/ac	Wi-Fi only UMTS/HSPA/HSPA+/DC-HSDPA (850, 900, 1700/2100, 1900, 2100 MHz); GSM/EDGE (850, 900, 1800, 1900 MHz) CDMA EV-DO Rev. A and Rev. B (800, 1900 MHz) LTE (Bands 1, 2, 3, 4, 5, 7, 8, 13, 17, 18, 19, 20, 25, 26, 28, 29, 38, 39, 40, 41)	4.2	N/A	Touch ID 1	4350

Processor	Device Name	Model Number	Wi-Fi	Cellular	Blue- tooth	N F C	B A F	VID: 1093 Broad com Core
A10 Fusion	iPhone 7	A1660	- 80	CDMA EV-DO Rev. A (800, 1900, 2100 MHz) UMTS/HSPA+/DC-HSDPA (850, 900, 1700/2100, 1900, 2100 MHz) TD-SCDMA 1900 (F), 2000 (A) GSM/EDGE (850, 900, 1800, 1900 MHz) FDD-LTE (Bands 1, 2, 3, 4, 5, 7, 8, 12, 13, 17, 18, 19, 20, 25, 26, 27, 28, 29, 30) TD-LTE (Bands 38, 39, 40, 41) LTE (Bands 1, 2, 3, 4, 5, 7, 8, 11, 12, 13, 17, 18, 19, 20, 21, 25, 26,				
		(Japan)	802.11 /a/b/g/n/ac	27, 28, 29) TD-LTE (Bands 38, 39, 40, 41) TD-SCDMA 1900 (F), 2000 (A)	4.2	2.4 GHz	Touch ID	
		A1780 (China)	780 hina) LTE (Bands 1, 2, 3, 4, 5, 7, 8, 12, 13, 17, 18, 19, 20, 25, 26, 27, 28, 29) TD-LTE (Bands 38, 39, 40, 41) TD-SCDMA 1900 (F), 2000 (A)		Z	3		
		A1778		UMTS/HSPA+/DC-HSDPA (850, 900, 1700/2100, 1900, 2100 MHz) GSM/EDGE (850, 900, 1800, 1900 MHz) FDD-LTE (Bands 1, 2, 3, 4, 5, 7, 8, 12, 13, 17, 18, 19, 20, 25, 26, 27, 28, 29, 30) TD-LTE (Bands 38, 39, 40, 41)				4355
	iPhone 7 Plus	A1661	802.11	CDMA EV-DO Rev. A (800, 1900, 2100 MHz) UMTS/HSPA+/DC-HSDPA (850, 900, 1700/2100, 1900, 2100 MHz) TD-SCDMA 1900 (F), 2000 (A) GSM/EDGE (850, 900, 1800, 1900 MHz)		2.4	Touch ID 3	
	A1785 (Japan) A1786 (China)		802.11 /a/b/g/n/ac	LTE (Bands 1, 2, 3, 4, 5, 7, 8, 11, 12, 13, 17, 18, 19, 20, 21, 25, 26, 27, 28, 29) TD-LTE (Bands 38, 39, 40, 41) TD-SCDMA 1900 (F), 2000 (A)	4.2	4 GHz		
		A1786 LTE (Bands 1, 2, 3, 4, 5, 7, 8, 12, 13, 17, 18, 19, 20, 25, 26, 27, 28,						

								VID: 10937
Processor	Device Name	Model Number	Wi-Fi	Cellular	Blue- tooth	N F C	B A F	Broad com Core
		A1784		UMTS/HSPA+/DC-HSDPA (850, 900, 1700/2100, 1900, 2100 MHz) GSM/EDGE (850, 900, 1800, 1900 MHz) FDD-LTE (Bands 1, 2, 3, 4, 5, 7, 8, 12, 13, 17, 18, 19, 20, 25, 26, 27, 28, 29, 30) TD-LTE (Bands 38, 39, 40, 41)				
	iPad 9.7-inch (6 th generation)	A1893 A1954	802.11 /a/b/g/n/ac	Wi-Fi only UMTS/HSPA/HSPA+/ DC-HSDPA (850, 900, 1700/2100, 1900, 2100 MHz); GSM/EDGE (850, 900, 1800, 1900 MHz) CDMA EV-DO Rev. A (800, 1900 MHz) LTE (Bands 1, 2, 3, 4, 5, 7, 8, 12, 13, 17, 18, 19, 20, 25, 26, 28, 29, 30, 38, 39, 40, 41)	4.2	N/A	Touch ID 3	

Processor	Device Name	Model Number	Wi-Fi	Cellular	Blue- tooth	N F C	B A F	Broad com Core
Fusion 12	iPad Pro 12.9-inch (2 nd generation)	A1670 A1671 A1821 (China)	802.11 /a/b/g/n/ac	Wi-Fi only UMTS/HSPA/ HSPA+/DC-HSDPA (850, 900, 1700/2100, 1900, 2100 MHz); GSM/EDGE (850, 900, 1800, 1900 MHz) CDMA EV-DO Rev. A and Rev. B (800, 1900 MHz) LTE Advanced (Bands 1, 2, 3, 4, 5, 7, 8, 11, 12, 13, 17, 18, 19, 20, 21, 25, 26, 27, 28, 29, 30, 38, 39, 40, 41) UMTS/HSPA/ HSPA+/DC-HSDPA (850, 900, 1700/2100, 1900, 2100 MHz); GSM/EDGE (850, 900, 1800, 1900 MHz) CDMA EV-DO Rev. A (800, 1900 MHz) LTE Advanced (Bands 1, 2, 3, 4, 5, 7, 8, 11, 12, 13, 17, 18, 19, 20, 21, 25, 26, 27, 28, 29, 30, 38, 39, 40, 41)	4.2	N/A	Touch ID 3	4355
	iPad Pro 10.5-inch	A1701 A1709 A1852 (China)	802.11 /a/b/g/n/ac	Wi-Fi only UMTS/HSPA/ HSPA+/DC-HSDPA (850, 900, 1700/2100, 1900, 2100 MHz); GSM/EDGE (850, 900, 1800, 1900 MHz) CDMA EV-DO Rev. A and Rev. B (800, 1900 MHz) LTE Advanced (Bands 1, 2, 3, 4, 5, 7, 8, 11, 12, 13, 17, 18, 19, 20, 21, 25, 26, 27, 28, 29, 30, 38, 39, 40, 41) UMTS/HSPA/ HSPA+/DC-HSDPA (850, 900, 1700/2100, 1900, 2100 MHz); GSM/EDGE (850, 900, 1800, 1900 MHz) CDMA EV-DO Rev. A (800, 1900 MHz) LTE Advanced (Bands 1, 2, 3, 4, 5, 7, 8, 11, 12, 13, 17, 18, 19, 20, 21, 25, 26, 27, 28, 29, 30, 38, 39, 40, 41)	4.2	N/A	Touch ID 3	55

Processor	Device Name	Model Number	Wi-Fi	Cellular	Blue- tooth	N F C	B A F	VID: 1093 Broad com Core
A11 Bionic	iPhone 8	A1863 A1906 (Japan) A1907 A1905 (GSM)	802.11 /a/b/g/n/a	FDD-LTE (Bands 1, 2, 3, 4, 5, 7, 8, 12, 13, 17, 18, 19, 20, 25, 26, 28, 29, 30, 66) TD-LTE (Bands 34, 38, 39, 40, 41) TD-SCDMA 1900 (F), 2000 (A) CDMA EV-DO Rev. A (800, 1900, 2100 MHz) UMTS/HSPA+/DC-HSDPA (850, 900, 1700/2100, 1900, 2100 MHz) GSM/EDGE (850, 900, 1800, 1900 MHz) FDD-LTE (Bands 1, 2, 3, 4, 5, 7, 8, 12, 13, 17, 18, 19, 20, 25, 26, 28, 29, 30, 66) TD-LTE (Bands 1, 2, 3, 4, 5, 7, 8, 12, 13, 17, 18, 19, 20, 25, 26, 28, 29, 30, 66) TD-LTE (Bands 1, 2, 3, 4, 5, 7, 8, 12, 13, 17, 18, 19, 20, 25, 26, 28, 29, 30, 66) TD-LTE (Bands 34, 38, 39, 40, 41) UMTS/HSPA+/DC-HSDPA (850, 900, 1700/2100, 1900, 2100 MHz) GSM/EDGE (850, 900, 1800, 1900 MHz) Models A1905 and A1897 do not support CDMA networks, such as those used by Verizon and Sprint. FDD-LTE (Bands 1, 2, 3, 4, 5, 7, 8, 12, 13, 17, 18, 19, 20, 25, 26, 28, 29, 30, 66) TD-LTE (Bands 1, 2, 3, 4, 5, 7, 8, 12, 13, 17, 18, 19, 20, 25, 26, 28, 29, 30, 66) TD-LTE (Bands 1, 2, 3, 4, 5, 7, 8, 12, 13, 17, 18, 19, 20, 25, 26, 28, 29, 30, 66) TD-LTE (Bands 34, 38, 39, 40, 41) UMTS/HSPA+/DC-HSDPA (850, 900, 1700/2100, 1900, 2100 MHz) GSM/EDGE (850, 900, 1800, 1900 MHz)	5.0	2.4 GHz	Touch ID 3	4357
	iPhone 8 Plus	A1864 A1898 (Japan)	802.11 /a/b/g/n/ac	 FDD-LTE (Bands 1, 2, 3, 4, 5, 7, 8, 12, 13, 17, 18, 19, 20, 25, 26, 28, 29, 30, 66) TD-LTE (Bands 34, 38, 39, 40, 41) TD-SCDMA 1900 (F), 2000 (A) CDMA EV-DO Rev. A (800, 1900, 2100 MHz) UMTS/HSPA+/DC-HSDPA (850, 900, 1700/2100, 1900, 2100 MHz) GSM/EDGE (850, 900, 1800, 1900 MHz) FDD-LTE (Bands 1, 2, 3, 4, 5, 7, 8, 12, 13, 17, 18, 19, 20, 25, 26, 28, 29, 30, 66) TD-LTE (Bands 38, 39, 40, 41) TD-SCDMA 1900 (F), 2000 (A) 	-	2.4 GHz	Touch ID 3	

Processor	Device Name	Model Number	Wi-Fi	Cellular	Blue- tooth	N F C	B A F	Broad com Core
		A1899		FDD-LTE (Bands 1, 2, 3, 4, 5, 7, 8, 12, 13, 17, 18, 19, 20, 25, 26, 28, 29, 30, 66) TD-LTE (Bands 34, 38, 39, 40, 41) TD-SCDMA 1900 (F), 2000 (A) CDMA EV-DO Rev. A (800, 1900, 2100 MHz) UMTS/HSPA+/DC-HSDPA (850, 900, 1700/2100, 1900, 2100 MHz) GSM/EDGE (850, 900, 1800, 1900 MHz)				
		A1897 (GSM)		Models A1905 and A1897 do not support CDMA networks, such as those used by Verizon and Sprint. FDD-LTE (Bands 1, 2, 3, 4, 5, 7, 8, 12, 13, 17, 18, 19, 20, 25, 26, 28, 29, 30, 66) TD-LTE (Bands 34, 38, 39, 40, 41) UMTS/HSPA+/DC-HSDPA (850, 900, 1700/2100, 1900, 2100 MHz) GSM/EDGE (850, 900, 1800, 1900 MHz)				
	iPhone X	A1865 (Japan)		FDD-LTE (Bands 1, 2, 3, 4, 5, 7, 8, 12, 13, 17, 18, 19, 20, 25, 26, 28, 29, 30, 66) TD-LTE (Bands 34, 38, 39, 40, 41) TD-SCDMA 1900 (F), 2000 (A) CDMA EV-DO Rev. A (800, 1900, 2100 MHz) UMTS/HSPA+/DC-HSDPA (850, 900, 1700/2100, 1900, 2100 MHz) GSM/EDGE (850, 900, 1800, 1900 MHz)				
		A1902 (Japan)	802.11 /a/b/g/n/ac	FDD-LTE (Bands 1, 2, 3, 4, 5, 7, 8, 12, 13, 17, 18, 19, 20, 25, 26, 28, 29, 30, 66) TD-LTE (Bands 34, 38, 39, 40, 41) TD-SCDMA 1900 (F), 2000 (A) CDMA EV-DO Rev. A (800, 1900, 2100 MHz) UMTS/HSPA+/DC-HSDPA (850, 900, 1700/2100, 1900, 2100 MHz) GSM/EDGE (850, 900, 1800, 1900 MHz)		2.4 GHz	Face ID A11 Bionic	
		A1903 (Japan)		FDD-LTE (Bands 1, 2, 3, 4, 5, 7, 8, 12, 13, 17, 18, 19, 20, 25, 26, 28, 29, 30, 66) TD-LTE (Bands 34, 38, 39, 40, 41) TD-SCDMA 1900 (F), 2000 (A) CDMA EV-DO Rev. A (800, 1900, 2100 MHz) UMTS/HSPA+/DC-HSDPA (850, 900, 1700/2100, 1900, 2100 MHz) GSM/EDGE (850, 900, 1800, 1900 MHz)				

VID: 10937

Processor	Device Name	Model Number	Wi-Fi	Cellular	Blue- tooth	N F C	B A F	Broad com Core
		A1901		FDD-LTE (Bands 1, 2, 3, 4, 5, 7, 8, 12, 13, 17, 18, 19, 20, 25, 26, 28, 29, 30, 66) TD-LTE (Bands 34, 38, 39, 40, 41) UMTS/HSPA+/DC-HSDPA (850, 900, 1700/2100, 1900, 2100 MHz) GSM/EDGE (850, 900, 1800, 1900 MHz))				

Processor	Device Name	Model Number	Wi-Fi	Cellular	Blue- tooth	N F C	B A F	Broad com Core
A12 Bionic	iPhone Xs	A1920 (US/CA/ HK)		FDD-LTE (Bands 1, 2, 3, 4, 5, 7, 8, 12, 13, 14, 17, 18, 19, 20, 25, 26, 29, 30, 32, 66, 71) TD-LTE (Bands 34, 38, 39, 40, 41, 46) CDMA EV-DO Rev. A (800, 1900 MHz) UMTS/HSPA+/DC-HSDPA (850, 900, 1700/2100, 1900, 2100 MHz) GSM/EDGE (850, 900, 1800, 1900 MHz)	5.0			
		A2097		FDD-LTE (Bands 1, 2, 3, 4, 5, 7, 8, 12, 13, 14, 17, 18, 19, 20, 25, 26, 28, 29, 30, 32, 66) TD-LTE (Bands 34, 38, 39, 40, 41, 46) UMTS/HSPA+/DC-HSDPA (850, 900, 1700/2100, 1900, 2100 MHz) GSM/EDGE (850, 900, 1800, 1900 MHz)				
		A2098 (Japan)		FDD LTE (Bands 1, 2, 3, 4, 5, 7, 8, 11, 12, 13, 14, 17, 18, 19, 20, 21, 25, 26, 28, 29, 30, 32, 66) TD LTE bands 34, 38, 39, 40, 41, 42, and 46.		2.4 G		
		A2099 (Global)	802.11 //	FDD-LTE (Bands 1, 2, 3, 4, 5, 7, 8, 12, 13, 14, 17, 18, 19, 20, 25, 26, 29, 30, 32, 66 and 71) TD-LTE (Bands 34, 38, 39, 40, 41, 46) UMTS/HSPA+/DC-HSDPA (850, 900, 1700/2100, 1900, 2100 MHz) GSM/EDGE (850, 900, 1800, 1900 MHz)		GHz	Face ID /	4
		A2100 b/g/n/ac	802.11 /a/b/g/n/ac	FDD-LTE (频段 1, 2, 3, 4, 5, 7, 8, 12, 13, 14, 17, 18, 19, 20, 25, 26, 29, 30, 32, 66, 71) TD-LTE (频段 34, 38, 39, 40, 41, 46)			A12 Bionic	4377
				TD-SCDMA 1900 (F), 2000 (A) CDMA EV-DO Rev. A (800, 1900 MHz) UMTS/HSPA+/DC-HSDPA (850, 900, 1700/2100, 1900, 2100 MHz) GSM/EDGE (850, 900, 1800, 1900 MHz)				
i		A1921 (US/CA) Dual SIM (nano- SIM and eSIM)		FDD-LTE (Bands 1, 2, 3, 4, 5, 7, 8, 12, 13, 14, 17, 18, 19, 20, 25, 26, 29, 30, 32, 66, 71) TD-LTE (Bands 34, 38, 39, 40, 41, 46) CDMA EV-DO Rev. A (800, 1900 MHz) UMTS/HSPA+/DC-HSDPA (850, 900, 1700/2100, 1900, 2100 MHz)		2.4		
		A2101 (Global)	-	GSM/EDGE (850, 900, 1800, 1900 MHz) FDD-LTE (Bands 1, 2, 3, 4, 5, 7, 8, 12, 13, 14, 17, 18, 19, 20, 25, 26, 28, 29, 30, 32, 66) TD-LTE (Bands 34, 38, 39, 40, 41, 46) UMTS/HSPA+/DC-HSDPA (850, 900, 1700/2100, 1900, 2100 MHz)		4 GHz		

VID:	10937
------	-------

Processor	Device Name	Model Number	Wi-Fi	Cellular	Blue- tooth	N F C	B A F	Broad com Core
		A2102 (Japan)		FDD LTE (Bands 1, 2, 3, 4, 5, 7, 8, 11, 12, 13, 14, 17, 18, 19, 20, 21, 25, 26, 28, 29, 30, and 66) TD LTE (Bands 34, 38, 39, 40, 41, 42, and 46)				
		A2103 (Global)		FDD-LTE (Bands 1, 2, 3, 4, 5, 7, 8, 12, 13, 14, 17, 18, 19, 20, 25, 26, 29, 30, 32, 66 and 71) TD-LTE (Bands 34, 38, 39, 40, 41, 46) UMTS/HSPA+/DC-HSDPA (850, 900, 1700/2100, 1900, 2100 MHz) GSM/EDGE (850, 900, 1800, 1900 MHz)				
		A2104 (China/ HK)		FDD-LTE (频段 1, 2, 3, 4, 5, 7, 8, 12, 13, 14, 17, 18, 19, 20, 25, 26, 29, 30, 32, 66, 71) TD-LTE (频段 34, 38, 39, 40, 41, 46)				
				TD-SCDMA 1900 (F), 2000 (A) CDMA EV-DO Rev. A (800, 1900 MHz) UMTS/HSPA+/DC-HSDPA (850, 900, 1700/2100, 1900, 2100 MHz) GSM/EDGE (850, 900, 1800, 1900 MHz)				
	iPhone XR	A1984 (US/CA)		FDD-LTE (Bands 1, 2, 3, 4, 5, 7, 8, 12, 13, 14, 17, 18, 19, 20, 25, 26, 29, 30, 32, 66, 71) TD-LTE (Bands 34, 38, 39, 40, 41) CDMA EV-DO Rev. A (800, 1900 MHz) UMTS/HSPA+/DC-HSDPA (850, 900, 1700/2100, 1900, 2100 MHz) GSM/EDGE (850, 900, 1800, 1900 MHz)				
		A2105 (Global)		FDD-LTE (Bands 1, 2, 3, 4, 5, 7, 8, 12, 13, 14, 17, 18, 19, 20, 25, 26, 28, 29, 30, 32, 66) TD-LTE (Bands 34, 38, 39, 40, 41) UMTS/HSPA+/DC-HSDPA (850, 900, 1700/2100, 1900, 2100 MHz) GSM/EDGE (850, 900, 1800, 1900 MHz)		2.4 (
		A2106 (Japan)	-	FDD LTE (Bands 1, 2, 3, 4, 5, 7, 8, 11, 12, 13, 14, 17, 18, 19, 20, 21, 25, 26, 28, 29, 30, and 66) TD LTE (Bands 34, 38, 39, 40, 41, and 42)	_	GHz		
		A2107 (US/CA)		FDD-LTE (Bands 1, 2, 3, 4, 5, 7, 8, 12, 13, 14, 17, 18, 19, 20, 25, 26, 29, 30, 32, 66 and 71) TD-LTE (Bands 34, 38, 39, 40, 41, 46) UMTS/HSPA+/DC-HSDPA (850, 900, 1700/2100, 1900, 2100 MHz) GSM/EDGE (850, 900, 1800, 1900 MHz)				
		A2108 (HK/ China)		FDD LTE (Bands 1, 2, 3, 4, 5, 7, 8, 12, 13, 14, 17, 18, 19, 20, 25, 26, 29, 30, 32, 66, and 71) TD LTE (Bands 34, 38, 39, 40, and 41)				

Processor	Device Name	Model Number	Wi-Fi	Cellular	Blue- tooth	N F C	B A F	Broad com Core
A12X Bionic	11-inch iPad Pro	A1934 (US/CA) A1979 (China) A1980 A2013 (US/CA)	802.11 /a/b/g/n/ac	UMTS/HSPA/HSPA+/DC-HSDPA (850, 900, 1700/2100, 1900, 2100 MHz); GSM/EDGE (850, 900, 1800, 1900 MHz) LTE Advanced (Model A1934 and A1895: bands 1, 2, 3, 4, 5, 7, 8, 11, 12, 13, 14, 17, 18, 19, 20, 21, 25, 26, 28, 29, 30, 34, 38, 39, 40, 41, 42, 46, 66) UMTS/HSPA/HSPA+/DC-HSDPA (850, 900, 1700/2100, 1900, 2100 MHz); GSM/EDGE (850, 900, 1800, 1900 MHz) Wi-Fi only UMTS/HSPA/HSPA+/DC-HSDPA (850, 900, 1700/2100, 1900, 2100 MHz); GSM/EDGE (850, 900, 1800, 1900 MHz) Gigabit-class LTE (Models A2013 and A2014: bands 1, 2, 3, 4, 5, 7, 8, 11, 12, 13, 14, 17, 18, 19, 20, 21, 25, 26, 29, 30, 34, 38, 39, 40, 41, 46, 66, 71)	5.0	N/A	Face ID Gen.A12X Bionic	4377
	12.9-inch iPad Pro (3 rd Gen)	A2014 (US/CA) A1876 A1895		UMTS/HSPA/HSPA+/DC-HSDPA (850, 900, 1700/2100, 1900, 2100 MHz); GSM/EDGE (850, 900, 1800, 1900 MHz) Gigabit-class LTE (Models A2013 and A2014: bands 1, 2, 3, 4, 5, 7, 8, 11, 12, 13, 14, 17, 18, 19, 20, 21, 25, 26, 29, 30, 34, 38, 39, 40, 41, 46, 66, 71) Wi-Fi only UMTS/HSPA/HSPA+/DC-HSDPA (850, 900, 1700/2100, 1900, 2100 MHz); GSM/EDGE (850, 900, 1800, 1900 MHz) LTE Advanced (Model A1934 and A1895: bands 1, 2, 3, 4, 5, 7, 8, 11, 12, 13, 14, 17, 18, 19, 20, 21, 25, 26, 28, 29, 30, 34, 38, 39, 40, 41, 42, 46, 66)		N/A		
		A1983 (China)		UMTS/HSPA/HSPA+/DC-HSDPA (850, 900, 1700/2100, 1900, 2100 MHz); GSM/EDGE (850, 900, 1800, 1900 MHz)				

Table 1: Devices Covered by the Evaluation

© 2019 Apple Inc.

Page 27 of 172

1.5 TOE Architecture

The implementation of TOE architecture can be viewed as a set of layers, which are shown in Figure 1: Layers of iOS, below. Lower layers contain fundamental services and technologies. Higher-level layers build upon the lower layers and provide more sophisticated services and technologies.

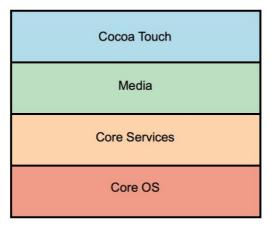


Figure 1: Layers of iOS

The individual layers provide the following services.

The **Cocoa Touch layer** contains key frameworks for building iOS apps. These frameworks define the appearance of applications (apps). They also provide the basic app infrastructure and support for key technologies such as multitasking, touch-based input, push notifications, and many high-level system services. When designing apps, one should investigate the technologies in this layer first to see if they meet the needs of the developer.

The **Media layer** contains the graphics, audio, and video technologies you use to implement multimedia experiences in apps.

The **Core Services layer** contains fundamental system services for apps. Key among these services are the Core Foundation and Foundation frameworks, which define the basic types that all apps use. This layer also contains individual technologies to support features such as location, iCloud, social media, and networking.

This layer also implements data protection functions that allow apps that work with sensitive user data to take advantage of the built-in encryption available on some devices. When an app designates a specific file as protected, the system stores that file in an encrypted format. While the device is locked, the contents of the file are inaccessible to both the app and to any potential intruders. However, when the device is unlocked by the user, a decryption key is created to allow the app to access the file. Other levels of data protection are also available.

The **Core OS layer** contains the low-level features that most other technologies are built upon. Even if an app does not use these technologies directly, they are most likely being used by other frameworks. And in situations where an app needs to explicitly deal with security or communicating with an external hardware accessory, it does so by using the frameworks in this layer.

Security related frameworks provided by this layer are:

- the Generic Security Services Framework, providing services as specified in Request for Comment (RFC) 2743 (Generic Security Service Application Program Interface Version 2, Update 1) and RFC 4401 (Pseudo Random Function);
- the Local Authentication Framework;

- the Network Extension Framework, providing support for configuring and controlling VPN tunnels;
- the Security Framework, providing services to manage and store certificates, public and private keys, and trust policies (this framework also provides the Common Crypto library for symmetric encryption and hash-based message authentication codes); and
- the System Framework, providing the kernel environment, drivers, and low-level UNIX interfaces (the kernel manages the virtual memory system, threads, file system, network, and inter-process communication and is therefore responsible for separating apps from each other and controlling the use of low-level resources).

The TOE is managed by an MDM solution that enables an enterprise to control and administer the TOE instances that are enrolled in the MDM solution.

1.5.1 Physical Boundaries

The TOE's physical boundaries are those of the Mobile Devices.

1.5.2 Security Functions provided by the TOE

The TOE provides the security functionality required by

- [PP_MD_V3.1] with
 - [EP_MDM_AGENT_V3.0],
 - [MOD-VPN_CLI_V2.1], and
 - [PP_WLAN_CLI_EP_V1.0].

1.5.2.1 Cryptographic Support

The TOE provides cryptographic services via the following three cryptographic modules.

- Apple CoreCrypto Cryptographic Module for ARM, v9.0 (User Space)
- Apple CoreCrypto Kernel Cryptographic Module for ARM, v9.0 (Kernel Space)
- Apple Secure Key Store Cryptographic Module, v9.0

The **Apple CoreCrypto Cryptographic Module for ARM** is designed for library use within the iOS user space. It is implemented as an iOS dynamically loadable library. The dynamically loadable library is loaded into the iOS application and its cryptographic functions are made available to the application. A second instance of this module is used within the secure enclave to provide cryptographic services there.

Figure 2: Block Diagram of the Apple CoreCrypto Cryptographic Module for ARM below, shows the boundary of the Apple CoreCrypto Cryptographic Module for ARM within the TOE.

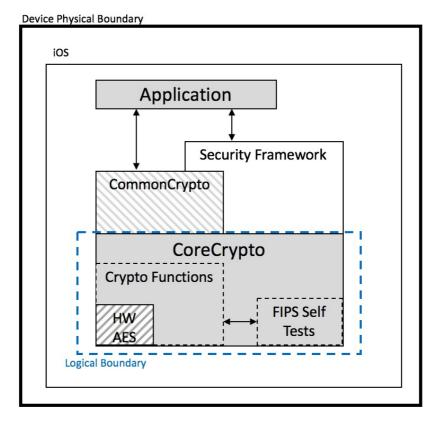


Figure 2: Block Diagram of the Apple CoreCrypto Cryptographic Module for ARM

The cryptographic functions provided include symmetric key generation, encryption and decryption using the Advanced Encryption Standard (AES) algorithms, asymmetric key generation and key establishment, cryptographic hashing, and keyed-hash message authentication.

Note that the Wi-Fi chip, performs the AES functions.

The functions listed below are used to implement the security protocols supported as well as for the encryption of data-at-rest.

- Random number generation; symmetric key generation
- Symmetric encryption and decryption
- Digital Signature and asymmetric key generation
- Message digest
- Keyed hash
- Key derivation (PBKDF)
- EC Diffie-Hellman

The **Apple CoreCrypto Kernel Module for ARM** is an iOS kernel extension optimized for library use within the iOS kernel. Once the module is loaded into the iOS kernel its cryptographic functions are made available to iOS Kernel services only.

Figure 3: Block Diagram of the Apple CoreCrypto Kernel Module for ARM, following, shows the boundary of the Apple CoreCrypto Kernel Module for ARM within the TOE.

```
Device Physical Boundary
```

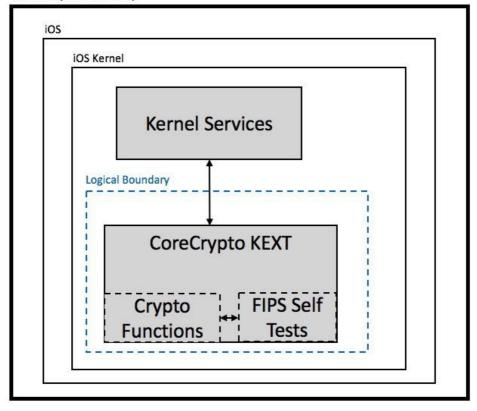


Figure 3: Block Diagram of the Apple CoreCrypto Kernel Module for ARM

The functions listed below are used to implement the security protocols supported as well as for the encryption of data-at-rest.

- Random number generation
- Data encryption / decryption
- Signature generation/verification
- Message digest
- Message authentication
- Key derivation
- Key generation

The **Apple Secure Key Store Cryptographic Module**, **v9.0** is a single-chip standalone hardware cryptographic module running on a multi-chip device and provides services intended to protect data in transit and at rest.

The cryptographic services provided by the module are as follows.

- Random number generation
- Data encryption / decryption
- Message digest
- Key wrapping
- Key derivation
- Key generation

Figure 4 shows the boundary of the Apple Secure Key Store Cryptographic Module, v9.0 within the TOE.

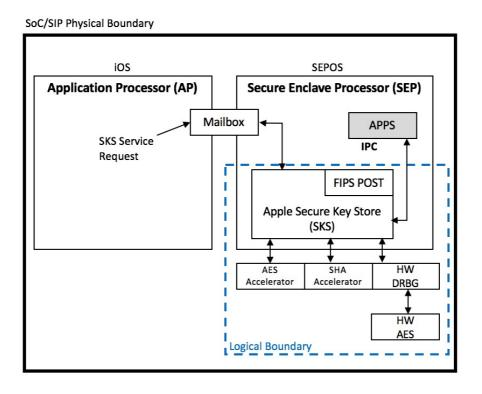


Figure 4: Block Diagram of the Apple Secure Key Store Cryptographic Module

1.5.2.2 User Data Protection

User data in files is protected using cryptographic functions, ensuring this data remains protected even if the device gets lost or is stolen. Critical data (like passcodes used by applications or application defined cryptographic keys) can be stored in the key chain, which provides additional protection. Passcode protection and encryption ensure that data-at-rest remains protected even in the case of the device being lost or stolen.

The Secure Enclave Processor (SEP), a separate CPU that executes a stand-alone operating system and has separate memory, provides protection for critical security data such as keys.

Data can also be protected such that only the application that owns the data can access it.

1.5.2.3 Identification and Authentication

Except for making emergency calls, answering calls, using the cameras, and using the flashlight, users need to authenticate using a passcode or a biometric (fingerprint or face). On power up, or after an update of iOS the user is required to use the passcode authentication mechanism.

The passcode can be configured for a minimum length, for dedicated passcode policies, and for a maximum life time. When entered, passcodes are obscured and the frequency of entering passcodes is limited as well as the number of consecutive failed attempts of entering the passcode.

The TOE also enters a locked state after a (configurable) time of user inactivity and the user is required to either enter his passcode or use biometric authentication (fingerprint or face) to unlock the TOE.

External entities connecting to the TOE via a secure protocol (Extensible Authentication Protocol Transport Layer Security (EAP-TLS), Transport Layer Security (TLS), IPsec) can be authenticated using X.509 certificates.

1.5.2.4 Security Management

The security functions listed in *Table 4: Management Functions*, can be managed either by the user or by an authorized administrator through an MDM system. This table identifies the functions that can be managed and indicates if the management can be performed by the user, by the authorized administrator, or both.

1.5.2.5 Protection of the TSF

Some of the functions the TOE implements to protect the TSF and TSF data are as follows.

- Protection of cryptographic keys—keys used for TOE internal key wrapping and for the protection of data-at-rest are not exportable. There are provisions for fast and secure wiping of key material.
- Use of memory protection and processor states to separate applications and protect the TSF from unauthorized access to TSF resources—in addition, each device includes a separate system called the "secure enclave" which is the only system that can use the Root Encryption Key (REK). The secure enclave is a separate CPU that executes a stand-alone operating system and has separate memory.
- Digital signature protection of the TSF image—all updates to the TSF need to be digitally signed.
- Software/firmware integrity self-test upon start-up—the TOE will not go operational when this test fails.
- Digital signature verification for applications
- Access to defined TSF data and TSF services only when the TOE is unlocked

1.5.2.6 TOE Access

The TSF provides functions to lock the TOE upon request and after an administratorconfigurable time of inactivity.

Access to the TOE via a wireless network is controlled by user/administrator defined policy.

1.5.2.7 Trusted Path/Channels

The TOE supports the use of the following cryptographic protocols that define a trusted channel between itself and another trusted IT product.

- IEEE 802.11-2012
- IEEE 802.1X
- EAP-TLS (1.0,1.1,1.2)
- TLS (1.2)
- IPsec
- Bluetooth (4.0, 4.2, 5.0)

1.5.2.8 Audit

The TOE provides the ability for responses to be sent from the MDM Device Agent to the MDM Server. These responses are configurable by the organization using a scripting language given in the Over-the-Air Profile Delivery and Configuration document.

1.5.3 TOE Documentation

Reference	Document Name	Location			
Device Administrator G	uidance				
[CC_GUIDE]	Apple iPad and iPhone Mobile Devices with iOS 12	https://www.niap- ccevs.org/st/st_vid10937-agd.pdf			
	Common Criteria Configuration Guide				
[IOS_CFG] (2018-09-17)	Configuration Profile Reference	https://developer.apple.com/enter prise/documentation/Configuratio			
(2010-09-17)		n-Profile-Reference.pdf			
Device User Guidance					
[iPhone_UG]	iPhone User Guide for iOS 12 (2018)	https://help.apple.com/iphone/12/			
[iPad_UG]	iPad User Guide for iOS 12 (2018)	https://help.apple.com/ipad/12/			
[PASSCODE-Help]	Use a passcode with your iPhone, iPad or iPod touch	https://support.apple.com/en- us/HT204060			
(June 8, 2018)					
Mobile Device Manager	nent				
[AConfig]	Apple Configurator Help (online guidance)	https://help.apple.com/configurato r/mac/			
[DEP_Guide]	Apple Deployment Programs Device Enrollment Program	https://www.apple.com/business/ docs/DEP_Guide.pdf			
(12-2017)	Guide				
[PM_Help]	Profile Manager Help	https://help.apple.com/profileman ager/mac/			
(2018)		agermac			
[IOS_MDM]	Mobile Device Management	https://developer.apple.com/enter			
(2018-09-17)	Protocol Reference	prise/documentation/MDM- Protocol-Reference.pdf			
Supporting Documents					
[LOGGING]	Logging	https://developer.apple.com/docu			
		mentation/os/logging?language=o bjc			
[iOSDeployRef]	iOS Deployment Reference	https://help.apple.com/deploymen t/ios/			
[IOS_LOGS]	Profiles and Logs	https://developer.apple.com/bug- reporting/profiles-and- logs/?platforms=ios			
[MDM_SETTINGS_IT]	Mobile device management settings for IT	https://help.apple.com/deploymen t/mdm/			

Reference	Document Name	Location							
[TRUST_STORE]	List of available trusted root certificates in iOS 12, macOS10.14, watchOS 5, and tvOS 12	https://support.apple.com/en- us/HT209144							
[MANAGE_CARDS]	Manage the cards that you use with Apple Pay	https://support.apple.com/en- us/HT205583							
[PAY_SETUP]	Set up Apple Pay	https://support.apple.com/en- us/HT204506							
App Developer Guidance									
[CKTSREF]	Certificate, Key, and Trust	https://developer.apple.com/docu mentation/security/certificate_key _and_trust_services							
(2018)	Services								
[KEYCHAINPG]	Keychain Services Programming	https://developer.apple.com/docu mentation/security/keychain_servi ces							
(2018)	Guide								
[IOS_SEC]	iOS Security	https://www.apple.com/business/ site/docs/iOS_Security_Guide.pdf							

1.5.4 Other References

[BT] Specification of the Bluetooth System https://www.bluetooth.com/specifications/adopted-specifications

[PP_MD_V3.1] U.S. Government Approved Protection Profile - Protection Profile for Mobile Device Fundamentals, Version 3.1 https://www.niap-ccevs.org/Profile/Info.cfm?id=417

[EP_MDM_AGENT_V3.0] U.S. Government Approved Protection Profile - Extended Package for Mobile Device Management Agents Version 3.0 https://www.niap-ccevs.org/Profile/Info.cfm?id=403

[PP_WLAN_CLI_EP_V1.0] Extended Package for WLAN Client Version 1.0 https://www.niap-ccevs.org/Profile/Info.cfm?id=386

[MOD_VPN_CLI_EP_V2.1] PP-Module for VPN Client Version 2.1 https://niap-ccevs.org/Profile/Info.cfm?PPID=419&id=419

2 Conformance Claims

2.1 CC Conformance

This [ST] is conformant to the following CC documents.

- Common Criteria for Information Technology Security Evaluations Part 1, Version 3.1, Revision 5, April 2017
- Common Criteria for Information Technology Security Evaluations Part 2, Version 3.1, Revision 5, April 2017: Part 2 extended
- Common Criteria for Information Technology Security Evaluations Part 3, Version 3.1, Revision 5, April 2017: Part 3 extended

2.2 Protection Profile (PP) Conformance

This [ST] is conformant to the following PPs.

- Protection Profile for Mobile Device Fundamentals, Version 3.1, dated 16 June, 2017 [PP_MD_V3.1] with the following extended package and PP-Modules
 - Extended Package for Mobile Device Management Agents Version 3.0, dated 21 November, 2016 [EP_MDM_AGENT_V3.0]
 - General Purpose Operating Systems Protection Profile/ Mobile Device Fundamentals Protection Profile Extended Package (EP) Wireless Local Area Network (WLAN) Clients, dated 8 February, 2016 [PP_WLAN_CLI_EP_V1.0]
 - The PP-Module for Virtual Private Network (VPN) Clients, Version 2.1, dated 5 October, 2017 [MOD_VPN_CLI_V2.1]

Note: This ST matches the use case 4 templates described in [PP_MD_V3.1] and [EP_MDM_AGENT_V3.0] and use case 1 found in MOD_VPN_CLI_V2.1]

2.2.1 Technical Decisions

The following technical decisions were listed as applicable within the PP-Group. Those that are not applicable to this evaluation are shown grayed out and also noted in the footnotes.

[PP_MD_V3.1]

[TD0371] Section F.2 [Use Case 2]¹ https://niap-ccevs.org/Documents_and_Guidance/view_td.cfm?td_id=381

[TD0369] Long-term trusted channel key material https://niap-ccevs.org/Documents_and_Guidance/view_td.cfm?td_id=379

[TD0366] Flexibility in Password Conditioning in FCS_COP.1(5) https://niap-ccevs.org/Documents_and_Guidance/view_td.cfm?td_id=376

[TD0351] Additional methods for DEK formation https://niap-ccevs.org/Documents_and_Guidance/view_td.cfm?td_id=361

[TD0347] Update of Use Case 2 in MDF PP https://niap-ccevs.org/Documents_and_Guidance/view_td.cfm?td_id=357

[TD0346] Revision of FMT_SMF_EXT.2 in MDF PP https://niap-ccevs.org/Documents_and_Guidance/view_td.cfm?td_id=356

[TD0304] Update to FCS_TLSC_EXT.1.2 https://niap-ccevs.org/Documents_and_Guidance/view_td.cfm?td_id=310

[TD0301] Updates to Administrator Management and Biometric Authentication https://niap-ccevs.org/Documents_and_Guidance/view_td.cfm?td_id=307

¹ TD0371 is not applicable in this ST

[TD0244] FCS_TLSC_EXT – TLS Client Curves Allowed https://www.niap-ccevs.org/Documents_and_Guidance/view_td.cfm?td_id=250

[EP_MDM_AGENT_V3.0]

[TD0237] FAU_GEN.1.1(2) - FMT_UNR_EXT.1 Audit Record Selection-Based https://www.niap-ccevs.org/Documents_and_Guidance/view_td.cfm?td_id=243

[PP_WLAN_CLI_EP_V1.0]

[TD0244] FCS_TLSC_EXT – TLS Client Curves Allowed https://www.niap-ccevs.org/Documents_and_Guidance/view_td.cfm?td_id=250

[TD0194] Update to audit of FTP_ITC_EXT.1/WLAN https://www.niap-ccevs.org/Documents_and_Guidance/view_td.cfm?td_id=198

[MOD_VPN_CLI_V2.1]

[TD0385] FTP_DIT_EXT.1 Assurance Activity Clarification² https://niap-ccevs.org/Documents_and_Guidance/view_td.cfm?td_id=395

[TD0373] RSA-based key establishment³ https://niap-ccevs.org/Documents_and_Guidance/view_td.cfm?td_id=383

[TD0379] Updated FCS_IPSEC_EXT.1.11 Tests for VPN Client https://www.niap-ccevs.org/Documents_and_Guidance/view_td.cfm?td_id=389

[TD0378] TOE/TOE Platform selection in FCS_IPSEC_EXT.1 SFRs https://www.niap-ccevs.org/Documents_and_Guidance/view_td.cfm?td_id=388

[TD0362] "Failure of the randomization process" audit⁴ https://www.niap-ccevs.org/Documents_and_Guidance/view_td.cfm?td_id=372

[TD0355] FCS_CKM.1/VPN for IKE authentication⁵ https://www.niap-ccevs.org/Documents_and_Guidance/view_td.cfm?td_id=365

[TD0330] Curve25519 scheme moved to optional and FFC scheme using DH Group 14 added

https://www.niap-ccevs.org/Documents_and_Guidance/view_td.cfm?td_id=336

[TD0303] IKEv1 and support for XAUTH⁶ https://www.niap-ccevs.org/Documents_and_Guidance/view_td.cfm?td_id=309

2.3 Conformance Rationale

This [ST] provides exact compliance with the PP-Group. The security problem definition, security objectives and security requirements in this [ST] are all taken from the PP-Group performing only operations defined there.

The requirements in the PP, EPs and PP-Module are assumed to represent a complete set of requirements that serve to address any interdependencies. Given that all of the appropriate functional requirements given in the PP-Group have been copied into this [ST], the dependency analysis for the requirements is assumed to be already performed by the PP-Group authors and is not reproduced in this document.

² TD0385 is not applicable in this ST

³ TD0373 is not applicable in this ST

⁴ TD0362 is not applicable in this ST

⁵ TD0355 is not applicable in this ST

⁶ TD0303 is not applicable to this ST

3 Security Problem Definition

The security problem definition has been taken from the PP-Group. It is reproduced here for the convenience of the reader.

3.1 Threats

T.EAVESDROP Network Eavesdropping (PP_MD_V3.1)

An attacker is positioned on a wireless communications channel or elsewhere on the network infrastructure. Attackers may monitor and gain access to data exchanged between the Mobile Device and other endpoints.

T.NETWORK_EAVESDROP Network Eavesdropping (EP_MDM_AGENT_V3.0)

Unauthorized entities may intercept communications between the MDM and mobile devices to monitor, gain access to, disclose, or alter remote management commands. Unauthorized entities may intercept unprotected wireless communications between the mobile device and the Enterprise to monitor, gain access to, disclose, or alter TOE data.

T.NETWORK Network Attack (PP_MD_V3.1)

An attacker is positioned on a wireless communications channel or elsewhere on the network infrastructure. Attackers may initiate communications with the Mobile Device or alter communications between the Mobile Device and other endpoints in order to compromise the Mobile Device. These attacks include malicious software update of any applications or system software on the device. These attacks also include malicious web pages or email attachments which are usually delivered to devices over the network.

T.NETWORK_ATTACK Network Attack (EP_MDM_AGENT_V3.0)

An attacker may masquerade as MDM Server and attempt to compromise the integrity of the mobile device by sending malicious management commands.

T.PHYSICAL Physical Access (PP_MD_V3.1)

An attacker, with physical access, may attempt to access user data on the Mobile Device including credentials. These physical access threats may involve attacks, which attempt to access the device through external hardware ports, impersonate the user authentication mechanisms, through its user interface, and also through direct and possibly destructive access to its storage media.

Note: Defending against device re-use after physical compromise is out of scope for this protection profile.

T.PHYSICAL_ACCESS Physical Access (EP_MDM_AGENT_V3.0)

The mobile device may be lost or stolen, and an unauthorized individual may attempt to access user data. Although these attacks are primarily directed against the mobile device platform, the MDM Agent configures features, which address this threat.

T.FLAWAPP Malicious or Flawed Application (PP_MD_V3.1)

Applications loaded onto the Mobile Device may include malicious or exploitable code. This code could be included intentionally by its developer or unknowingly by the developer, perhaps as part of a software library. Malicious apps may attempt to exfiltrate data to which they have access. They may also conduct attacks against the platform's system software which will provide them with additional privileges and the ability to conduct further malicious activities. Malicious applications may be able to control the device's sensors (GPS, cameras, and microphones) to gather intelligence about the user's surroundings even when those activities do not involve data resident or transmitted from the device. Flawed applications may give an attacker access to perform network-based or physical attacks that otherwise would have been prevented.

T.MALICIOUS_APPS Malicious and Flawed Application (EP_MDM_AGENT_V3.0)

Malicious or flawed application threats exist because apps loaded onto a mobile device may include malicious or exploitable code. An administrator of the MDM or mobile device user may inadvertently import malicious code, or an attacker may insert malicious code into the TOE, resulting in the compromise of TOE or TOE data.

T.PERSISTENT Persistent Presence (PP_MD_V3.1)

Persistent presence on a device by an attacker implies that the device has lost integrity and cannot regain it. The device has likely lost this integrity due to some other threat vector, yet the continued access by an attacker constitutes an on-going threat in itself. In this case the device and its data may be controlled by an adversary at least as well as by its legitimate owner.

T.BACKUP (EP_MDM_AGENT_V3.0)

An attacker may try to target backups of data or credentials and exfiltrate data. Since the backup is stored on either a personal computer or end user's backup repository, it's not likely enterprise would detect compromise.

T.TSF_CONFIGURATION (MOD_VPN_CLI_V2.1)

Configuring VPN tunnels is a complex and time-consuming process, and prone to errors if the interface for doing so is not well-specified or well-behaved. The inability to configure certain aspects of the interface may also lead to the mis-specification of the desired communications policy or use of cryptography that may be desired or required for a particular site. This may result in unintended weak or plaintext communications while the user thinks that their data are being protected. Other aspects of configuring the TOE or using its security mechanisms (for example, the update process) may also result in a reduction in the trustworthiness of the VPN client.

T.TSF_FAILURE (PP_WLAN_CLI_EP_V1.0)

Security mechanisms of the TOE generally build up from a primitive set of mechanisms (e.g., memory management, privileged modes of process execution) to more complex sets of mechanisms. Failure of the primitive mechanisms could lead to a compromise in more complex mechanisms, resulting in a compromise of the TSF.

T.UNAUTHORIZED ACCESS (PP_WLAN_CLI_EP_V1.0)

A user may gain unauthorized access to the TOE data and TOE executable code. A malicious user, process, or external IT entity may masquerade as an authorized entity in order to gain unauthorized access to data or TOE resources. A malicious user, process, or external IT entity may misrepresent itself as the TOE to obtain identification and authentication data.

T.UNAUTHORIZED ACCESS (MOD_VPN_CLI_V2.1)

This PP-Module does not include requirements that can protect against an insider threat. Authorized users are not considered hostile or malicious and are trusted to follow appropriate guidance. Only authorized personnel should have access to the system or device that contains the IPsec VPN client. Therefore, the primary threat agents are the unauthorized entities that try to gain access to the protected network (in cases where tunnel mode is used) or to plaintext data that traverses the public network (regardless of whether transport mode or tunnel mode is used).

The endpoint of the network communication can be both geographically and logically distant from the TOE, and can pass through a variety of other systems. These intermediate systems may be under the control of the adversary, and offer an opportunity for communications over the network to be compromised.

Plaintext communication over the network may allow critical data (such as passwords, configuration settings, and user data) to be read and/or manipulated directly by intermediate systems, leading to a compromise of the TOE or to the secured environmental system(s) that the TOE is being used to facilitate communications with. IPsec can be used to provide protection for this communication; however, there are myriad options that can be

implemented for the protocol to be compliant to the protocol specification listed in the RFC. Some of these options can have negative impacts on the security of the connection. For instance, using a weak encryption algorithm (even one that is allowed by the RFC, such as DES) can allow an adversary to read and even manipulate the data on the encrypted channel, thus circumventing countermeasures in place to prevent such attacks. Further, if the protocol is implemented with little-used or non-standard options, it may be compliant with the protocol specification but will not be able to interact with other, diverse equipment that is typically found in large enterprises.

Even though the communication path is protected, there is a possibility that the IPsec peer could be duped into thinking that a malicious third-party user or system is the TOE. For instance, a middleman could intercept a connection request to the TOE, and respond to the request as if it were the TOE. In a similar manner, the TOE could also be duped into thinking that it is establishing communications with a legitimate IPsec peer when in fact it is not. An attacker could also mount a malicious man-in-the-middle-type of attack, in which an intermediate system is compromised, and the traffic is proxied, examined, and modified by this system. This attack can even be mounted via encrypted communication channels if appropriate countermeasures are not applied. These attacks are, in part, enabled by a malicious attacker capturing network traffic (for instance, an authentication session) and "playing back" that traffic in order to fool an endpoint into thinking it was communicating with a legitimate remote entity.

T.UNAUTHORIZED_UPDATE (MOD_VPN_CLI_V2.1)

Since the most common attack vector used involves attacking unpatched versions of software containing well-known flaws, updating the VPN client is necessary to ensure that changes to threat environment are addressed. Timely application of patches ensures that the client is a "hard target", thus increasing the likelihood that product will be able to maintain and enforce its security policy. However, the updates to be applied to the product must be trustable in some manner; otherwise, an attacker can write their own "update" that instead contains malicious code of their choosing, such as a rootkit, bot, or other malware. Once this "update" is installed, the attacker then has control of the system and all of its data.

Methods of countering this threat typically involve hashes of the updates, and potentially cryptographic operations (e.g., digital signatures) on those hashes as well. However, the validity of these methods introduces additional threats. For instance, a weak hash function could result in the attacker being able to modify the legitimate update in such a way that the hash remained unchanged. For cryptographic signature schemes, there are dependencies on

1) the strength of the cryptographic algorithm used to provide the signature, and

2) the ability of the end user to verify the signature (which typically involves checking a hierarchy of digital signatures back to a root of trust (a certificate authority)).

If a cryptographic signature scheme is weak, then it may be compromised by an attacker and the end user will install a malicious update, thinking that it is legitimate. Similarly, if the root of trust can be compromised, then a strong digital signature algorithm will not stop the malicious update from being installed (the attacker will just create their own signature on the update using the compromised root of trust, and the malicious update will then be installed without detection).

T.UNDETECTED ACTIONS (PP_WLAN_CLI_EP_V1.0)

Malicious remote users or external IT entities may take actions that adversely affect the security of the TOE. These actions may remain undetected and thus their effects cannot be effectively mitigated.

T.USER_DATA_REUSE (MOD_VPN_CLI_V2.1)

Data traversing the TOE could inadvertently be sent to a different user; since these data may be sensitive, this may cause a compromise that is unacceptable. The specific threat that must be addressed concerns user data that is retained by the TOE in the course of processing network traffic that could be inadvertently re-used in sending network traffic to a user other than that intended by the sender of the original network traffic.

T.TSF_FAILURE (MOD_VPN_CLI_V2.1)

Security mechanisms of the TOE generally build up from a primitive set of mechanisms (e.g., memory management, privileged modes of process execution) to more complex sets of mechanisms. Failure of the primitive mechanisms could lead to a compromise in more complex mechanisms, resulting in a compromise of the TSF.

3.2 Assumptions

A.CONFIG (PP_MD_V3.1)

It is assumed that the TOE's security functions are configured correctly in a manner to ensure that the TOE security policies will be enforced on all applicable network traffic flowing among the attached networks.

A.TRUSTED_CONFIG (MOD_VPN_CLI_V2.1)

Personnel configuring the TOE and its operational environment will follow the applicable security configuration guidance.

A.NOTIFY (PP_MD_V3.1)

It is assumed that the mobile user will immediately notify the administrator if the Mobile Device is lost or stolen.

A.PRECAUTION (PP_MD_V3.1)

It is assumed that the mobile user exercises precautions to reduce the risk of loss or theft of the Mobile Device.

A.CONNNECTIVITY (EP_MDM_AGENT_V3.0)

The TOE relies on network connectivity to carry out its management activities. The TOE will robustly handle instances when connectivity is unavailable or unreliable.

A.MOBILE_DEVICE_PLATFORM (EP_MDM_AGENT_V3.0)

The MDM Agent relies upon Mobile platforms and hardware evaluated against the MDFPP and assured to provide policy enforcement as well as cryptographic services and data protection. The Mobile platform provides trusted updates and software integrity verification of the MDM Agent.

A.PROPER_ADMIN (EP_MDM_AGENT_V3.0)

One or more competent, trusted personnel who are not careless, willfully negligent, or hostile, are assigned and authorized as the TOE Administrators, and do so using and abiding by guidance documentation.

A.TRUSTED_ADMIN (PP_WLAN_CLI_EP_V1.0)

TOE Administrators are trusted to follow and apply all administrator guidance in a trusted manner.

A.PROPER_USER (EP_MDM_AGENT_V3.0)

Mobile device users are not willfully negligent or hostile and use the device within compliance of a reasonable Enterprise security policy.

A.NO_TOE_BYPASS (PP_WLAN_CLI_EP_V1.0)

Information cannot flow between the wireless client and the internal wired network without passing through the TOE.

A.NO_TOE_BYPASS (MOD_VPN_CLI_V2.1)

Information cannot flow onto the network to which the VPN client's host is connected without passing through the TOE.

A.PHYSICAL (MOD_VPN_CLI_V2.1)

VID: 10937

Physical security, commensurate with the value of the TOE and the data it contains, is assumed to be provided by the environment.

3.3 Organizational Security Policies

An organizational security policy (OSP) is a set of rules, practices, and procedures imposed by an organization to address its security needs. The following OSPs must be enforced by the TOE or its operational environment.

P.ADMIN (EP_MDM_AGENT_V3.0)

The configuration of the mobile device security functions must adhere to the Enterprise security policy.

P.DEVICE_ENROLL (EP_MDM_AGENT_V3.0)

A mobile device must be enrolled for a specific user by the administrator of the MDM prior to being used in the Enterprise network by the user.

P.NOTIFY (EP_MDM_AGENT_V3.0)

The mobile user must immediately notify the administrator if a mobile device is lost or stolen so that the administrator may apply remediation actions via the MDM system.

P.ACCOUNTABILITY (EP_MDM_AGENT_V3.0)

Personnel operating the TOE shall be accountable for their actions within the TOE.

4 Security Objectives

The security objectives have been taken from the PP Group. They are reproduced here for the convenience of the reader.

4.1 Security Objectives for the TOE

O.COMMS Protected Communications (PP_MD_V3.1)

To address the network eavesdropping and network attack threats described in section 3.1, concerning wireless transmission of Enterprise and user data and configuration data between the TOE and remote network entities, conformant TOEs will use a trusted communication path. The TOE will be capable of communicating using one (or more) of these standard protocols: IPsec, TLS, HTTPS, or Bluetooth. The protocols are specified by RFCs that offer a variety of implementation choices. Requirements have been imposed on some of these choices (particularly those for cryptographic primitives) to provide interoperability and resistance to cryptographic attack.

While conformant TOEs must support all of the choices specified in the ST, they may support additional algorithms and protocols. If such additional mechanisms are not evaluated, guidance must be given to the administrator to make clear the fact that they were not evaluated.

O.STORAGE Protected Storage (PP_MD_V3.1)

To address the issue of loss of confidentiality of user data in the event of loss of a Mobile Device (T.PHYSICAL), conformant TOEs will use data-at-rest protection. The TOE will be capable of encrypting data and keys stored on the device and will prevent unauthorized access to encrypted data.

O.CONFIG Mobile Device Configuration (PP_MD_V3.1)

To ensure a Mobile Device protects user and enterprise data that it may store or process, conformant TOEs will provide the capability to configure and apply security policies defined by the user and the Enterprise Administrator. If Enterprise security policies are configured these must be applied in precedence of user specified security policies.

O.AUTH Authorization and Authentication (PP_MD_V3.1)

To address the issue of loss of confidentiality of user data in the event of loss of a Mobile Device (T.PHYSICAL), users are required to enter an authentication factor to the device prior to accessing protected functionality and data. Some non-sensitive functionality (e.g., emergency calling, text notification) can be accessed prior to entering the authentication factor. The device will automatically lock following a configured period of inactivity in an attempt to ensure authorization will be required in the event of the device being lost or stolen.

Authentication of the endpoints of a trusted communication path is required for network access to ensure attacks are unable to establish unauthorized network connections to undermine the integrity of the device.

Repeated attempts by a user to authorize to the TSF will be limited or throttled to enforce a delay between unsuccessful attempts.

O.INTEGRITY Mobile Device Integrity (PP_MD_V3.1)

To ensure the integrity of the Mobile Device is maintained conformant TOEs will perform selftests to ensure the integrity of critical functionality, software/firmware and data has been maintained. The user shall be notified of any failure of these self-tests. (This will protect against the threat T.PERSISTENT.)

To address the issue of an application containing malicious or flawed code (T.FLAWAPP), the integrity of downloaded updates to software/firmware will be verified prior to installation/execution of the object on the Mobile Device. In addition, the TOE will restrict applications to only have access to the system services and data they are permitted to

interact with. The TOE will further protect against malicious applications from gaining access to data they are not authorized to access by randomizing the memory layout.

O.PRIVACY End User Privacy and Device Functionality (PP_MD_V3.1)

In a BYOD environment (use cases 3 and 4), a personally-owned mobile device is used for both personal activities and enterprise data. Enterprise management solutions may have the technical capability to monitor and enforce security policies on the device. However, the privacy of the personal activities and data must be ensured. In addition, since there are limited controls that the enterprise can enforce on the personal side, separation of personal and enterprise data is needed. This will protect against the T.FLAWAPP and T.PERSISTENT threats.

O. APPLY_POLICY (EP_MDM_AGENT_V3.0)

The TOE must facilitate configuration and enforcement of enterprise security policies on mobile devices via interaction with the mobile OS and the MDM Server. This will include the initial enrollment of the device into management, through its lifecycle including policy updates and through its possible unenrollment from management services.

O.ACCOUNTABILITY (EP_MDM_AGENT_V3.0)

The TOE must provide logging facilities which record management actions undertaken by its administrators.

O. DATA_PROTECTION_TRANSIT (EP_MDM_AGENT_V3.0)

Data exchanged between the MDM Server and the MDM Agent must be protected from being monitored, accessed, or altered.

O.AUTH_COMM (PP_WLAN_CLI_EP_V1.0)

The TOE will provide a means to ensure that it is communicating with an authorized Access Point and not some other entity pretending to be an authorized Access Point and will provide assurance to the Access Point of its identity.

O.CRYPTOGRAPHIC_FUNCTIONS (PP_WLAN_CLI_EP_V1.0)

The TOE shall provide or use cryptographic functions (i.e., encryption/decryption and digital signature operations) to maintain the confidentiality and allow for detection of modification of data that are transmitted outside the TOE and its host environment.

O.SYSTEM_MONITORING (PP_WLAN_CLI_EP_V1.0)

The TOE will provide the capability to generate audit data.

O.TOE_ADMINISTRATION (PP_WLAN_CLI_EP_V1.0)

The TOE will provide mechanisms to allow administrators to be able to configure the TOE.

O.TSF_SELF_TEST (PP_WLAN_CLI_EP_V1.0)

The TOE will provide the capability to test some subset of its security functionality to ensure it is operating properly.

O.WIRELESS_ACCESS_POINT_CONNECTION (PP_WLAN_CLI_EP_V1.0)

The TOE will provide the capability to restrict the wireless access points to which it will connect.

4.2 Security Objectives for the TOE Environment

OE.CONFIG (PP_MD_V3.1)

TOE administrators will configure the Mobile Device security functions correctly to create the intended security policy.

OE.TRUSTED_CONFIG (MOD_VPN_CLI_V2.1)

Personnel configuring the TOE and its operational environment will follow the applicable security configuration guidance.

OE.NOTIFY (PP_MD_V3.1)

The Mobile User will immediately notify the administrator if the Mobile Device is lost or stolen.

OE.PRECAUTION (PP_MD_V3.1)

The Mobile User exercises precautions to reduce the risk of loss or theft of the Mobile Device.

OE.IT_ENTERPRISE (EP_MDM_AGENT_V3.0)

The Enterprise IT infrastructure provides security for a network that is available to the TOE and mobile devices that prevents unauthorized access.

OE.MOBILE_DEVICE_PLATFORM (EP_MDM_AGENT_V3.0)

The MDM Agent relies upon the trustworthy Mobile platform and hardware to provide policy enforcement as well as cryptographic services and data protection. The Mobile platform provides trusted updates and software integrity verification of the MDM Agent.

OE.DATA_PROPER_ADMIN (EP_MDM_AGENT_V3.0)

TOE Administrators are trusted to follow and apply all administrator guidance in a trusted manner.

OE.TRUSTED_ADMIN (PP_WLAN_CLI_EP_V1.0)

TOE Administrators are trusted to follow and apply all administrator guidance in a trusted manner.

OE.DATA_PROPER_USER (EP_MDM_AGENT_V3.0)

Users of the mobile device are trained to securely use the mobile device and apply all guidance in a trusted manner.

OE.WIRELESS_NETWORK (EP_MDM_AGENT_V3.0)

A wireless network will be available to the mobile devices.

OE.NO_TOE_BYPASS (PP_WLAN_CLI_EP_V1.0)

Information cannot flow between external and internal networks located in different enclaves without passing through the TOE.

OE.NO_TOE_BYPASS (MOD_VPN_CLI_V2.1)

Information cannot flow onto the network to which the VPN client's host is connected without passing through the TOE.

OE.PHYSICAL (MOD_VPN_CLI_V2.1)

Physical security, commensurate with the value of the TOE and the data it contains, is assumed to be provided by the environment.

5 Extended Components Definition

The Security Target draws upon the extended components implicitly defined in the PP Group.

6 Security Functional Requirements

This chapter describes the Security Functional Requirements (SFRs) for the TOE. The SFRs have been taken from the PP-Group with appropriate selections, assignments and refinements being applied.

For each SFR, the source is indicated in brackets, thus:

{MDF} – The component can be found in [PP_MD_V3.1],

{AGENT} – The component can be found in [PP_MD_AGENT_V3.0]

{WLAN} – The component can be found in [PP_WLAN_CLI_EP_V1.0]

{VPN} – The component can be found in [MOD_VPN_CLI_V2.1]

Selections and assignment operations performed as required by the PP and EPs are marked in **bold**.

This Security Target (ST) does not identify selections or assignments already applied in the PPs, PP-Modules and EPs.

6.1 Security Audit (FAU)

Agent Alerts (FAU_ALT)

FAU_ALT_EXT.2 Extended: Agent Alerts

FAU_ALT_EXT.2.1 {AGENT}

The MDM Agent shall provide an alert via the trusted channel to the MDM Server in the event of any of the following:

- successful application of policies to a mobile device;
- receiving periodic reachability events;
- no other events

FAU_ALT_EXT.2.2 {AGENT}

The MDM Agent shall queue alerts if the trusted channel is not available.

Audit Data Generation (FAU_GEN)

FAU_GEN.1(1) Audit Data Generation

FAU_GEN.1.1(1) {MDF}

The TSF shall be able to generate an audit record of the following auditable events:

- 1) Start-up and shutdown of the audit functions;
- 2) All auditable events for the not selected level of audit;
- 3) All administrative actions;
- 4) Start-up and shutdown of the Rich OS;
- 5) Insertion or removal of removable media;
- 6) Specifically defined auditable events in Table 1;
- 7) No other auditable events derived from this profile.
- 8) No additional auditable events.

Note: For this element, Table 1 refers to Table 1 in [PP_MD_V3.1].

Table 2: Combined mandatory auditable events from [PP_MD_V3.1] and [PP_WLAN_CLI_EP_V1.0], below, presents the information given in Table 1 of [PP_MD_V3.1] combined with Table 2 of [PP_WLAN_CLI_EP_V1.0] as instructed in [PP_WLAN_CLI_EP_V1.0].

		VID: 10937
Requirement	Auditable Events	Additional Audit Record Contents
FAU_GEN.1	None	
FAU_GEN.1/WLAN	None	
FAU_STG.1	None	
FAU_STG.4	None	
FCS_CKM_EXT.1	None	No additional information
FCS_CKM_EXT.2	None	
FCS_CKM_EXT.3	None	
FCS_CKM_EXT.4	None	
FCS_CKM_EXT.4	None	
FCS_CKM_EXT.5	None	No additional information
FCS_CKM_EXT.6	None	
FCS_CKM.1	None	No additional information
FCS_CKM.1/WLAN	None	
FCS_CKM.2(*)	None	
FCS_CKM.2/WLAN	None	
FCS_COP.1(*)	None	
FCS IV EXT.1	None	
FCS_SRV_EXT.1	None	
FCS STG EXT.1	Import or destruction of	Identity of key. Role and identity of
	key	requestor
	No other events	'
FCS_STG_EXT.2	None	
FCS STG EXT.3	Failure to verify integrity	Identity of key being verified
	of stored key	
FCS_TLSC_EXT.1	Failure to establish an	Reason for failure.
	EAP-TLS session	Non-TOE endpoint connection
	Establishment/terminati	'
	on of an EAP-TLS	
	session	
FDP_DAR_EXT.1	Failure to	No additional information
	encrypt/decrypt data	
FDP_DAR_EXT.2	Failure to	No additional information
	encrypt/decrypt data	
FDP_IFC_EXT.1	None	No additional information
FDP_STG_EXT.1	Addition or removal of	Subject name of certificate
	certificate from Trust	
	Anchor Database	
FIA_PAE_EXT.1	None	
FIA_PMG_EXT.1	None	
FIA_TRT_EXT.1	None	
FIA_UAU_EXT.1	None	
FIA_UAU.5	None	
FIA_UAU.7	None	
FIA_X509_EXT.1	Failure to validate	Reason for failure of validation
	x.509v3 certificate	
FMT_MOF_EXT.1	None	
FMT_SMF_EXT.1/WLAN	None	
FMT_UNR_EXT.1	None	No additional information
(Note: TD0237 is applicable		
here)		
FPT_AEX_EXT.1	None	
FPT_AEX_EXT.2	None	
FPT_AEX_EXT.3	None	
FPT_JTA_EXT.1	None	
FPT_JTA_EXT.1	None	

uditable Events	Additional Audit Record	
	Contents	
one		
one		
one	No additional information.	
one		
itiation of self-test	None	
ailure of self-test		
tart-up of TOE	No additional information	
one	No additional information	
xecution of this set of	No additional information	
SF self-tests.		
lone		
one		
one		
one		
Il attempts to connect	Identity of access point being	
access points	connected to as well as success	
-	and failures (including reason for	
	failure)	
Il attempts to establish	Identification of the non-TOE	
trusted channel	endpoint of the channel	
	one one one itiation of self-test ailure of self-test art-up of TOE one kecution of this set of SF self-tests. lone one one one one one one one l attempts to connect access points	

Table 2: Combined mandatory auditable events from [PP_MD_V3.1] and [PP_WLAN_CLI_EP_V1.0]

FAU_GEN.1.2(1) {MDF}

The TSF shall record within each audit record at least the following information:

- 1) Date and time of the event;
- 2) type of event;
- 3) subject identity;
- 4) the outcome (success or failure) of the event;
- 5) additional information in Table 1;
- 6) no additional information.

Note: For this element, Table 1 refers to Table 1 in [PP_MD_V3.1].

Table 2: Combined mandatory auditable events from [PP_MD_V3.1] and [PP_WLAN_CLI_EP_V1.0], above, presents the information given in Table 1 of [PP_MD_V3.1] combined with Table 2 of [PP_WLAN_CLI_EP_V1.0] as instructed in [PP_WLAN_CLI_EP_V1.0].

FAU_GEN.1(2) Audit Data Generation

FAU_GEN.1.1(2) {AGENT}

The MDM Agent shall be able to generate an MDM Agent audit record of the following auditable events:

- startup and shutdown of the MDM Agent,
- change in MDM policy,
- any modification commanded by the MDM Server,
- specifically defined auditable events listed in Table 1,
- no other events.

⁷ "Detection of modification of channel data" was removed by TD0194

Note: For this element, Table 1 refers to Table 1 in [EP_MDM_AGENT_V3.0].

Table 3: Auditable events from [EP_MDM_AGENT_V3.0] in this ST presents the same information given in Table 1 of [EP_MDM_AGENT_V3.0].] for the convenience of the reader.

Requirement	Auditable Events	Additional Audit Record Contents
FAU_ALT_EXT.2	Type of alert	No additional information
FAU_GEN.1	None	N/A
FAU_SEL.1	All modifications to the audit configuration that occur while the audit collection functions are operating.	No additional information
FAU_STG_EXT.4 FCS_STG_EXT.1(1)	None	N/A
FCS_TLSC_EXT.1	Failure to establish a TLS session	Reason for failure.
	Failure to verify presented identifier	Presented identifier and reference identifier
	Establishment/termination of a TLS session	Non-TOE endpoint of connection
FIA_ENR_EXT.2	Enrollment in management	Reference identifier of MDM Server
FMT_UNR_EXT.1 ⁸	None	No additional information
FMT_POL_EXT.2	Failure of policy validation	Reason for failure of validation
FMT_SMF_EXT.3	Success or failure of function	No additional information
FTP_ITC_EXT.1(2) FTP_ITT_EXT.1	Initiation and termination of trusted channel	Trusted channel protocol. Non-TOE endpoint of connection

Table 3: Auditable events from [EP_MDM_AGENT_V3.0]

FAU_GEN.1.2(2) {AGENT}

The **TSF** shall record within each MDM Agent audit record at least the following information:

- date and time of the event,
- type of event,
- subject identity,
- (if relevant) the outcome (success or failure) of the event,
- additional information in Table 1;
- no other relevant audit information.

Note: For this element, Table 1 refers to Table 1 in [EP_MDM_AGENT_V3.0].

Table 3: Auditable events from [EP_MDM_AGENT_V3.0], above, presents the same information given in Table 1 of [EP_MDM_AGENT_V3.0].] for the convenience of the reader.

⁸ Please see TD0237 which is applicable here.

Security Audit Event Selection (FAU_SEL)

FAU_SEL.1(2) Security Audit Event Selection

FAU_SEL.1.1(2) {AGENT}

The TSF shall be able to select the set of events to be audited from the set of all auditable events based on the following attributes:

- event type;
- success of auditable security events;
- failure of auditable security events; and
- none.

Security Audit Event Storage (FAU_STG)

FAU_STG.1 Audit Storage Protection

FAU_STG.1.1 {MDF}

The TSF shall protect the stored audit records in the audit trail from unauthorized deletion.

FAU_STG.1.2 {MDF}

The TSF shall be able to prevent unauthorized modifications to the stored audit records in the audit trail.

FAU_STG.4 Prevention of Audit Data Loss

FAU_STG.4.1 {MDF}

The TSF shall overwrite the oldest stored audit records if the audit trail is full.

6.2 Cryptographic Support (FCS)

Cryptographic Key Management (FCS_CKM)

FCS_CKM.1(1) Cryptographic Key Generation

FCS_CKM.1.1(1) {MDF} {VPN} {AGENT}

The TSF shall generate asymmetric cryptographic keys in accordance with a specified cryptographic key generation algorithm

- RSA schemes using cryptographic key sizes of 2048-bit or greater that meet FIPS PUB 186-4, "Digital Signature Standard (DSS)", Appendix B.3;
- ECC schemes using
 - "NIST curves" P-384 and P-256 that meet the following: FIPS PUB 186-4, "Digital Signature Standard (DSS)", Appendix B.4,
 - Curve25519 schemes that meet the following: [RFC7748]
- FFC schemes using cryptographic key sizes of 2048-bit or greater that meet the following: FIPS PUB 186-4, "Digital Signature Standard (DSS)", Appendix B.1;

FCS_CKM.1/WLAN Cryptographic Key Generation (Symmetric Keys for WPA2 Connections)

FCS_CKM.1.1/WLAN {WLAN}

The TSF shall generate symmetric cryptographic keys in accordance with a specified cryptographic key generation algorithm PRF-384 and **no other** and specified cryptographic key sizes 128 bits and **no other key sizes** using a Random Bit Generator as specified in FCS_RBG_EXT.1 that meet the following: IEE 802.11-2012 and **no other standards**.

FCS_CKM.1/VPN VPN Cryptographic Key Generation (IKE)

FCS_CKM.1.1/VPN {VPN}⁹

The **VPN Client** shall generate asymmetric cryptographic keys used for IKE peer authentication in accordance with:

- FIPS PUB 186-4, "Digital Signature Standard (DSS)", Appendix B.3 for RSA schemes;
- FIPS PUB 186-4, "Digital Signature Standard (DSS)", Appendix B.4 for ECDSA schemes and implementing "NIST curves", P-256, P-384 and no other curves]

and specified cryptographic key sizes equivalent to, or greater than, a symmetric key strength of 112 bits.

FCS_CKM.2(1) Cryptographic Key Establishment

FCS_CKM.2.1(1) {MDF} {VPN} {AGENT}

The TSF shall perform cryptographic key establishment in accordance with a specified cryptographic key establishment method:

 RSA-based key establishment schemes that meets the following: NIST Special Publication 800-56B, "Recommendation for Pair-Wise Key Establishment Schemes Using Integer Factorization Cryptography";

⁹ TD0330 is applicable to this SFR

and:

- Elliptic curve-based key establishment schemes that meets the following:

 NIST Special Publication 800-56A, "Recommendation for Pair-Wise Key Establishment Schemes Using Discrete Logarithm Cryptography."
- Finite field-based key establishment schemes that meets the following: NIST Special Publication 800-56A, "Recommendation for Pair-Wise Key Establishment Schemes Using Discrete Logarithm Cryptography".

FCS_CKM.2(2) Cryptographic Key Establishment (While device is locked)

FCS_CKM.2.1(2) {MDF}

The TSF shall perform cryptographic key establishment in accordance with a specified cryptographic key establishment method:

Elliptic curve-based key establishment schemes that meets the following: RFC 7748, "Elliptic Curves for Security".

for the purposes of encrypting sensitive data received while the device is locked.

FCS_CKM.2/WLAN WLAN Cryptographic Key Distribution (GTK)

FCS_CKM.2.1/WLAN {WLAN}

The TSF shall decrypt Group Temporal Key in accordance with a specified cryptographic key distribution method **AES Key Wrap in an EAPOL-Key frame** that meets the following: RFC 3394 for AES Key Wrap, 802.11-2012 for the packet format and timing considerations and does not expose the cryptographic keys.

FCS_CKM_EXT.1 Extended: Cryptographic Key Support (REK)

FCS_CKM_EXT.1.1 {MDF}

The TSF shall support mutable hardware REK(s) with a symmetric key of strength 256 bits.

FCS_CKM_EXT.1.2 {MDF}

Each REK shall be hardware-isolated from Rich OS on the TSF in runtime.

FCS_CKM_EXT.1.3 {MDF}

Each REK shall be generated by a RBG in accordance with FCS_RBG_EXT.1.

FCS_CKM_EXT.2 Extended: Cryptographic Key Random Generation

FCS_CKM_EXT.2.1 {MDF}¹⁰

All DEKs shall be **randomly generated** with entropy corresponding to the security strength of AES key sizes of **256** bits.

FCS_CKM_EXT.3 Extended: Cryptographic Key Generation

FCS_CKM_EXT.3.1 {MDF}

The TSF shall use **symmetric KEKs of 128 bit, 256-bit** security strength corresponding to at least the security strength of the keys encrypted by the KEK.

¹⁰ TD0351 is applicable to this SFR

FCS_CKM_EXT.3.2 {MDF}¹¹

The TSF shall generate all KEKs using one or more of the following methods:

- a) derive the KEK from a Password Authentication Factor using according to FCS_COP.1.1(5) and
- b) generate the KEK using an RBG that meets this profile (as specified in FCS_RBG_EXT.1).
- combine the KEK from other KEKs in a way that preserves the effective entropy of each factor by concatenating the keys and use a KDF (as described in SP 800-56c), encrypting one key with another.

Note: The random number generator on the main device is used.

FCS_CKM_EXT.4 Extended: Key Destruction

FCS_CKM_EXT.4.1 {MDF} {VPN} {WLAN} {AGENT}

The TSF shall destroy cryptographic keys in accordance with the specified cryptographic key destruction methods:

- by clearing the KEK encrypting the target key,
- in accordance with the following rules:
 - For volatile memory, the destruction shall be executed by a single direct overwrite **consisting of zeroes**.
 - For non-volatile EEPROM, the destruction shall be executed by a single direct overwrite consisting of a pseudo random pattern using the TSF's RBG (as specified in FCS_RBG_EXT.1), followed by a read-verify.
 - For non-volatile flash memory that is not wear-leveled, the destruction shall be executed by a block erase that erases the reference to memory that stores data as well as the data itself.
 - For non-volatile flash memory that is wear-leveled, the destruction shall be executed **by a block erase**.
 - For non-volatile memory other than EEPROM and flash, the destruction shall be executed by a single direct overwrite with a random pattern that is changed before each write.

FCS_CKM_EXT.4.2 {MDF} {VPN}

The TSF shall destroy all plaintext keying material and critical security parameters when no longer needed.

FCS_CKM_EXT.5 Extended: TSF Wipe

FCS_CKM_EXT.5.1 {MDF}

The TSF shall wipe all protected data by:

• Cryptographically erasing the encrypted DEKs and/or the KEKs in non-volatile memory by following the requirements in FCS_CKM_EXT.4.1.

FCS_CKM_EXT.5.2 {MDF}

The TSF shall perform a power cycle on conclusion of the wipe procedure.

FCS_CKM_EXT.6 Extended: Salt Generation

FCS_CKM_EXT.6.1 {MDF}

¹¹ TD0366 is applicable to this SFR

The TSF shall generate all salts using a RBG that meets FCS_RBG_EXT.1.

Note: the salt is generated using the random number generator implemented in the secure enclave, which like the one implemented in the main device, satisfies the requirements of FCS_RBG_EXT.1. A proprietary Entropy Assessment Report (EAR) has been provided to NIAP that gives details of both random number generators.

FCS_CKM_EXT.7 Extended: Cryptographic Key Support (REK)

FCS_CKM_EXT.7.1 {MDF}

A REK shall not be able to be read from or exported from the hardware.

Note: FCS_CKM_EXT.7.1 is included as required by Annex B of the Protection Profile, since "mutable hardware" is included in FCS_CKM_EXT.1.1 {MDF}.

Cryptographic Operations (FCS_COP)

FCS_COP.1(1) Confidentiality Algorithms

FCS_COP.1.1(1) {MDF} {VPN} {AGENT} {WLAN}

The TSF shall perform encryption/decryption in accordance with a specified cryptographic algorithm

- AES-CBC (as defined in FIPS PUB 197, and NIST SP 800-38A) mode,
- AES-CCMP (as defined in FIPS PUB 197, NIST SP 800-38C and IEEE 802.11-2012), and
- AES-XTS (as defined in NIST SP 800-38E) mode,
- AES Key Wrap (KW) (as defined in NIST SP 800-38F),
- AES-GCM (as defined in NIST SP 800-38D),
- AES-CCM (as defined in NIST SP 800-38C),

and cryptographic key sizes 128-bit key sizes and 256-bit key sizes.

FCS_COP.1(2) Hashing Algorithms

FCS_COP.1.1(2) {MDF} {VPN} {AGENT} {WLAN}

The TSF shall perform cryptographic hashing in accordance with a specified cryptographic algorithm SHA-1 and SHA-256, SHA-384, SHA-512 and message digest sizes 160 and 256, 384, 512 bits that meet the following: FIPS Pub 180-4.

FCS_COP.1(3) Signature Algorithms

FCS_COP.1.1(3) {MDF} {VPN} {AGENT} {WLAN}

The TSF shall perform cryptographic signature services (generation and verification) in accordance with a specified cryptographic algorithm

• RSA schemes using cryptographic key sizes of 2048-bit or greater that meet the following: FIPS PUB 186-4, "Digital Signature Standard (DSS)", Section 4

and:

• ECDSA schemes using "NIST curves" P-384 and P-256 that meet the following: FIPS PUB 186-4, "Digital Signature Standard (DSS)", Section 5.

FCS_COP.1(4) Keyed Hash Algorithms

FCS_COP.1.1(4) {MDF} {VPN} {AGENT} {WLAN}

The TSF shall perform keyed-hash message authentication in accordance with a specified cryptographic algorithm HMAC-SHA-1 and HMAC-SHA-256, HMAC-SHA-384, HMAC-SHA-512 and cryptographic key sizes 400-1120 bits and message digest sizes 160 and 256, 384, 512 bits that meet the following: FIPS Pub 198-1, "The Keyed-Hash Message Authentication Code, and FIPS Pub 180-4, "Secure Hash Standard".

FCS_COP.1(5) Password-Based Key Derivation Functions

FCS_COP.1.1(5) {MDF} {AGENT} {WLAN}¹²

¹² TD0366 is applicable to this SFR.

The TSF shall perform conditioning in accordance with a specified cryptographic algorithm HMAC-SHA-256 using a salt, and PBKDF2 with <u>a minimum of 50,000</u> iterations, no other functions and output cryptographic key sizes 128, 256 that meet the following: NIST SP 800-132.

Note: The number of iterations is calibrated to take at least 100 to 150 milliseconds and is a minimum of 50,000. The number of iterations may be greater in some devices.

HTTPS Protocol (FCS_HTTPS)

FCS_HTTPS_EXT.1 Extended: HTTPS Protocol

FCS_HTTPS_EXT.1.1 {MDF} {AGENT}

The TSF shall implement the HTTPS protocol that complies with RFC 2818.

FCS_HTTPS_EXT.1.2 {MDF} {AGENT}

The TSF shall implement HTTPS using TLS (FCS_TLSC_EXT.1).

FCS_HTTPS_EXT.1.3 {MDF} {AGENT}

The TSF shall notify the application and **not establish the connection** if the peer certificate is deemed invalid.

IPsec Protocol (FCS_IPSEC)

FCS_IPSEC_EXT.1 Extended: IPsec

FCS_IPSEC_EXT.1.1 {VPN}

The **TOE** shall implement the IPsec architecture as specified in RFC 4301.

FCS_IPSEC_EXT.1.2 {VPN}

The **TOE** shall implement **tunnel mode**.

FCS_IPSEC_EXT.1.3 {VPN}

The **TOE** shall have a nominal, final entry in the SPD that matches anything that is otherwise unmatched, and discards it.

FCS_IPSEC_EXT.1.4 {VPN}

The **TOE** shall implement the IPsec protocol ESP as defined by RFC 4303 using the cryptographic algorithms AES-GCM-128, AES-GCM-256 as specified in RFC 4106, **AES-CBC-128**, **AES-CBC-256** (both specified by RFC 3602) together with a Secure Hash Algorithm (SHA)-based HMAC, no other algorithms.

FCS_IPSEC_EXT.1.5 {VPN}

The **TOE** shall implement the protocol:

• IKEv2 as defined in RFCs 7296 (with mandatory support for NAT traversal as specified in section 2.23), 4307, and no other RFCs for hash functions.

FCS_IPSEC_EXT.1.6 {VPN}

The **TOE** shall ensure the encrypted payload in the **IKEv2** protocol uses the cryptographic algorithms AES-CBC-128, AES-CBC-256 as specified in RFC 6379 and **AES-GCM-128**.

FCS_IPSEC_EXT.1.7 {VPN}

The *TOE* shall ensure that *IKEv2 SA lifetimes can be configured by an Administrator based on length of time*. If length of time is used, it must include at least one option that is 24 hours or less for Phase 1 SAs and 8 hours or less for Phase 2 SAs.

FCS_IPSEC_EXT.1.8 {VPN}

The *TOE* shall ensure that all IKE protocols implement DH groups 14 (2048-bit MODP), 19 (256-bit Random ECP), 20 (384-bit Random ECP), and **5 (1536-bit MODP), 15 (3072-bit MODP).**

FCS_IPSEC_EXT.1.9 {VPN}

The **TOE** shall generate the secret value x used in the IKE Diffie-Hellman key exchange ("x" in gx mod p) using the random bit generator specified in FCS_RBG_EXT.1 and having a length of at least **224,256 or 384** bits.

FCS_IPSEC_EXT.1.10 {VPN}

The *TOE* shall generate nonces used in IKE exchanges in a manner such that the probability that a specific nonce value will be repeated during the life a specific IPsec SA is less than 1 in $2^{\Lambda 112,128, \text{ or } 192}$ bits

FCS_IPSEC_EXT.1.11 {VPN}¹³

The *TOE* shall ensure that all IKE protocols perform peer authentication using a *RSA*, *ECDSA* that use X.509v3 certificates that conform to RFC 4945 and **no other method**.

FCS_IPSEC_EXT.1.12 {VPN}¹⁴

The *TOE* shall not establish an SA if **the Distinguished Name (DN)** and **CN matching the full qualified domain name** contained in a certificate does not match the expected value(s) for the entity attempting to establish a connection.

FCS_IPSEC_EXT.1.13 {VPN}¹⁵

The *TOE* shall not establish an SA if the presented identifier does not match the configured reference identifier of the peer.

FCS_IPSEC_EXT.1.14 {VPN}

The **TOE** shall be able to ensure by default that the strength of the symmetric algorithm (in terms of the number of bits in the key) negotiated to protect the **IKEv2 IKE_SA** connection is greater than or equal to the strength of the symmetric algorithm (in terms of the number of bits in the key) negotiated to protect the **IKEv2 CHILD_SA** connection.

Initialization Vector Generation (FCS_IV)

FCS_IV_EXT.1 Extended: Initialization Vector Generation

FCS_IV_EXT.1.1 {MDF}

The TSF shall generate IVs in accordance with Table 11: References and IV Requirements for NIST-approved Cipher Modes.

Note: The referenced Table 11 is found in [PP_MD_V3.1].

¹³ TD0379 is applicable to this element

¹⁴ TD0378 is applicable to this element.

¹⁵ TD0378 is applicable to this element.

Random Bit Generation (FCS_RBG)

FCS_RBG_EXT.1(Kernel and User space) Extended: Cryptographic Operation (Random Bit Generation)

FCS_RBG_EXT.1.1(Kernel and User space) {MDF} {VPN} {WLAN} {AGENT}

The TSF shall perform all deterministic random bit generation services in accordance with NIST Special Publication 800-90A using **CTR_DRBG (AES)**.

FCS_RBG_EXT.1.2(Kernel and User space) {MDF} {VPN} {WLAN} {AGENT}

The deterministic RBG shall be seeded by an entropy source that accumulates entropy from a **software-based noise source** with a minimum of **256 bits** of entropy at least equal to the greatest security strength (according to NIST SP 800-57) of the keys and hashes that it will generate.

FCS_RBG_EXT.1.3(Kernel and User space) {MDF} {VPN} {WLAN} {AGENT}

The TSF shall be capable of providing output of the RBG to applications running on the TSF that request random bits.

FCS_RBG_EXT.1(SEP) Extended: Cryptographic Operation (Random Bit Generation)

FCS_RBG_EXT.1.1(SEP) {MDF} {VPN} {WLAN} {AGENT}

The TSF shall perform all deterministic random bit generation services in accordance with NIST Special Publication 800-90A using **CTR_DRBG (AES)**.

FCS_RBG_EXT.1.2(SEP) {MDF} {VPN} {WLAN} {AGENT}

The deterministic RBG shall be seeded by an entropy source that accumulates entropy from a software-based noise source with a minimum of **128 bits** of entropy at least equal to the greatest security strength (according to NIST SP 800-57) of the keys and hashes that it will generate.

FCS_RBG_EXT.1.3(SEP) {MDF} {VPN} {WLAN} {AGENT}

The TSF shall be capable of providing output of the RBG to applications running on the TSF that request random bits.

Cryptographic Algorithm Services (FCS_SRV)

FCS_SRV_EXT.1 Extended: Cryptographic Algorithm Services

FCS_SRV_EXT.1.1 {MDF}

The TSF shall provide a mechanism for applications to request the TSF to perform the following cryptographic operations:

- All mandatory and selected algorithms with the exception of ECC over curve 25519-based algorithms in FCS_CKM.2(2)
- The following algorithms in FCS_COP.1(1): AES-CBC
- All mandatory and selected algorithms in FCS_COP.1(3)
- All mandatory and selected algorithms in FCS_COP.1(2)
- All mandatory and selected algorithms in FCS_COP.1(4)
- No other cryptographic operations

Cryptographic Key Storage (FCS_STG)

FCS_STG_EXT.1 Extended: Secure Key Storage

FCS_STG_EXT.1.1 {MDF}

The TSF shall provide **software-based** secure key storage for asymmetric private keys and **symmetric keys, persistent secrets**.

FCS_STG_EXT.1.2 {MDF}

The TSF shall be capable of importing keys/secrets into the secure key storage upon request of **the administrator** and **applications running on the TSF**.

FCS_STG_EXT.1.3 {MDF}

The TSF shall be capable of destroying keys/secrets in the secure key storage upon request of **the administrator**.

FCS_STG_EXT.1.4 {MDF}

The TSF shall have the capability to allow only the application that imported the key/secret the use of the key/secret. Exceptions may only be explicitly authorized by **a common application developer**.

FCS_STG_EXT.1.5 {MDF}

The TSF shall allow only the application that imported the key/secret to request that the key/secret be destroyed. Exceptions may only be explicitly authorized by **a common application developer**.

FCS_STG_EXT.2 Extended: Encrypted Cryptographic Key Storage¹⁶

FCS_STG_EXT.2.1 {MDF} {VPN}

The TSF shall encrypt all DEKs, KEKs, **WPA2 (PSKs), IPsec (client certificates) and Bluetooth keys**. and all software-based key storage by KEKs that are

- 1) Protected by the REK with
 - a. encryption by a KEK chaining from a REK,
- Protected by the REK and the password with
 b. encryption by a KEK chaining to a REK and the password-derived or biometric unlocked KEK.

FCS_STG_EXT.2.2 {MDF} {VPN}

DEKs, KEKs, **WPA2 (PSKs), IPsec (client certificates) and Bluetooth keys**, and **all software-based key storage** shall be encrypted using one of the following methods:

• using AES in the Key Wrap (KW) mode.

FCS_STG_EXT.3 Extended: Integrity of Encrypted Key Storage¹⁷

FCS_STG_EXT.3.1 {MDF}

The TSF shall protect the integrity of any encrypted DEKs and KEKs, **WPA2 (PSKs), IPsec** (client certificates) and Bluetooth keys by an immediate application of the key for

¹⁶ TD0369 is applicable to this SFR

¹⁷ TD0369 is applicable to this SFR

decrypting the protected data followed by a successful verification of the decrypted data with a previously known information.

FCS_STG_EXT.3.2 {MDF}

The TSF shall verify the integrity of the **MAC** of the stored key prior to use of the key.

FCS_STG_EXT.4 Extended: Cryptographic Key Storage

FCS_STG_EXT.4.1 {AGENT}

The MDM Agent shall use the platform provided key storage for all persistent secret and private keys.

TLS Client Protocol (FCS_TLSC)

FCS_TLSC_EXT.1 Extended: TLS Protocol

FCS_TLSC_EXT.1.1 {MDF} {AGENT}

The TSF shall implement TLS 1.2 (RFC 5246) supporting the following ciphersuites:

- Mandatory Ciphersuites:
 - TLS_RSA_WITH_AES_128_CBC_SHA256 as defined in RFC 5246
 - TLS_RSA_WITH_AES_256_CBC_SHA256 as defined in RFC 5246
- Optional Ciphersuites:
 - TLS_ECDHE_ECDSA_WITH_AES_128_CBC_SHA256 as defined in RFC 5289
 - TLS_ECDHE_ECDSA_WITH_AES_256_CBC_SHA384 as defined in RFC 5289
 - TLS_ECDHE_ECDSA_WITH_AES_128_GCM_SHA256 as defined in RFC 5289
 - TLS_ECDHE_ECDSA_WITH_AES_256_GCM_SHA384 as defined in RFC 5289

FCS_TLSC_EXT.1.2 {MDF}¹⁸ {AGENT}

The TSF shall verify that the presented identifier matches the reference identifier according to RFC 6125.

FCS_TLSC_EXT.1.3 {MDF} {AGENT}

The TSF shall not establish a trusted channel if the peer certificate is invalid.

FCS_TLSC_EXT.1.4 {MDF}¹⁹ {AGENT}

The TSF shall support mutual authentication using X.509v3 certificates.

FCS_TLSC_EXT.1/WLAN Extended: Extensible Authentication Protocol-Transport Layer Security (EAP-TLS)

FCS_TLSC_EXT.1.1 {WLAN}

The TSF shall implement TLS 1.0 and **TLS 1.1 (RFC4346), TLS 1.2 (RFC 5246)** in support of the EAP-TLS protocol as specified in RFC 5216 supporting the following ciphersuites:

¹⁸ TD0304 is applicable to the assurance activities for this SFR

¹⁹ TD0305 is applicable to the assurance activities for this SFR

- Mandatory Ciphersuites in accordance with RFC 5246:
 TLS_RSA_WITH_AES_128_CBC_SHA as defined in RFC 5246
- Optional Ciphersuites:
 - TLS_RSA_WITH_AES_256_CBC_SHA as defined in RFC 5246
 - TLS_RSA_WITH_AES_128_CBC_SHA256 as defined in RFC 5246
 - TLS RSA WITH AES 256 CBC SHA256 as defined in RFC 5246

FCS_TLSC_EXT.1.2 {WLAN}

The TSF shall generate random values used in the EAP-TLS exchange using the RBG specified in FCS_RBG_EXT.1.

FCS_TLSC_EXT.1.3 {WLAN}

The TSF shall use X509 v3 certificates as specified in FIA_X509_EXT.1

FCS_TLSC_EXT.1.4 {WLAN}

The TSF shall verify that the server certificate presented includes the Server Authentication purpose (id-kp 1 with OID 1.3.6.1.5.5.7.3.1) in the extendedKeyUsage field.

FCS_TLSC_EXT.1.5 {WLAN}

The TSF shall allow an authorized administrator to configure the list of CAs that are allowed to sign authentication server certificates that are accepted by the TOE.

FCS_TLSC_EXT.1.6 {WLAN}

The TSF shall allow an authorized administrator to configure the list of algorithm suites that may be proposed and accepted during the EAP-TLS exchanges.

FCS_TLSC_EXT.2 Extended: TLS Protocol

FCS_TLSC_EXT.2.1 {MDF}²⁰

The TSF shall present the Supported Elliptic Curves Extension in the Client Hello handshake message with the following NIST curves: **secp256r1**, **secp384r1**.

²⁰ TD0244 isapplicable to this element.

6.3 User Data Protection (FDP)

Access Control (FDP_ACF)

FDP_ACF_EXT.1 Extended: Security Access Control

FDP_ACF_EXT.1.1 {MDF}

The TSF shall provide a mechanism to restrict the system services that are accessible to an application.

FDP_ACF_EXT.1.2 {MDF}

The TSF shall provide an access control policy that prevents **application** from accessing **all** data stored by other **application**. Exceptions may only be explicitly authorized for such sharing by **a common application developer**.

Data-At-Rest Protection (FDP_DAR)

FDP_DAR_EXT.1 Extended: Protected Data Encryption

FDP_DAR_EXT.1.1 {MDF}

Encryption shall cover all protected data.

FDP_DAR_EXT.1.2 {MDF}

Encryption shall be performed using DEKs with AES in the CBC mode with key size 256 bits.

FDP_DAR_EXT.2 Extended: Sensitive Data Encryption

FDP_DAR_EXT.2.1 {MDF}

The TSF shall provide a mechanism for applications to mark data and keys as sensitive.

FDP_DAR_EXT.2.2 {MDF}

The TSF shall use an asymmetric key scheme to encrypt and store sensitive data received while the product is locked.

FDP_DAR_EXT.2.3 {MDF}

The TSF shall encrypt any stored symmetric key and any stored private key of the asymmetric key(s) used for the protection of sensitive data according to FCS_STG_EXT.2.1 selection 2.

FDP_DAR_EXT.2.4 {MDF}

The TSF shall decrypt the sensitive data that was received while in the locked state upon transitioning to the unlocked state using the asymmetric key scheme and shall re-encrypt that sensitive data using the symmetric key scheme.

Subset Information Flow Control - VPN (FDP_IFC)

FDP_IFC_EXT.1 Extended: Subset Information Flow Control

FDP_IFC_EXT.1.1 {MDF}

The TSF shall **provide an interface which allows a VPN client to protect all IP traffic using IPsec** with the exception of IP traffic required to establish the VPN connection.

FDP_IFC_EXT.1.1 {VPN}

The TSF shall ensure that all IP traffic (other than IP traffic required to establish the VPN connection) flow through the IPsec VPN client.

Storage of Critical Biometric Parameters (FDP_PBA)

FDP_PBA_EXT.1 Extended: Storage of Critical Biometric Parameters

FDP_PBA_EXT.1.1 {MDF}

The TSF shall protect the authentication template by storing it in the Secure Enclave without a means to access the template other than obtaining the information whether a biometric match occurred.

Residual Information Protection (FDP_RIP)

FDP_RIP.2 Full Residual Information Protection

FDP_RIP.2.1 {VPN}

The **TOE** shall enforce that any previous information content of a resource is made unavailable upon the allocation **of the resource to** all objects.

Certificate Data Storage (FDP_STG)

FDP_STG_EXT.1 Extended: User Data Storage

FDP_STG_EXT.1.1 {MDF}

The TSF shall provide protected storage for the Trust Anchor Database.

Inter-TSF User Data Protected Channel (FDP_UPC)

FDP_UPC_EXT.1 Extended: Inter-TSF User Data Transfer Protection

FDP_UPC_EXT.1.1 {MDF}

The TSF provide a means for non-TSF applications executing on the TOE to use TLS, HTTPS, Bluetooth BR/EDR, and **Bluetooth LE** to provide a protected communication channel between the non-TSF application and another IT product that is logically distinct from other communication channels, provides assured identification of its end points, protects channel data from disclosure, and detects modification of the channel data.

FDP_UPC_EXT.1.2 {MDF}

The TSF shall permit the non-TSF applications to initiate communication via the trusted channel.

6.4 Identification and Authentication (FIA)

Authentication Failures (FIA_AFL)

FIA_AFL_EXT.1 Extended: Authentication Failure Handling

FIA_AFL_EXT.1.1 {MDF}

The TSF shall consider password and **no other** as critical authentication mechanisms.

FIA_AFL_EXT.1.2 {MDF}

The TSF shall detect when a configurable positive integer within **2 to 11** of **unique** unsuccessful authentication attempts occur related to last successful authentication for each authentication mechanism.

FIA_AFL_EXT.1.3 {MDF}

The TSF shall maintain the number of unsuccessful authentication attempts that have occurred upon power off.

FIA_AFL_EXT.1.4 {MDF}

When the defined number of unsuccessful authentication attempts has exceeded the maximum allowed for a given authentication mechanism, all future authentication attempts will be limited to other available authentication mechanisms, unless the given mechanism is designated as a critical authentication mechanism.

FIA_AFL_EXT.1.5 {MDF}

When the defined number of unsuccessful authentication attempts for the last available authentication mechanism or single critical authentication mechanism has been surpassed, the TSF shall perform a wipe of all protected data.

FIA_AFL_EXT.1.6 {MDF}

The TSF shall increment the number of unsuccessful authentication attempts prior to notifying the user that the authentication was unsuccessful.

Bluetooth Authorization and Authentication (FIA_BLT)

FIA_BLT_EXT.1 Extended: Bluetooth User Authorization

FIA_BLT_EXT.1.1 {MDF}

The TSF shall require explicit user authorization before pairing with a remote Bluetooth device.

FIA_BLT_EXT.2 Extended: Bluetooth Mutual Authentication

FIA_BLT_EXT.2.1 {MDF}

The TSF shall require Bluetooth mutual authentication between devices prior to any data transfer over the Bluetooth link.

FIA_BLT_EXT.3 Extended: Rejection of Duplicate Bluetooth Connections

FIA_BLT_EXT.3.1 {MDF}

The TSF shall discard connection attempts from a Bluetooth device address (BD_ADDR) to which a current connection already exists.

FIA_BLT_EXT.4 Extended: Secure Simple Pairing

FIA_BLT_EXT.4.1 {MDF}

The TOE shall support Bluetooth Secure Simple Pairing, both in the host and the controller. Furthermore, Secure Simple Pairing shall be used during the pairing process if the remote device also supports it.

Biometric Authentication (FIA_BMG)

FIA_BMG_EXT.1 Extended: Accuracy of Biometric Authentication²¹

FIA_BMG_EXT.1.1(1) {MDF}(Touch ID Gen.1)

The one-attempt BAF False Accept Rate (FAR) for **fingerprint authentication** shall not exceed **1:53K** with a one-attempt BAF False Reject Rate (FRR) not to exceed 1 in **78**.

FIA_BMG_EXT.1.1(2) {MDF}(Touch ID Gen.2)

The one-attempt BAF False Accept Rate (FAR) for **fingerprint authentication** shall not exceed **1:206K** with a one-attempt BAF False Reject Rate (FRR) not to exceed 1 in **28**.

FIA_BMG_EXT.1.1(3) {MDF}(Touch ID Gen.3)

The one-attempt BAF False Accept Rate (FAR) for **fingerprint authentication** shall not exceed **1:231K** with a one-attempt BAF False Reject Rate (FRR) not to exceed 1 in **20**.

FIA_BMG_EXT.1.1(4) {MDF}(Face ID A11 Bionic)

The one-attempt BAF False Accept Rate (FAR) for **face authentication** shall not exceed **1:1000K** with a one-attempt BAF False Reject Rate (FRR) not to exceed 1 in **20**.

FIA_BMG_EXT.1.1(5) {MDF}(Face ID A12 Bionic)

The one-attempt BAF False Accept Rate (FAR) for **face authentication** shall not exceed **1:1000K** with a one-attempt BAF False Reject Rate (FRR) not to exceed 1 in **20**.

FIA_BMG_EXT.1.1(6) {MDF}(Face ID A12X Bionic)

The one-attempt BAF False Accept Rate (FAR) for **face authentication** shall not exceed **1:1000K** with a one-attempt BAF False Reject Rate (FRR) not to exceed 1 in **20**.

FIA_BMG_EXT.1.2(1) {MDF}(Touch ID Gen.1)

The overall System Authentication False Accept Rate (SAFAR) shall be no greater than 1 in **106,000** within a 1% margin.

FIA_BMG_EXT.1.2(2) {MDF}(Touch ID Gen.2)

The overall System Authentication False Accept Rate (SAFAR) shall be no greater than 1 in **41,200** within a 1% margin.

FIA_BMG_EXT.1.2(3) {MDF}(Touch ID Gen.3)

The overall System Authentication False Accept Rate (SAFAR) shall be no greater than 1 in **46,200** within a 1% margin.

²¹ TD0301 is applicable to these SFRs

FIA_BMG_EXT.1.2(4) {MDF}(Face ID A11 Bionic)

The overall System Authentication False Accept Rate (SAFAR) shall be no greater than 1 in **338,462** within a 1% margin.

FIA_BMG_EXT.1.2(5) {MDF}(Face ID A12 Bionic)

The overall System Authentication False Accept Rate (SAFAR) shall be no greater than 1 in **296,097** within a 1% margin.

FIA_BMG_EXT.1.2(6) {MDF}(Face ID A12X Bionic)

The overall System Authentication False Accept Rate (SAFAR) shall be no greater than 1 in **726,073** within a 1% margin.

FIA_BMG_EXT.2 Extended: Biometric Enrollment

FIA_BMG_EXT.2.1(1) {MDF}(Touch ID)

The TSF shall only use biometric samples of sufficient quality for enrollment. Sample data shall have sufficient fingerprint-modality content and no severe structural sensing artifacts.

FIA_BMG_EXT.2.1(2) {MDF}(Face ID)

The TSF shall only use biometric samples of sufficient quality for enrollment. Sample data shall have sufficient face-modality content and no severe structural sensing artifacts.

FIA_BMG_EXT.3 Extended: Biometric Verification

FIA_BMG_EXT.3.1(1) {MDF}(Touch ID)

The TSF shall only use biometric samples of sufficient quality for verification. As such, sample data shall have sufficient fingerprint-modality content and no severe structural sensing artifacts.

FIA_BMG_EXT.3.1(2) {MDF}(Face ID)

The TSF shall only use biometric samples of sufficient quality for verification. As such, sample data shall have sufficient face-modality content and no severe structural sensing artifacts.

FIA_BMG_EXT.5 Extended: Handling Unusual Biometric Templates

FIA_BMG_EXT.5.1 {MDF}

The matching algorithm shall handle properly formatted enrollment templates and/or authentication templates, especially those with unusual data properties, appropriately. If such templates contain incorrect syntax, are of low quality, or contain enrollment data considered unrealistic for a given modality, then they shall be rejected by the matching algorithm and an error code shall be reported.

Enrollment of Mobile Device into Management (FIA_ENR)

FIA_ENR_EXT.2 Extended: Enrollment of Mobile Device into Management

FIA_ENR_EXT.2.1 {AGENT}

The MDM Agent shall record the reference identifier of the MDM Server during the enrollment process.

Port Access Entity Authentication (FIA_PAE)

FIA_PAE_EXT.1 Extended: PAE Authentication

FIA_PAE_EXT.1.1 {WLAN}

The TSF shall conform to IEEE Standard 802.1X for a Port Access Entity (PAE) in the "Supplicant" role.

Password Management (FIA_PMG)

FIA_PMG_EXT.1 Extended: Password Management

FIA_PMG_EXT.1.1 {MDF}

The TSF shall support the following for the Password Authentication Factor:

- Passwords shall be able to be composed of any combination of upper and lower case letters, numbers, and special characters: "!", "@", "#", "\$", "%", "^", "&", "*", "(", ")";
- 2) Password length up to **16** characters shall be supported.

Authentication Throttling (FIA_TRT)

FIA_TRT_EXT.1 Extended: Authentication Throttling

FIA_TRT_EXT.1.1 {MDF}

The TSF shall limit automated user authentication attempts by **enforcing a delay between incorrect authentication attempts** for all authentication mechanisms selected in FIA_UAU.5.1. The minimum delay shall be such that no more than 10 attempts can be attempted per 500 milliseconds.

User Authentication (FIA_UAU)

FIA_UAU.5 Multiple Authentication Mechanisms

FIA_UAU.5.1 {MDF}

The TSF shall provide password and fingerprint, face to support user authentication.

Note: iOS does not support hybrid authentication factor

FIA_UAU.5.2 {MDF}

The TSF shall authenticate any user's claimed identity according to the validation of the user's password, fingerprint, or face.

Note: The TSS describes authentication rules in more detail.

FIA_UAU.6 Re-Authentication

FIA_UAU.6.1(1) {MDF}

The TSF shall re-authenticate the user via the Password Authentication Factor under the conditions attempted change to any supported authentication mechanisms.

FIA_UAU.6.1(2) {MDF}

The TSF shall re-authenticate the user via an authentication factor defined in FIA_UAU.5.1 under the conditions TSF-initiated lock, user-initiated lock, and **no other conditions**.

FIA_UAU.7 Protected authentication feedback

FIA_UAU.7.1 {MDF}

The TSF shall provide only obscured feedback to the device's display to the user while the authentication is in progress.

FIA_UAU_EXT.1 Extended: Authentication for Cryptographic Operation

FIA_UAU_EXT.1.1 {MDF}

The TSF shall require the user to present the Password Authentication Factor prior to decryption of protected data and encrypted DEKs, KEKs and **all software-based key storage** at startup.

FIA_UAU_EXT.2 Extended: Timing of Authentication

FIA_UAU_EXT.2.1 {MDF}

The TSF shall allow answering calls, make emergency calls, use the cameras (unless their use is generally disallowed), and the flashlight on behalf of the user to be performed before the user is authenticated.

FIA_UAU_EXT.2.2 {MDF}

The TSF shall require each user to be successfully authenticated before allowing any other TSF-mediated actions on behalf of that user.

X509 Certificates (FIA_X509_EXT)

FIA_X509_EXT.1 Extended: Validation of Certificates

FIA_X509_EXT.1.1 {MDF} {VPN} {AGENT}

The TSF shall validate certificates in accordance with the following rules:

- RFC 5280 certificate validation and certificate path validation.
- The certificate path must terminate with a certificate in the Trust Anchor Database.
- The TSF shall validate a certificate path by ensuring the presence of the basicConstraints extension and that the CA flag is set to TRUE for all CA certificates.
- The TSF shall validate the revocation status of the certificate using the Online Certificate Status Protocol (OCSP) as specified in RFC 2560.
- The TSF shall validate the extendedKeyUsage field according to the following rules:
 - Certificates used for trusted updates and executable code integrity verification shall have the Code Signing purpose (id-kp 3 with OID 1.3.6.1.5.5.7.3.3) in the extendedKeyUsage field.
 - Server certificates presented for TLS shall have the Server Authentication purpose (id-kp 1 with OID 1.3.6.1.5.5.7.3.1) in the extendedKeyUsage field.
 - (Conditional) Server certificates presented for EST shall have the CMC Registration Authority (RA) purpose (id-kp-cmcRA with OID 1.3.6.1.5.5.7.3.28) in the extendedKeyUsage field.

FIA_X509_EXT.1.2 {MDF} {VPN} {AGENT}

The TSF shall only treat a certificate as a CA certificate if the basicConstraints extension is present and the CA flag is set to TRUE.

X509 Certificate Authentication (FIA_X509_EXT)

FIA_X509_EXT.2 Extended: X509 Certificate Authentication

FIA_X509_EXT.2.1 {MDF} {VPN} {AGENT}

The TSF shall use X.509v3 certificates as defined by RFC 5280 to support authentication for IPsec, and TLS, HTTPS, and code signing for system software updates, code signing for mobile applications, code signing for integrity verification.

FIA_X509_EXT.2.2 {MDF} {VPN} {AGENT}

When the TSF cannot establish a connection to determine the revocation status of a certificate, the TSF shall **not accept the certificate**.

FIA_X509_EXT.2/WLAN Extended: X509 Certificate Authentication (EAP-TLS)

FIA_X509_EXT.2.1/WLAN {WLAN}

The TSF shall use X.509v3 certificates as defined by RFC 5280 to support authentication for EAP-TLS exchanges.

FIA_X509_EXT.2.2 {WLAN}

When the TSF cannot establish a connection to determine the validity of a certificate, the TSF shall allow the administrator to choose whether to accept the certificate in these cases, allow the user to choose whether to accept the certificate in these cases.

Request Validation of Certificates (FIA_X509_EXT)

FIA_X509_EXT.3 Extended: Request Validation of Certificates

FIA_X509_EXT.3.1 {MDF} {AGENT}

The TSF shall provide a certificate validation service to applications.

FIA_X509_EXT.3.2 {MDF} {AGENT}

The TSF shall respond to the requesting application with the success or failure of the validation.

Management of Functions in TSF (FMT_MOF)

FMT_MOF_EXT.1 Extended: Management of Security Functions Behavior

FMT_MOF_EXT.1.1 {MDF}

6.5

The TSF shall restrict the ability to perform the functions in column <u>3 of Table 5</u> to the user.

FMT_MOF_EXT.1.2 {MDF}

The TSF shall restrict the ability to perform the functions in column <u>5</u> of Table <u>5</u> to the administrator when the device is enrolled and according to the administrator-configured policy.

Note: The referenced Table 5 is found in [PP_MD_V3.1].

Trusted Policy Update (FMT_POL)

FMT_POL_EXT.2 Trusted Policy Update

FMT_POL_EXT.2.1 {AGENT}

The MDM Agent shall only accept policies and policy updates digitally signed by the Enterprise.

FMT_POL_EXT.2.2 {AGENT}

The MDM Agent shall not install policies if the policy signing certificate is deemed invalid.

Specification of Management Functions (FMT_SMF)

FMT_SMF_EXT.1 Extended: Specification of Management Functions

FMT_SMF_EXT.1.1 {MDF}

The TSF shall be capable of performing the following management functions:

				VID: 10937
Management Function	Mandatory Function (FMT_SMF_EXT.1)	Restricted to the User (FMT_SMF_EXT.1)	Administrator	Restricted to the Administrator (FMT_MOF_EXT.1.2)
 Function 1: Configure password policy: a) minimum password length b) minimum password complexity c) maximum password lifetime 	Y	N	Y	Y
Function 2: Configure session locking policy: a) screen-lock enabled/disabled b) screen lock timeout c) number of authentication failures	Y	N	Y	Y
Function 3: Enable/disable the VPN protection: a) across device b) on a per-app basis	Y	(N)	(Y)	(Y)
Function 4: Enable/disable Bluetooth, Wi- Fi, cellular radio, NFC	Y	(Y)	-	(N)
Function 5: Enable/disable cameras : a) across device b) on a per-app basis	Y	(Y)	(Y)	(N)
Function 5: Enable/disable microphones: b) on a per-app basis	Y	(Y)	(Y)	(N)
Function 6: Transition to the locked state	Y	N	Y	N
Function 7: TSF wipe of protected data	Y	N	Y	N
Function 8: Configure application installation policy by c. denying installation of applications	Y	N	Y	Y
Function 9: Import keys/secrets into the secure key storage	Y	(N)	(Y)	Ν
Function 10: Destroy imported keys/secrets and no other keys/secrets in the secure key storage	Y	(N)	(Y)	Ν

Management Function	Mandatory Function (FMT_SMF_EXT.1)	Restricted to the User (FMT_SMF_EXT.1)	Administrator	VID: 10937 Restricted to the Administrator (FMT_MOF_EXT.1.2)
Function 11: Import X.509v3 certificates in the Trust Anchor Database	Y	N	Y	(Y)
Function 12: Remove imported X509v3 certificates and no other X509v3 certificates in the Trust Anchor Database	Y	(Y)	Y	N
Function 13: Enroll the TOE in management	Y	Y	Ν	Ν
Function 14: Remove applications	Y	N	Y	(Y)
Function 15: Update system software	Y	N	Y	(Y)
Function 16: Install applications	Y	N	Y	(Y)
Function 17: Remove Enterprise applications	Y	N	Y	N
Function 18: Configure the Bluetooth trusted channel: a) disable/enable the Discoverable mode (for BR/EDR) b) change the Bluetooth device name i. specify minimum level of security for each pairing. (for BR/EDR and LE)	Y	(Y)	(N)	(N)
Function 19: enable/disable display notifications in the locked state of: f. all notifications	Y	(Y)	(Y)	(N)
Function 20 enable data-at rest protection	Y	(N)	(Y)	(Y)
Function 22: enable/disable location services: a) across device b) on a per-app basis	Y	(Y)	(Y)	(N)
Function 23: Enable/disable the use of Biometric Authentication Factor	Y	(N)	(Y)	(Y)
Function 28: Wipe Enterprise data	N	(N)	(Y)	N
Function 30: Configure whether to establish a trusted channel or disallow establishment if the TSF cannot establish a connection to determine the validity of a certificate	Ν	(N)	(Y)	(N)

Management Function	Mandatory Function (FMT_SMF_EXT.1)	Restricted to the User (FMT_SMF_EXT.1)	Administrator	Restricted to the Administrator (FMT_MOF_EXT.1.2)
Function 33: Configure certificate used to validate digital signature on applications	N	(N)	(Y)	(Y)
Function 36: Configure the unlock banner	N	Ν	(Y)	(Y)
Function 37: Configure the auditable items	N	Ν	(Y)	(Y)
Function 45: Enable/disable the Always On VPN protection	N	(N)	(Y)	(Y)

Table 4: Management Functions

Key: "Y" and "N" indicate management functions that are mandated by the PP. Those marked in parentheses "(Y)" and "(N)" are given as optional in the PP and have been implemented in the TOE as indicated.

Note: Most of the administrator management functions are implemented by the specification and installation of Configuration Profiles. Also, for the enforcement of other functions, such as the password policy, the installation of Configuration Profiles with dedicated values for some of the payload keys is required.

Note: Function 20: In the evaluated configuration, the TOE has data-at-rest protection natively enabled once the passcode is set.

Note: Function 21 has not been included in the table since the TOE does not natively support removable media. Backups can be made using iTunes, and backup encryption can be made mandatory.

Note: Function 26 has not been included in the table since the TOE does not support a developer mode.

Note: Function 27 has not been included in the table since the TOE (in its evaluated configuration) does not support bypass of local user authentication.

Note: Function 32 has not been included in the table since audit review is not implemented on TOE devices.

Note: Functions 24,25,29,31,34,35,38,39,40,41,42,43,44,46 and 47 have not been included in the table since the functions are optional.

FMT_SMF_EXT.1/WLAN Specification of Management Functions

FMT_SMF_EXT.1.1/WLAN {WLAN}

The TSF shall be capable of performing the following management functions:

- configure security policy for each wireless network:
- specify the CA(s) from which the TSF will accept WLAN authentication server certificates(s)
- security type
- authentication protocol
- client credentials to be used for authentication

FMT_SMF.1/VPN Specification of Management Functions {VPN}

FMT_SMF.1.1/VPN {VPN}

The TSF shall be capable of performing the following management functions:

- Specify IPsec-capable network devices to use for connections,
- Specify client credentials to be used for connections,
- Configure the reference identifier of the peer,
- Configuration of IKE protocol version(s) used,
- Configure IKE authentication techniques used,
- Configure the cryptoperiod for the established session keys. The unit of measure for configuring the cryptoperiod shall be no greater than an hour,
- Configure certificate revocation check,
- Specify the algorithm suites that may be proposed and accepted during the IPsec exchanges,
- load X.509v3 certificates used by the security functions in [VPNPP],
- ability to update the TOE, and to verify the updates,
- ability to configure all security management functions identified in other sections of [VPNPP].

FMT_SMF_EXT.2 Extended: Specification of Remediation Actions

FMT_SMF_EXT.2.1 {MDF}²²

The TSF shall offer wipe of all data associated with profiles under management upon unenrollment and when issuing a remote wipe command.

FMT_SMF_EXT.3 Extended: Specification of Management Functions

FMT_SMF_EXT.3.1 {AGENT}

The MDM Agent shall be capable of interacting with the platform to perform the following functions:

- administrator-provided management functions in MDF PP;
- Import the certificates to be used for authentication of MDM Agent communications
- no additional functions

FMT_SMF_EXT.3.2 {AGENT}

The MDM Agent shall be capable of performing the following functions:

- Enroll in management;
- Configure whether users can unenroll the agent from management
- no other functions

User Unenrollment Prevention

FMT_UNR_EXT.1 Extended: User Unenrollment Prevention

FMT_UNR_EXT.1.1 {AGENT}

The MDM Agent shall provide a mechanism to enforce the following behavior upon an attempt to unenroll the mobile device from management: **prevent the unenrollment from occurring.**

²² TD0346 is applicable to this SFR

6.6 Protection of the TSF (FPT)

VID: 10937

Anti-Exploitation Services (FPT_AEX)

FPT_AEX_EXT.1 Extended: Anti-Exploitation Services (ASLR)

FPT_AEX_EXT.1.1 {MDF}

The TSF shall provide address space layout randomization ASLR to applications.

FPT_AEX_EXT.1.2 {MDF}

The base address of any user-space memory mapping will consist of at least 8 unpredictable bits.

FPT_AEX_EXT.2 Extended: Anti-Exploitation Services (Memory Page Permissions)

FPT_AEX_EXT.2.1 {MDF}

The TSF shall be able to enforce read, write, and execute permissions on every page of physical memory.

FPT_AEX_EXT.3 Extended: Anti-Exploitation Services (Overflow Protection)

FPT_AEX_EXT.3.1 {MDF}

TSF processes that execute in a non-privileged execution domain on the application processor shall implement stack-based buffer overflow protection.

FPT_AEX_EXT.4 Extended: Domain Isolation

FPT_AEX_EXT.4.1 {MDF}

The TSF shall protect itself from modification by untrusted subjects.

FPT_AEX_EXT.4.2 {MDF}

The TSF shall enforce isolation of address space between applications.

JTAG Disablement (FPT_JTA)

FPT_JTA_EXT.1 Extended: JTAG Disablement

FPT_JTA_EXT.1.1 {MDF}

The TSF shall disable access through hardware to JTAG.

Key Storage (FPT_KST)

FPT_KST_EXT.1 Extended: Key Storage

FPT_KST_EXT.1.1 {MDF}

The TSF shall not store any plaintext key material in readable non-volatile memory.

FPT_KST_EXT.2 Extended: No Key Transmission

FPT_KST_EXT.2.1 {MDF}

The TSF shall not transmit any plaintext key material outside the security boundary of the TOE.

FPT_KST_EXT.3 Extended: No Plaintext Key Export

FPT_KST_EXT.3.1 {MDF}

The TSF shall ensure it is not possible for the TOE user(s) to export plaintext keys.

Self-Test Notification (FPT_NOT)

FPT_NOT_EXT.1 Extended: Self-Test Notification

FPT_NOT_EXT.1.1 {MDF}

The TSF shall transition to non-operational mode and **no other actions** when the following types of failures occur:

- failures of the self-test(s)
- TSF software integrity verification failures
- no other failures.

Reliable Time Stamps (FPT_STM)

FPT_STM.1 Reliable Time Stamps

FPT_STM.1.1 {MDF}

The TSF shall be able to provide reliable time stamps for its own use.

TSF Functionality Testing (FPT_TST)

FPT_TST_EXT.1 Extended: TSF Cryptographic Functionality Testing

FPT_TST_EXT.1.1 {MDF} {AGENT}

The TSF shall run a suite of self-tests during initial start-up (on power on) to demonstrate the correct operation of all cryptographic functionality.

FPT_TST_EXT.1/VPN Extended: TSF Self-Test

FPT_TST_EXT.1.1 {VPN}

The **TOE** shall run a suite of self-tests during initial start-up (on power on) to demonstrate the correct operation of all cryptographic functionality.

FPT_TST_EXT.1.2 {VPN}

The **TOE** shall provide the capability to verify the integrity of stored TSF executable code when it is loaded for execution through the use of the **cryptographic services specified in FCS_COP.1(2)**, **FCS_COP.1(3)**, **FCS_COP.1(4)**, **or FIA_X509_EXT.1**

FPT_TST_EXT.1/WLAN TSF Cryptographic Functionality Testing {WLAN}

FPT_TST_EXT.1.1 {WLAN}

The **TOE** shall run a suite of self-tests during initial start-up (on power on) to demonstrate the correct operation of the TSF.

FPT_TST_EXT.1.2 {WLAN}

The **TOE** shall provide the capability to verify the integrity of stored TSF executable code when it is loaded for execution through the use of the **TSF-provided cryptographic** services: Random number generation, data encryption / decryption, signature generation/verification, message digest, message authentication, key derivation, key generation and key wrapping.

TSF Integrity Testing

FPT_TST_EXT.2 Extended: TSF Integrity Testing

FPT_TST_EXT.2.1(1) {MDF}

The TSF shall verify the integrity of the bootchain up through the Application Processor OS kernel stored in mutable media prior to its execution through the use of **a digital signature using a hardware-protected asymmetric key**.

FPT_TST_EXT.3 Extended: TSF Integrity Testing

FPT_TST_EXT.3.1 {MDF}

The TSF shall not execute code if the code signing certificate is deemed invalid.

Trusted Update (FPT_TUD)

FPT_TUD_EXT.1 Extended: Trusted Update: TSF Version Query

FPT_TUD_EXT.1.1 {MDF} {VPN}

The TSF shall provide authorized users the ability to query the current version of the TOE firmware/software.

FPT_TUD_EXT.1.2 {MDF} {VPN}

The TSF shall provide authorized users the ability to query the current version of the hardware model of the device.

FPT_TUD_EXT.1.3 {MDF} {VPN}

The TSF shall provide authorized users the ability to query the current version of installed mobile applications.

Trusted Update Verification (FPT_TUD_EXT)

FPT_TUD_EXT.2 Extended: Trusted Update Verification

FPT_TUD_EXT.2.1 {MDF}

The TSF shall verify software updates to the Application Processor system software and **no other processor system software** using a digital signature by the manufacturer prior to installing those updates.

FPT_TUD_EXT.2.2 {MDF}

The TSF shall **never update** the TSF boot integrity **key**.

FPT_TUD_EXT.2.3 {MDF}

The TSF shall verify that the digital signature verification key used for TSF updates **matches an immutable hardware-protected public key**.

FPT_TUD_EXT.2.4 {MDF}

The TSF shall verify mobile application software using a digital signature mechanism prior to installation.

FPT_TUD_EXT.3 Extended: Trusted Update Verification

FPT_TUD_EXT.3.1 {MDF}

The TSF shall not install code if the code signing certificate is deemed invalid.

FPT_TUD_EXT.4 Extended: Trusted Update Verification

FPT_TUD_EXT.4.1 {MDF}

The TSF shall by default only install mobile applications cryptographically verified by **a builtin X.509v3 certificate**.

FPT_TUD_EXT.4.2 {MDF}

The TSF shall verify that software updates to the TSF are a current or later version than the current version of the TSF.

6.7 TOE Access (FTA)

Session Locking (FTA_SSL)

FTA_SSL_EXT.1 Extended: TSF and User-initiated Locked State

FTA_SSL_EXT.1.1 {MDF}

The TSF shall transition to a locked state after a time interval of inactivity.

FTA_SSL_EXT.1.2 {MDF}

The TSF shall transition to a locked state after initiation by either the user or the administrator.

FTA_SSL_EXT.1.3 {MDF}

The TSF shall, upon transitioning to the locked state, perform the following operations:

- a) clearing or overwriting display devices, obscuring the previous contents;
- b) zeroize the decrypted class key for the NSFileProtectionComplete class.

Default TOE Access Banners (FTA_TAB)

FTA_TAB.1 Default TOE Access Banners

FTA_TAB.1.1 {MDF}

Before establishing a user session, the TSF shall display an advisory warning message regarding unauthorized use of the TOE.

Wireless Network Access (FTA_WSE)

FTA_WSE_EXT.1 Extended: Wireless Network Access

FTA_WSE_EXT.1.1 {WLAN}

The TSF shall be able to attempt connections only to wireless networks specified as acceptable networks as configured by the administrator in FMT_SMF_EXT.1.1/WLAN.

6.8 Trusted Path/Channels (FTP)

Trusted Channel Communication (FTP_ITC)

FTP_ITC_EXT.1(1) Extended: Trusted Channel Communication

FTP_ITC_EXT.1.1(1) {VPN}

The TSF shall use 802.11-2012, 802.1X, and EAP-TLS, IPsec, and **TLS**, **HTTPS** to provide a communication channel between itself and another trusted IT product that is logically distinct from other communication channels, provides assured identification of its end points, protects channel data from disclosure, and detects modification of the channel data.

FTP_ITC_EXT.1.2(1) {VPN}

The TSF shall permit the TSF to initiate communication via the trusted channel.

FTP_ITC_EXT.1.3(1) {VPN}

The TSF shall initiate communication via the trusted channel for wireless access point connections, administrative communication, configured enterprise connections, and **OTA updates**

FTP_ITC_EXT.1(2) Extended: Trusted Channel Communication

Note: The Agent EP modifies FTP_ITC_EXT.1(1) and is labeled as FTP_ITC_EXT.1(2) for clarity.

FTP_ITC_EXT.1.1(2) {AGENT} {MDF}

The TSF shall use **HTTPS** to provide a communication channel between itself and another trusted IT product that is logically distinct from other communication channels, provides assured identification of its end points, protects channel data from disclosure, and detects modification of the channel data.

FTP_ITC_EXT.1.2(2) {AGENT} {MDF}

The TSF shall permit the TSF and the MDM Server and **no other IT entities** to initiate communication via the trusted channel.

FTP_ITC_EXT.1.3(2) {AGENT} {MDF}

The TSF shall initiate communication via the trusted channel for all communication between the MDM Agent and the MDM Server and **no other communication**.

FTP_ITC_EXT.1/WLAN(3) Extended: Trusted Channel Communication

FTP_ITC_EXT.1.1/WLAN(3) {WLAN}

The TSF shall use 802.11-2012, 802.1X, and EAP-TLS to provide a trusted communication channel between itself and a wireless access point that is logically distinct from other communication channels, provides assured identification of its end points, protects channel data from disclosure, and detects modification of the channel data.

FTP_ITC_EXT.1.2/WLAN(3) {WLAN}

The TSF shall initiate communication via the trusted channel for wireless access point connections.

6.9 Security Functional Requirements Rationale

The requirements in the PP-Group are assumed to represent a complete set of requirements that serve to address any interdependencies. Given that all of the appropriate functional requirements given in the PPs have been copied into this [ST], the dependency analysis for the requirements is assumed to be already performed by the PP authors and is not reproduced in this document.

7 Security Assurance Requirements

The Security Assurance Requirements (SARs) for the TOE are defined in [PP_MD_V3.1]. They consist of the assurance components of Evaluation Assurance Level (EAL1) as defined in part 3 of the CC augmented by ASE_SPD.1 and ALC_TSU_EXT.1, which is defined in [PP_MD_V3.1]. These security assurance requirements are also applicable to the [EP_MDM_AGENT_V3.0], [EP_MDM_AGENT_V3.0], and [PP_WLAN_CLI_EP_V1.0]

The assurance components included in [PP_MD_V3.1] are:

- ASE_CCL.1
- ASE_ECD.1
- ASE_INT.1
- ASE_OBJ.1
- ASE_REQ.1
- ASE_SPD.1
- ASE_TSS.1
- ADV_FSP.1
- AGD_OPE.1
- AGD_PRE.1
- ALC_CMC.1
- ALC_CMS.1
- ALC_TSU_EXT.1
- ATE_IND.1
- AVA_VAN.1

7.1 Security Target Evaluation (ASE)

7.1.1 Conformance Claims (ASE_CCL.1)

ASE_CCL.1.1D

The developer shall provide a conformance claim.

ASE_CCL.1.2D

The developer shall provide a conformance claim rationale.

ASE_CCL.1.1C

The conformance claim shall contain a CC conformance claim that identifies the version of the CC to which the ST and the TOE claim conformance.

ASE_CCL.1.2C

The CC conformance claim shall describe the conformance of the ST to CC Part 2 as either CC Part 2 conformant or CC Part 2 extended.

ASE_CCL.1.3C

The CC conformance claim shall describe the conformance of the ST to CC Part 3 as either CC Part 3 conformant or CC Part 3 extended.

ASE_CCL.1.4C

The CC conformance claim shall be consistent with the extended components definition.

ASE_CCL.1.5C

The conformance claim shall identify all PPs and security requirement packages to which the ST claims conformance.

ASE_CCL.1.6C

The conformance claim shall describe any conformance of the ST to a package as either package-conformant or package-augmented.

ASE_CCL.1.7C

The conformance claim rationale shall demonstrate that the TOE type is consistent with the TOE type in the PPs for which conformance is being claimed.

ASE_CCL.1.8C

The conformance claim rationale shall demonstrate that the statement of the security problem definition is consistent with the statement of the security problem definition in the PPs for which conformance is being claimed.

ASE_CCL.1.9C

The conformance claim rationale shall demonstrate that the statement of security objectives is consistent with the statement of security objectives in the PPs for which conformance is being claimed.

ASE_CCL.1.10C

The conformance claim rationale shall demonstrate that the statement of security requirements is consistent with the statement of security requirements in the PPs for which conformance is being claimed.

ASE_CCL.1.1E

The evaluator shall confirm that the information provided meets all requirements for content and presentation of evidence.

7.1.2 Extended Components Definition (ASE_ECD.1)

ASE_ECD.1.1D

The developer shall provide a statement of security requirements.

ASE_ECD.1.2D

The developer shall provide an extended components definition.

ASE_ECD.1.1C

The statement of security requirements shall identify all extended security requirements.

ASE_ECD.1.2C

The extended components definition shall define an extended component for each extended security requirement.

ASE_ECD.1.3C

The extended components definition shall describe how each extended component is related to the existing CC components, families, and classes.

ASE_ECD.1.4C

The extended components definition shall use the existing CC components, families, classes, and methodology as a model for presentation.

ASE_ECD.1.5C

The extended components shall consist of measurable and objective elements such that conformance or nonconformance to these elements can be demonstrated.

ASE_ECD.1.1E

The evaluator shall confirm that the information provided meets all requirements for content and presentation of evidence.

ASE_ECD.1.2E

The evaluator shall confirm that no extended component can be clearly expressed using existing components.

7.1.3 ST Introduction (ASE_INT.1)

ASE_INT.1.1D

The developer shall provide an ST introduction.

ASE_INT.1.1C

The ST introduction shall contain an ST reference, a TOE reference, a TOE overview and a TOE description.

ASE_INT.1.2C

The ST reference shall uniquely identify the ST.

ASE_INT.1.3C

The TOE reference shall identify the TOE.

ASE_INT.1.4C

The TOE overview shall summarize the usage and major security features of the TOE.

ASE_INT.1.5C

The TOE overview shall identify the TOE type.

ASE_INT.1.6C

The TOE overview shall identify any non-TOE hardware/software/firmware required by the TOE.

ASE_INT.1.7C

The TOE description shall describe the physical scope of the TOE.

ASE_INT.1.8C

The TOE description shall describe the logical scope of the TOE.

ASE_INT.1.1E

The evaluator shall confirm that the information provided meets all requirements for content and presentation of evidence.

ASE_INT.1.2E

The evaluator shall confirm that the TOE reference, the TOE overview, and the TOE description are consistent with each other.

7.1.4 Security Objectives for the Operational Environment (ASE_OBJ.1)

ASE_OBJ.1.1D

The developer shall provide a statement of security objectives.

ASE_OBJ.1.1C

The statement of security objectives shall describe the security objectives for the operational environment.

ASE_OBJ.1.1E

The evaluator shall confirm that the information provided meets all requirements for content and presentation of evidence.

7.1.5 Stated Security Requirements (ASE_REQ.1)

ASE_REQ.1.1D

The developer shall provide a statement of security requirements.

ASE_REQ.1.2D

The developer shall provide a security requirements rationale.

ASE_REQ.1.1C

The statement of security requirements shall describe the SFRs and the SARs.

ASE_REQ.1.2C

All subjects, objects, operations, security attributes, external entities and other terms that are used in the SFRs and the SARs shall be defined.

ASE_REQ.1.3C

The statement of security requirements shall identify all operations on the security requirements.

ASE_REQ.1.4C

All operations shall be performed correctly.

ASE_REQ.1.5C

Each dependency of the security requirements shall either be satisfied, or the security requirements rationale shall justify the dependency not being satisfied.

ASE_REQ.1.6C

The statement of security requirements shall be internally consistent.

ASE_REQ.1.1E

The evaluator shall confirm that the information provided meets all requirements for content and presentation of evidence.

7.1.6 Security Problem Definition (ASE_SPD.1)

ASE_SPD.1.1D

The developer shall provide a security problem definition.

ASE_SPD.1.1C

The security problem definition shall describe the threats.

ASE_SPD.1.2C

All threats shall be described in terms of a threat agent, an asset, and an adverse action.

ASE_SPD.1.3C

The security problem definition shall describe the OSPs.

ASE_SPD.1.4C

The security problem definition shall describe the assumptions about the operational environment of the TOE.

ASE_SPD.1.1E

The evaluator shall confirm that the information provided meets all requirements for content and presentation of evidence.

7.1.7 TOE Summary Specification (ASE_TSS.1)

ASE_TSS.1.1D

The developer shall provide a TOE summary specification.

ASE_TSS.1.1C

The TOE summary specification shall describe how the TOE meets each SFR.

ASE_TSS.1.1E

The evaluator shall confirm that the information provided meets all requirements for content and presentation of evidence.

ASE_TSS.1.2E

The evaluator shall confirm that the TOE summary specification is consistent with the TOE overview and the TOE description.

7.2 Development (ADV)

7.2.1 Basic Functional Specification (ADV_FSP.1)

ADV_FSP.1.1D

The developer shall provide a functional specification.

ADV_FSP.1.2D

The developer shall provide a tracing from the functional specification to the SFRs.

ADV_FSP.1.1C

The functional specification shall describe the purpose and method of use for each SFRenforcing and SFR-supporting TSFI.

ADV_FSP.1.2C

The functional specification shall identify all parameters associated with each SFR-enforcing and SFR-supporting TSFI.

ADV_FSP.1.3C

The functional specification shall provide rationale for the implicit categorization of interfaces as SFR-non-interfering.

ADV_FSP.1.4C

The tracing shall demonstrate that the SFRs trace to TSFIs in the functional specification.

ADV_FSP.1.1E

The evaluator shall confirm that the information provided meets all requirements for content and presentation of evidence.

ADV_FSP.1.2E

The evaluator shall determine that the functional specification is an accurate and complete instantiation of the SFRs.

7.3 Guidance documents (AGD)

7.3.1 Operational User Guidance (AGD_OPE.1)

AGD_OPE.1.1D

The developer shall provide operational user guidance.

AGD_OPE.1.1C

The operational user guidance shall describe, for each user role, the user-accessible functions and privileges that should be controlled in a secure processing environment, including appropriate warnings.

AGD_OPE.1.2C

The operational user guidance shall describe, for each user role, how to use the available interfaces provided by the TOE in a secure manner.

AGD_OPE.1.3C

The operational user guidance shall describe, for each user role, the available functions and interfaces, in particular all security parameters under the control of the user, indicating secure values as appropriate.

AGD OPE.1.4C

The operational user guidance shall, for each user role, clearly present each type of security relevant event relative to the user-accessible functions that need to be performed, including changing the security characteristics of entities under the control of the TSF.

AGD_OPE.1.5C

The operational user guidance shall identify all possible modes of operation of the TOE (including operation following failure or operational error), their consequences and implications for maintaining secure operation.

AGD_OPE.1.6C

The operational user guidance shall, for each user role, describe the security measures to be followed in order to fulfil the security objectives for the operational environment as described in the ST.

AGD_OPE.1.7C

The operational user guidance shall be clear and reasonable.

AGD_OPE.1.1E

The evaluator shall confirm that the information provided meets all requirements for content and presentation of evidence.

7.3.2 Preparative Procedures (AGD_PRE.1)

AGD_PRE.1.1D

The developer shall provide the TOE including its preparative procedures.

AGD_PRE.1.1D

The preparative procedures shall describe all the steps necessary for secure acceptance of the delivered TOE in accordance with the developer's delivery procedures.

AGD_PRE.1.2D

The preparative procedures shall describe all the steps necessary for secure installation of the TOE and for the secure preparation of the operational environment in accordance with the security objectives for the operational environment as described in the ST.

AGD_PRE.1.1E

The evaluator shall confirm that the information provided meets all requirements for content and presentation of evidence.

AGD_PRE.1.2E

The evaluator shall apply the preparative procedures to confirm that the TOE can be prepared securely for operation.

7.4 Life-cycle support (ALC)

7.4.1 Labelling of the TOE (ALC_CMC.1)

ALC_CMC.1.1D

The developer shall provide the TOE and a reference for the TOE.

ALC_CMC.1.1C

The TOE shall be labelled with its unique reference.

ALC_CMC.1.1C

The evaluator shall confirm that the information provided meets all requirements for content and presentation of evidence.

7.4.2 TOE CM Coverage (ALC_CMS.1)

ALC_CMS.2.1D

The developer shall provide a configuration list for the TOE.

ALC_CMS.2.1C

The configuration list shall include the following: the TOE itself; and the evaluation evidence required by the SARs.

ALC_CMS.2.2C

The configuration list shall uniquely identify the configuration items.

ALC_CMS.2.1E

The evaluator shall confirm that the information provided meets all requirements for content and presentation of evidence.

7.4.3 Timely Security Updates (ALC_TSU_EXT.1)

ALC_TSU_EXT.1.1D

The developer shall provide a description in the TSS of how timely security updates are made to the TOE.

ALC_TSU_EXT.1.1C

The description shall include the process for creating and deploying security updates for the TOE software/firmware.

ALC_TSU_EXT.1.2C

The description shall express the time window as the length of time, in days, between public disclosure of a vulnerability and the public availability of security updates to the TOE.

ALC_TSU_EXT.1.3C

The description shall include the mechanisms publicly available for reporting security issues pertaining to the TOE.

ALC_TSU_EXT.1.4C

The description shall include where users can seek information about the availability of new updates including details (e.g. CVE identifiers) of the specific public vulnerabilities correct by each update.

ALC_TSU_EXT.1.1E

The evaluator shall confirm that the information provided meets all requirements for content and presentation of evidence.

7.5 Tests (ATE)

7.5.1 Independent Testing - Conformance (ATE_IND.1)

ATE_IND.1.1D

The developer shall provide the TOE for testing.

ATE_IND.1.1C

The TOE shall be suitable for testing.

ATE_IND.1.1E

The evaluator shall confirm that the information provided meets all requirements for content and presentation of evidence.

ATE_IND.1.2E

The evaluator shall test a subset of the TSF to confirm that the TSF operates as specified.

7.6 Vulnerability assessment (AVA)

7.6.1 Vulnerability Survey (AVA_VAN.1)

AVA_VAN.1.1D

The developer shall provide the TOE for testing.

AVA_VAN.1.1C

The TOE shall be suitable for testing.

AVA_VAN.1.1E

The evaluator shall confirm that the information provided meets all requirements for content and presentation of evidence.

AVA_VAN.1.2E

The evaluator shall perform a search of public domain sources to identify potential vulnerabilities in the TOE.

AVA_VAN.1.3E

The evaluator shall conduct penetration testing, based on the identified potential vulnerabilities, to determine that the TOE is resistant to attacks performed by an attacker possessing Basic attack potential.

8 TOE Summary Specification (TSS)

This chapter describes the relevant aspects of how the security functional requirements are implemented in the security functionality provided by the TOE. This chapter is structured in accordance with the structuring of the security functional requirements in section 6, *Security Functional Requirements*, of this document, which in turn has been taken from the structure of the description of the security functional requirements in the PP-Group].

The TOE security boundary is described in section 1.5 TOE Architecture, above.

8.1 Mapping to the Security Functional Requirements

Table 5: Mapping of SFR Assurance Activities to the TSS, following, provides a mapping of the SFRs defined in chapter 6 of this [ST] to the functions implemented by the TOE, referring to the sections of this TSS where the additional information is given.

SFR	TSS Requirements from Assurance Activities	TSS Section /Reference		
FAU				
FAU_ALT_EXT.2 .1 {AGENT}	 Describes how the alerts are implemented, how the candidate policy updates are obtained; and the actions that take place for successful (policy update installed) and unsuccessful (policy update not installed) cases. Identifies the software components that are performing the processing. Describes how reachability events are implemented, and if configurable is selected in FMT_SMF_EXT.3.2. Clearly indicates who (MDM Agent or MDM Server) initiates reachability events. 	8.9 Trusted Path/Channels (FTP) 8.10.2 MDM Agent Alerts Table 16: MDM Agent Status Commands 8.10.2.3 Alerts on receiving periodic reachability events		
FAU_ALT_EXT.2.2 {AGENT}	Describes under what circumstances, if any, the alert may not be generated, how alerts are queued, and the maximum amount of storage for queued messages.	8.10.2.1 Queuing of Alerts		
FAU_GEN.1.1(1){MDF}	There is no TSS assurance activity for this SFR.	8.10.1 Audit Records Table 2: Combined mandatory auditable events from [PP_MD_V3.1] and [PP_WLAN_CLI_EP_V1.0].		
FAU_GEN.1.1(2){AGENT}	Provides a format for audit records. Each audit record format type must be covered, along with a brief description of each field.	8.10.1 Audit Records Table 2: Combined mandatory auditable events from [PP_MD_V3.1] and [PP_WLAN_CLI_EP_V1.0].		
FAU_GEN.1.2 (1){MDF}	There is no TSS assurance activity for this SFR.	NA		
FAU_GEN.1.2(2){AGENT}	Provides a format for audit records, and a brief description of each field.	8.10.1 Audit Records		
FAU_SEL.1.1(2) {AGENT}	There is no TSS assurance activity for this SFR.			
FAU_STG.1.1{MDF}	There is no TSS assurance activity for this SFR.			
FAU_STG.1.2{MDF}	Lists the location of all logs and the access controls of those files such that unauthorized modification and deletion are prevented.	8.10.1 Audit Records		

SFR	TSS Requirements from Assurance Activities	TSS Section /Reference
FAU_STG.4.1{MDF}	Describes the size limits on the audit records, the detection of a full audit trail, and the action(s) taken by the TSF when the audit trail is full. The action(s) results in the deletion or overwrite of the oldest stored record.	8.10.1 Audit Records 8.6.2 Configuration Profiles

SFR	TSS Requirements from Assurance Activities	TSS Section /Reference
	FCS	
FCS_CKM.1.1(1) {MDF} {VPN} {AGENT}	Identifies the key sizes supported by the TOE. If the ST specifies more than one scheme, it identifies the usage for each scheme.	Table 8: Explanation of usage for cryptographic functions in the cryptographic modules
FCS_CKM.1.1/WLAN {WLAN}	Describes how the primitives defined and implemented by this EP are used by the TOE in establishing and maintaining secure connectivity to the wireless clients.	8.9.3 Wireless LAN (WiFi Alliance certificates)
	Provides a description of the developer's method(s) of assuring that their implementation conforms to the cryptographic standards; this includes not only testing done by the developing organization, but also any third-party testing that is performed.	
FCS_CKM.1.1/VPN(IKE) {VPN}	Describes how the key generation functionality is invoked.	8.3.1 Overview of Key Management.
FCS_CKM.2.1(1) {MDF} {VPN} {AGENT}	Demonstrates that the supported key establishment schemes correspond to the key generation schemes identified in FCS_CKM.1.1. If the ST specifies more than one scheme, it identifies the usage for each scheme.	8.3.1 Overview of Key Management 8.3.1.1 Password based key derivation.
FCS_CKM.2.1(2) {MDF}	There is no TSS assurance activity for this SFR.	
FCS_CKM.2.1/WLAN {WLAN}	Describes how the Group Temporal Key (GTK) is unwrapped prior to being installed for use on the TOE using the AES implementation specified in this EP.	8.9.3 Wireless LAN 8.9.3 Wireless LAN (WiFi Alliance certificates)

SFR	TSS Requirements from Assurance Activities	TSS Section /Reference
FCS_CKM_EXT.1.1 {MDF} FCS_CKM_EXT.1.2 {MDF}	Shows that a REK is supported by the TOE.	Section 8.2.1 The Secure Enclave
FCS_CKM_EXT.1.3 {MDF}	Includes a description of the protection provided by the TOE for a REK.	Section 8.3.1 Overview of Key Management Figure 5: Key Hierarchy in iOS
	Includes a description of the method of generation of a REK.	The proprietary EAR (On file with NIAP) has
	Describes how any reading, import, and export of that REK is prevented. Describes how encryption/decryption/derivation actions are isolated so as to prevent applications and system-level processes from reading the REK while allowing encryption/decryption/derivation by the key.	analyzed the random bit generator (RBG) used in the production environment for compliance to the requirements defined in FCS_RBG_EXT.1.
	Describes how the Rich OS is prevented from accessing the memory containing REK key material, which software is allowed access to the REK, how any other software in the execution environment is prevented from reading that key material, and what other mechanisms prevent the REK key material from being written to shared memory locations between the Rich OS and the separate execution environment.	
	If key derivation is performed using a REK, the TSS describes the key derivation function and the approved derivation mode and the key expansion algorithm according to FCS_CKM_EXT.3.2.	
	Documents that the generation of a REK meets the FCS_RBG_EXT.1.1 and FCS_RBG_EXT.1.2 requirements. If REK(s) is/are generated on-device, the TSS shall include a description of the generation mechanism including what triggers a generation, how the functionality described by FCS_RBG_EXT.1 is invoked, and whether a separate instance of the RBG is used for REK(s).	
FCS_CKM_EXT.2.1 {MDF}	Describes how the functionality described by FCS_RBG_EXT.1 is invoked to generate DEKs.	Figure 5: Key Hierarchy in iOS 8.2 Hardware Protection Functions 8.3 Cryptographic Support.

SFR	TSS Requirements from Assurance Activities	TSS Section /Reference
FCS_CKM_EXT.3.1 {MDF FCS_CKM_EXT.3.2 {MDF}	Describes the formation of all KEKs and that the key sizes match those described by the ST author.	8.3.1 Overview of Key Management Figure 5: Key Hierarchy in iOS
	Describes that each key (DEKs, software-based key storage, and KEKs) is encrypted by keys of equal or greater security strength using one of the selected methods.	This RBG in the Secure Enclave has been analyzed for compliance with the requirements of FCS_RBG_EXT.1 in the proprietary EAR, which has been provided to NIAP.
	If a KDF is used, the evaluator shall ensure that the TSS includes a description of the key derivation function and shall verify the key derivation uses an approved derivation mode and key expansion algorithm according to SP 800-108.	which has been provided to tvict .
FCS_CKM_EXT.4.1 {MDF} {VPN} {WLAN} {AGENT} FCS_CKM_EXT.4.2 {MDF}{VPN}	Lists each type of plaintext key material (DEKs, software-based key storage, KEKs, trusted channel keys, passwords, etc.) and its generation and storage location.	See 8.3.1 Overview of Key Management Table 6: Summary of keys and persistent secrets in iOS 12.
	Describes when each type of key material is cleared (for example, on system power off, on wipe function, on disconnection of trusted channels, when no longer needed by the trusted channel per the protocol, when transitioning to the locked state, and possibly including immediately after use, while in the locked state, etc.).	Table 7: Summary of keys and persistent secrets used by the Agent
	Lists, for each type of key, the type of clearing procedure that is performed (cryptographic erase, overwrite with zeros, overwrite with random pattern, or block erase).	
	If different types of memory are used to store the materials to be protected, the TSS describes the clearing procedure in terms of the memory in which the data are stored.	
FCS_CKM_EXT.5.1 {MDF} FCS_CKM_EXT.5.2 {MDF}	Describes how the device is wiped; and the type of clearing procedure that is performed (cryptographic erase or overwrite) and, if overwrite is performed, the overwrite procedure (overwrite with zeros, overwrite three or more times by a different alternating pattern, overwrite with random pattern, or block erase).	See 8.3.1 Overview of Key Management Figure 5: Key Hierarchy in iOS
	If different types of memory are used to store the data to be protected, the TSS describes the clearing procedure in terms of the memory in which the data are stored.	

SFR	TSS Requirements from Assurance Activities	TSS Section /Reference
FCS_CKM_EXT.6.1 {MDF}	Contains a description regarding the salt generation, including which algorithms on the TOE require salts. The salt is generated using an RBG described in FCS_RBG_EXT.1.	See 8.2 Hardware Protection Functions
	For PBKDF derivation of KEKs, this assurance activity may be performed in conjunction with FCS_CKM_EXT.3.2.	
FCS_CKM_EXT.7.1 {MDF}	See FCS_CKM_EXT.1.	See FCS_CKM_EXT.1
FCS_COP.1.1(1) {MDF} {VPN} {AGENT} {WLAN}	There is no TSS assurance activity for this SFR.	
FCS_COP.1.1(2) {MDF} {VPN} {AGENT} {WLAN}	Documents the association of the hash function with other TSF cryptographic functions.	8.3 Cryptographic Support Table 8: Explanation of usage for cryptographic functions in the cryptographic modules CAVS certificates listed in the Assurance Activity Report
FCS_COP.1.1(3) {MDF} {VPN} {AGENT} {WLAN}	There is no TSS assurance activity for this SFR.	
FCS_COP.1.1(4) {MDF} {VPN} {AGENT} {WLAN}	Specifies the following values used by the keyed-hash message authentication code (HMAC) function: key length, hash function used, block size, and output MAC length used.	Table 8: Explanation of usage for cryptographicfunctions in the cryptographic modules
	If any manipulation of the key is performed in forming the submask that will be used to form the KEK, that process shall be described.	8.3 Cryptographic Support 8.4.8 Keyed Hash
FCS_COP.1.1(5) {MDF} {AGENT} {WLAN}	Describes the method by which the password is first encoded and then fed to the SHA algorithm.	8.3.1 Overview of Key Management 8.3.1.1 Password based key derivation
	Describes the settings for the algorithm (padding, blocking, etc.) and are supported by the selections in this component as well as the selections concerning the hash function itself.	
	Describes how the output of the hash function is used to form the submask that will be input into the function and is the same length as the KEK as specified in FCS_CKM_EXT.3.	

SFR	TSS Requirements from Assurance Activities	TSS Section /Reference
FCS_HTTPS_EXT.1.1 {MDF} {AGENT} FCS_HTTPS_EXT.1.2 {MDF} {AGENT} FCS_HTTPS_EXT.1.3 {MDF} {AGENT}	There is no TSS assurance activity for this SFR.	
FCS_IPSEC_EXT.1.1 {VPN}	Describes how the IPsec capabilities are implemented and how a packet is processed.	8.9.4 VPN 8.9.4.1 AlwaysOn VPN
	Details the relationship between the client and the underlying platform, including which aspects are implemented by the client, and those that are provided by the underlying platform.	8.9.4.2 IPsec General
	Describes how the client interacts with the platforms network stack.	
	If the SPD is implemented by the client, then the TSS describes how the SPD is implemented and the rules for processing both inbound and outbound packets in terms of the IPsec policy.	
	Describes the rules that are available and the resulting actions available after matching a rule.	
	Describes how the available rules and actions form the SPD using terms defined in RFC 4301 such as BYPASS, DISCARD, and PROTECT actions is sufficient to determine which rules will be applied given the rule structure implemented by the TOE.	
	The description of rule processing (for both inbound and outbound packets) is sufficient to determine the action that will be applied, especially in the case where two different rules may apply. This description shall cover both the initial packets (that is, no security association (SA) is established on the interface or for that particular packet) as well as packets that are part of an established SA.	
	If the SPD is implemented by the underlying platform, then the TSS describes how the client interacts with the platform to establish and populate the SPD, including the identification of the platform's interfaces that are used by the client.	
FCS_IPSEC_EXT.1.2{VPN}	States that the VPN can be established to operate in tunnel mode and/or transport mode (as selected).	8.9.4 VPN 8.9.4.3 IPsec Characteristics

SFR	TSS Requirements from Assurance Activities	TSS Section /Reference
FCS_IPSEC_EXT.1.3{VPN}	Describes how a packet is processed against the SPD and that if no "rules" are found to match, that a final rule exists, either implicitly or explicitly, that causes the network packet to be discarded.	8.9.4 VPN 8.9.4.2 IPsec General
FCS_IPSEC_EXT.1.4{VPN}	States that the algorithms AES-GCM-128, AES-GCM-256, AES-CBC-128 and AES-CBC-256 are implemented.	8.9.4 VPN 8.9.4.3 IPsec Characteristics
FCS_IPSEC_EXT.1.5 {VPN}	States that IKEv2 is implemented.	8.9.4 VPN 8.9.4.3 IPsec Characteristics
FCS_IPSEC_EXT.1.6{VPN}	Identifies the algorithms used for encrypting the IKEv2 payload (AES-CBC-128, AES-CBC-256, AES-GCM-128, AES-GCM-256).	8.9.4 VPN 8.9.4.3 IPsec Characteristics
FCS_IPSEC_EXT.1.7{VPN}	There is no TSS assurance activity for this SFR.	
FCS_IPSEC_EXT.1.8{VPN}	Lists the supported DH groups Describes how a particular DH group is specified/negotiated with a peer.	8.9.4 VPN 8.9.4.3 IPsec Characteristics 8.9.4.5 IKE
FCS_IPSEC_EXT.1.9{VPN} FCS_IPSEC_EXT.1.10{VPN}	Describes, for each DH group supported, the process for generating "x" (as defined in FCS_IPSEC_EXT.1.9) and each nonce. Indicates that the random number generated that meets the requirements in this PP-Module is used, and that the length of "x" and the nonces meet the stipulations in the requirement.	8.9.4 VPN 8.9.4.5 IKE
FCS_IPSEC_EXT.1.11{VPN} FCS_IPSEC_EXT.1.12{VPN} FCS_IPSEC_EXT.1.13{VPN}	Identifies RSA and/or ECDSA as being used to perform peer authentication.Describes how the TOE compares the peer's presented identifier to the reference identifier, including whether the certificate presented identifier is compared to the ID payload presented identifier, which field(s) of the certificate are used as the presented identifier (DN, Common Name, or SAN), and, if multiple fields are supported, the logical order comparison.If the ST author assigned an additional identifier type, the TSS description shall also include a description of that type and the method by which that type is compared to the peer's presented certificate.	8.9.4 VPN 8.9.4.3 IPsec Characteristics 8.9.4.4 Peer authentication

SFR	TSS Requirements from Assurance Activities	TSS Section /Reference
FCS_IPSEC_EXT.1.14{VPN}	Describes the potential strengths (in terms of the number of bits in the symmetric key) of the algorithms that are allowed for the IKE and ESP exchanges.	8.9.4 VPN 8.9.4.5 IKE
	Describes the checks that are done when negotiating IKEv2 CHILD_SA suites to ensure that the strength (in terms of the number of bits of key in the symmetric algorithm) of the negotiated algorithm is less than or equal to that of the IKE SA this is protecting the negotiation.	
FCS_IV_EXT.1.1 {MDF}	Describes the encryption of all keys.	Section 8.3.1 Overview of Key Management
	Describes that the formation of the IVs for each key encrypted by the same KEK meets FCS_IV_EXT.1.	Figure 5: Key Hierarchy in iOS
FCS_RBG_EXT.1.1 {MDF}{VPN}{WLAN}{AGENT} FCS_RBG_EXT.1.2 {MDF}{VPN}{WLAN}{AGENT} FCS_RBG_EXT.1.3 {MDF}{VPN}{WLAN}{AGENT}	There is no TSS assurance activity for this SFR.	A proprietary Entropy Assessment Report (EAR) has been produced and is on file with NIAP.
FCS_SRV_EXT.1.1 {MDF}	There is no TSS assurance activity for this SFR.	
FCS_STG_EXT.1.1 {MDF}	Describes that the TOE implements the required secure key storage.	8.3.1 Overview of Key Management
FCS_STG_EXT.1.2 {MDF} FCS_STG_EXT.1.3 {MDF} FCS_STG_EXT.1.4 {MDF} FCS_STG_EXT.1.5 {MDF}	Contains a description of the key storage mechanism that justifies the selection of "mutable hardware" or "software-based".	8.4.6, Keychain Data Protection
FCS_STG_EXT.2.1{MDF}{VPN}	Includes a key hierarchy description of the protection of each DEK for data-at- rest, of software-based key storage, of long-term trusted channel keys, and of KEK related to the protection of the DEKs, long-term trusted channel keys, and software-based key storage. This description includes a diagram of the hierarchy implemented by the TOE indicates how the functionality described by FCS_RBG_EXT.1 is invoked to generate DEKs (FCS_CKM_EXT.2), the key size (FCS_CKM_EXT.2 and FCS_CKM_EXT.3) for each key, how each KEK is formed (generated, derived, or combined according to FCS_CKM_EXT.3), the integrity protection method for each encrypted key (FCS_STG_EXT.3), and the IV generation for each key encrypted by the same KEK (FCS_IV_EXT.1).	8.3.1 Overview of Key Management Figure 5: Key Hierarchy in iOS

SFR	TSS Requirements from Assurance Activities	TSS Section /Reference
FCS_STG_EXT.2.1{MDF}{VPN}	States in the key hierarchy description in that each DEK and software-stored key is encrypted according to FCS_STG_EXT.2.	8.3.1 Overview of Key Management Figure 5: Key Hierarchy in iOS
FCS_STG_EXT.3.1 {MDF} FCS_STG_EXT.3.2 {MDF}	States in the key hierarchy description that each encrypted key is integrity protected according to one of the options in FCS_STG_EXT.3.	8.3.1 Overview of Key Management
FCS_STG_EXT.4.1{AGENT}	Lists each persistent secret (credential, secret key) and private key needed to meet the requirements in the ST, for what purpose it is used, and, for each platform listed as supported in the ST, how it is stored. States that the Agent calls a platform-provided API to store persistent secrets and private keys.	8.3.1 Overview of Key Management 8.3.1.1 Password based Key derivation 8.3.2 Storage of Persistent Secrets and Private Keys by the Agent
FCS_TLSC_EXT.1.1 {MDF}{AGENT}	Provides a description of the implementation of this protocol in the TSS to ensure that the ciphersuites supported are specified and include those listed for this component.	8.9.1 EAP-TLS and TLS
FCS_TLSC_EXT.1.2 {MDF} {AGENT}	Describes the client's method of establishing all reference identifiers from the application-configured reference identifier, including which types of reference identifiers are supported and whether IP addresses and wildcards are supported. Identifies whether and the manner in which certificate pinning is supported or used by the TOE.	8.9.1 EAP-TLS and TLS
FCS_TLSC_EXT.1.3 {MDF}{AGENT}	There is no TSS assurance activity for this SFR.	
FCS_TLSC_EXT.1.4 {MDF}{AGENT}	Describes (for FIA_X509_EXT.2. the use of client-side certificates for TLS mutual authentication.	8.5.2 Certificates
FCS_TLSC_EXT.1.1 {WLAN} FCS_TLSC_EXT.1.2 {WLAN} FCS_TLSC_EXT.1.3 {WLAN} FCS_TLSC_EXT.1.4 {WLAN} FCS_TLSC_EXT.1.4 {WLAN} FCS_TLSC_EXT.1.5 {WLAN} FCS_TLSC_EXT.1.6 {WLAN}	Describes the implementation of this protocol in the TSS to ensure that the ciphersuites supported are specified. The ciphersuites specified include those listed for this component.	8.5.2 Certificates 8.9.1 EAP-TLS and TLS
FCS_TLSC_EXT.2.1 {MDF}	Describes the Supported Elliptic Curves Extension and whether the required behavior is performed by default or may be configured.	8.9.1 EAP-TLS and TLS

SFR	TSS Requirements from Assurance Activities	TSS Section /Reference
	FDP	
FDP_ACF_EXT.1.1 {MDF}	Lists all system services available for use by an application.	8.4.1 Protection of Files
	Describes how applications interface with these system services, and the means by which these system services are protected by the TSF.	8.4.2 Application Access to Files 8.4.5 Restricting Applications Access to Services
	 Describes which of the following categories each system service falls in: No applications are allowed access Privileged applications are allowed access Applications are allowed access by user authorization All applications are allowed access 	
	Describes how privileges are granted to third-party applications.	
	Describes for both types of privileged applications, how and when the privileges are verified and how the TSF prevents unprivileged applications from accessing those services.	
	Identifies for any services for which the user may grant access, whether the user is prompted for authorization when the application is installed, or during runtime.	
FDP_ACF_EXT.1.2 {MDF}	Describes which data sharing is permitted between applications, which data sharing is not permitted, and how disallowed sharing is prevented.	8.4.1 Protection of Files and8.4.2 Application Access to Files8.4.5 Restricting Applications Access toServices
FDP_DAR_EXT.1.1{MDF} FDP_DAR_EXT.1.2 {MDF}	Indicates which data is protected by the DAR implementation and what data is considered TSF data. This data includes all protected data.	8.3.1 Overview of Key Management 8.4.6 Keychain Data Protection Figure 5: Key Hierarchy in iOS
FDP_DAR_EXT.2.1 {MDF}	Describes which data stored by the TSF is treated as sensitive.	8.4.6 Keychain Data Protection Table 9: Keychain to File-system Mapping
	Describes the mechanism that is provided for applications to use to mark data and keys as sensitive.	
	Contains information reflecting how data and keys marked in this manner are distinguished from data and keys that are not.	

SFR	TSS Requirements from Assurance Activities	TSS Section /Reference
FDP_DAR_EXT.2.2 {MDF}	Describes the process of receiving sensitive data while the device is in a locked state.	8.4.6 Keychain Data Protection Table 9: Keychain to File-system Mapping
	Indicates if sensitive data that may be received in the locked state is treated differently than sensitive data that cannot be received in the locked state.	
	Describes the key scheme for encrypting and storing the received data, which must involve an asymmetric key and must prevent the sensitive data-at-rest from being decrypted by wiping all key material used to derive or encrypt the data.	
FDP_DAR_EXT.2.3 {MDF}	Includes the symmetric encryption keys in the key hierarchy section for (DEKs) used to encrypt sensitive data.	8.4.6 Keychain Data Protection Table 9: Keychain to File-system Mapping
	Includes the protection of any private keys of the asymmetric pairs.	
	Describes that any private keys that are not wiped and are stored by the TSF are stored encrypted by a key encrypted with (or chain to a KEK encrypted with) the REK and password-derived or biometric-unlocked KEK.	
FDP_DAR_EXT.2.4 {MDF}	Includes a description of the actions taken by the TSF for the purposes of DAR upon transitioning to the unlocked state.	8.4.6 Keychain Data Protection Table 9: Keychain to File-system Mapping
	Describes that these actions minimally include decrypting all received data using the asymmetric key scheme and re-encrypting with the symmetric key scheme used to store data while the device is unlocked.	
FDP_IFC_EXT.1.1 {MDF}	Describes the routing of IP traffic through processes on the TSF when a VPN client is enabled.	8.9.4.1 AlwaysOn VPN
	Indicates which traffic does not go through the VPN and which traffic does and that a configuration exists for each baseband protocol in which only the traffic identified by the ST author as necessary for establishing the VPN connection (IKE traffic and perhaps HTTPS or DNS traffic) is not encapsulated by the VPN protocol (IPsec).	
	Describes any differences in the routing of IP traffic when using any supported baseband protocols (e.g. Wi-Fi or, LTE).	

SFR	TSS Requirements from Assurance Activities	TSS Section /Reference
FDP_IFC_EXT.1.1{VPN}	Describes the routing of IP traffic through processes on the TSF when a VPN client is enabled.	8.9.4.1 AlwaysOn VPN
	Indicates which traffic does not go through the VPN and which traffic does and that a configuration exists for each baseband protocol in which only the traffic identified by the ST author as necessary for establishing the VPN connection (IKE traffic and perhaps HTTPS or DNS traffic) is not encapsulated by the VPN protocol (IPsec).	
	Identifies in the TSS section any differences in the routing of IP traffic when using any supported baseband protocols (e.g. WiFi or, LTE).	
FDP_PBA_EXT.1.1{MDF}	Describes the activities that happen during biometric authentication.	8.6.3 Biometric Authentication Factors
FDP_RIP.2.1 {VPN}	Describes (for each supported platform) the extent to which the client processes network packets and addresses the FDP_RIP.2 requirement.	8.2.2 Memory Protection 8.7.5 Domain Isolation
FDP_STG_EXT.1.1 {MDF}	Describes the Trust Anchor Database implemented that contain certificates used to meet the requirements of this PP.	8.5.2 Certificates
	Contains information pertaining to how certificates are loaded into the store, and how the store is protected from unauthorized access in accordance with the permissions established in FMT_SMF_EXT.1 and FMT_MOF_EXT.1.1.	
FDP_UPC_EXT.1.1 {MDF} FDP_UPC_EXT.1.2 {MDF}	Describes that all protocols listed in the TSS are specified and included in the requirements in the ST.	8.9 Trusted Path/Channels (FTP)

SFR	TSS Requirements from Assurance Activities	TSS Section /Reference
	FIA	
FIA_AFL_EXT.1.1 {MDF} FIA_AFL_EXT.1.2 {MDF} FIA_AFL_EXT.1.3 {MDF} FIA_AFL_EXT.1.4 {MDF}	Describes that a value corresponding to the number of unsuccessful authentication attempts since the last successful authentication is kept for each Authentication Factor interface.	8.6.2 Configuration Profiles 8.5 Identification and Authentication (FIA)
FIA_AFL_EXT.1.5 {MDF} FIA_AFL_EXT.1.6 {MDF}	Describes if and how this value is maintained when the TOE loses power, either through a graceful powered off or an ungraceful loss of power and that if the value is not maintained, the interface is after another interface in the boot sequence for which the value is maintained.	
	If the TOE supports multiple authentication mechanisms, the description also includes how the unsuccessful authentication attempts for each mechanism selected in FIA_UAU.5.1 is handled.	
	Describes if each authentication mechanism utilizes its own counter or if multiple authentication mechanisms utilize a shared counter. If multiple authentication mechanisms utilize a shared counter, the evaluator shall verify that the TSS describes this interaction.	
	Describes how the process used to determine if the authentication attempt was successful and that that the counter would be updated even if power to the device is cut immediately following notifying the TOE user if the authentication attempt was successful or not.	
FIA_BLT_EXT.1.1 {MDF}	Describes when user permission is required for Bluetooth pairing, and that this description mandates explicit user authorization via manual input for all Bluetooth pairing, including application use of the Bluetooth trusted channel and situations where temporary (non-bonded) connections are formed.	8.9.2 Bluetooth
FIA_BLT_EXT.2.1 {MDF}	Describes how data transfer of any type is prevented before the Bluetooth pairing is completed.	8.9.2 Bluetooth
	Specifically calls out any supported RFCOMM and L2CAP data transfer mechanisms	

SFR	TSS Requirements from Assurance Activities	TSS Section /Reference
FIA_BLT_EXT.3.1 {MDF}	Describes how Bluetooth connections are maintained such that two devices with the same Bluetooth device address are not simultaneously connected and such that the initial connection is not superseded by any following connection attempts.	8.9.2 Bluetooth
FIA_BLT_EXT.4.1 {MDF}	There is no TSS assurance activity for this SFR.	
FIA_BMG_EXT.1.1(1) {MDF}(Touch ID Gen.1) FIA_BMG_EXT.1.1(2) {MDF}(Touch ID Gen.2 and Gen.3) FIA_BMG_EXT.1.1(3) {MDF}(Face ID A 11 Bionic) FIA_BMG_EXT.1.1(4) {MDF}(Face ID A12 Bionic) FIA_BMG_EXT.1.1(5) {MDF}(Face ID A12X Bioinic)	Contains evidence supporting the testing and calculations completed to determine the FAR and FRR. Contains evidence of how many imposters were used for testing, whether online or offline testing was used and if offline testing was completed, evidence describing the differences between the biometric system used for testing and the TOE in the evaluated configuration, if any. Describes how imposters are compared to enrolled users.	8.5.1 Biometric Authentication Note: Some of the required, related information has been provided to NIAP in a separate proprietary ST.
FIA_BMG_EXT.1.2(1) {MDF}(Touch ID) FIA_BMG_EXT.1.2(2) {MDF}(Face ID)	Indicates which SAFAR the TOE is targeting and contains evidence supporting the calculations, per Appendix H.3, completed to determine the SAFAR. Contains evidence of how the authentication factors interact, per FIA_UAU.5.2 and FIA_AFL_EXT.1. Contains the combination(s) of authentication factors needed to meet the SAFAR, and the number of attempts for each authentication factor the TOE is configured to allow.	8.5.1 Biometric Authentication Note: Some of the required, related information has been provided to NIAP in a separate proprietary ST.
FIA_BMG_EXT.2.1(1) {MDF}(Touch ID) FIA_BMG_EXT.2.1(2) {MDF}(Face ID)	Describes how the quality of samples used to create the authentication template at enrollment are verified. As well as the quality standard that the validation method uses to perform the assessment.	8.5.1.4 Biometric Sample Quality
FIA_BMG_EXT.3.1(1) {MDF}(Touch ID) FIA_BMG_EXT.3.1(2) {MDF}(Face ID)	Describes how the quality of samples used to verify authentication are verified. As well as the quality standard that the validation method uses to perform the assessment.	8.5.1.4 Biometric Sample Quality
FIA_BMG_EXT.5.1 {MDF}	Describes how the matching algorithm addresses properly formatted templates with unusual data properties, incorrect syntax, or low quality.	8.5.1.4 Biometric Sample Quality

SFR	TSS Requirements from Assurance Activities	TSS Section /Reference
FIA_ENR_EXT.2.1 {AGENT}	Describes which types of reference identifiers are acceptable and how the identifier is specified.	8.5.3 MDM Server Reference ID Table 10: MDM Server Reference Identifiers
FIA_PAE_EXT.1.1 {WLAN}	There is no TSS assurance activity for this SFR.	
FIA_PMG_EXT.1.1 {MDF}	There is no TSS assurance activity for this SFR.	
FIA_TRT_EXT.1.1 {MDF}	Describes the method by which authentication attempts are not able to be automated.	8.5 Identification and Authentication (FIA)
	Describes either how the TSF disables authentication via external interfaces (other than the ordinary user interface) or how authentication attempts are delayed in order to slow automated entry and shall ensure that this delay totals at least 500 milliseconds over 10 attempts for all authentication mechanisms selected in FIA_UAU.5.1.	
FIA_UAU.5.1 {MDF} FIA_UAU.5.2 {MDF}	Describes each mechanism provided to support user authentication and the rules describing how the authentication mechanism(s) provide authentication.	8.5 Identification and Authentication (FIA)
FIA_UAU.6.1(1) {MDF}	There is no TSS assurance activity for this SFR.	
FIA_UAU.6.1(2) {MDF}	There is no TSS assurance activity for this SFR.	
FIA_UAU.7.1 {MDF}	Describes the means of obscuring the authentication entry, for all authentication methods specified in FIA_UAU.5.1.	8.5 Identification and Authentication (FIA)
FIA_UAU_EXT.1.1 {MDF}	Describes the process for decrypting protected data and keys and that this process requires the user to enter a Password Authentication Factor and, in accordance with FCS_CKM_EXT.3, derives a KEK, which is used to protect the software-based secure key storage and (optionally) DEK(s) for sensitive data, in accordance with FCS_STG_EXT.2.	8.3.1 Overview of Key Management
FIA_UAU_EXT.2.1 {MDF} FIA_UAU_EXT.2.2 {MDF}	Describes the actions allowed by unauthorized users in the locked state.	8.5 Identification and Authentication (FIA)

SFR	TSS Requirements from Assurance Activities	TSS Section /Reference
FIA_X509_EXT.1.1 {MDF} {VPN} {AGENT} FIA_X509_EXT.1.2 {MDF} {VPN} {AGENT}	Describes where the check of validity of the certificates takes place. describes the certificate path validation algorithm.	8.5.2 Certificates
FIA_X509_EXT.2.1 {MDF} {VPN} {AGENT} FIA_X509_EXT.2.2 {MDF} {VPN} {AGENT}	 Describes how the TOE chooses which certificates to use, and any necessary instructions in the administrative guidance for configuring the operating environment so that the TOE can use the certificates. Describes the behavior of the TOE when a connection cannot be established during the validity check of a certificate used in establishing a trusted channel. describes any distinctions between trusted channels. 	8.5.2 Certificates
FIA_X509_EXT.2.1/WLAN {WLAN}	Describes how the TOE chooses which certificates to use, and any necessary instructions in the administrative guidance for configuring the operating environment so that the TOE can use the certificates.	8.9.3 Wireless LAN.
	Describes the behavior of the TOE when a connection cannot be established during the validity check of a certificate used in establishing a trusted channel.	
	Describes any distinctions between trusted channels.	
FIA_X509_EXT.2.2 {WLAN}	See FIA_X509_EXT.2.1	See FIA_X509_EXT.2.1
FIA_X509_EXT.3.1 {MDF} {AGENT}	There is no TSS assurance activity for this SFR.	
FIA_X509_EXT.3.2 {MDF} {AGENT}	There is no TSS assurance activity for this SFR.	

SFR	TSS Requirements from Assurance Activities	TSS Section /Reference
	FMT	•
FMT_MOF_EXT.1.1 {MDF}	Describes those management functions that may only be performed by the user and that the TSS does not include an Administrator API for any of these management functions.	Table 4: Management Functions
FMT_MOF_EXT.1.2 {MDF}	Describes those management functions that may be performed by the Administrator, including how the user is prevented from accessing, performing, or relaxing the function (if applicable), and how applications/APIs are prevented from modifying the Administrator configuration.	Table 4: Management Functions8.6.2 Configuration Profiles
	Describes any functionality that is affected by administrator-configured policy and how.	
FMT_POL_EXT.2.1 {AGENT}	Describes how the candidate policies are obtained by the MDM Agent; the processing associated with verifying the digital signature of the policy updates; and the actions that take place for successful (signature was verified) and unsuccessful (signature could not be verified) cases.	8.6.2 Configuration Profiles
	Identifies the software components that are performing the processing.	
FMT_POL_EXT.2.2 {AGENT}	See FIA_X509_EXT.1.1 and FIA_X509_EXT.2.1	See FIA_X509_EXT.1.1 & FIA_X509_EXT.2.1
FMT_SMF_EXT.1.1 {MDF}	Describes all management functions, what role(s) can perform each function, and how these functions are (or can be) restricted to the roles identified by FMT_MOF_EXT.1.	8.6 Specification of Management Functions (FMT) Table 4: Management Functions
	Function 1: Defines the allowable policy options: the range of values for both password length and lifetime, and a description of complexity to include character set and complexity policies.	8.5 Identification and Authentication (FIA) 8.6.2 Configuration Profiles
	Function 2: Defines the range of values for both timeout period and number of authentication failures for all supported authentication mechanisms.	8.5 Identification and Authentication (FIA) 8.6.2 Configuration Profiles
	Function 3: There is no TSS assurance activity for this SFR.	

SFR	TSS Requirements from Assurance Activities	TSS Section /Reference
	Function 4: Describes each radio and an indication of if the radio can be enabled/disabled along with what role can do so.	8.6.5 Radios Table 1: Devices Covered by the Evaluation Table 4: Management Functions
	Describes the frequency ranges at which each radio operates is included in the TSS.	
	Function 5: Describes each collection device and an indication of if it can be enabled/disabled along with what role can do so.	8.6.2 Configuration Profiles 8.6.6 Audio and Visual collection devices Table 4: Management Functions
	Function 6: There is no TSS assurance activity for this function.	
	Function 7: There is no TSS assurance activity for this function.	
	Function 8: Describes the allowable application installation policy options based on the selection included in the ST.	8.6.2 Configuration Profiles
	Function 9: Describes each category of keys/secrets that can be imported into the TSF's secure key storage.	8.3.1 Overview of Key Management Table 6: Summary of keys and persistent secrets in iOS 12
	Function 10: See Function 9	See Function 9
	Function 11: There is no TSS assurance activity for this function.	
	Function 12: Describes each additional category of X.509 certificates and their use within the TSF.	8.5.2 Certificates

SFR	TSS Requirements from Assurance Activities	TSS Section /Reference
	Function 13: Describes each management function that will be enforced by the enterprise once the device is enrolled.	8.6.2 Configuration Profiles
	Function 14: Indicates which applications can be removed along with what role can do so	8.6.2 Configuration Profiles
	Function 15: There is no TSS assurance activity for this function.	
	Function 16: There is no TSS assurance activity for this function.	
	Function 17: There is no TSS assurance activity for this function.	
	Function 18: Describes the Bluetooth profiles and services supported and the Bluetooth security modes and levels supported by the TOE.	8.9.2 Bluetooth Function e), h) and j) are NOT selected.
	Describes the method by which the level of security for pairings are managed, including whether the setting is performed for each pairing or is a global setting.	Function i) is selected.
	Function 19: There is no TSS assurance activity for this function.	
	Function 22: There is no TSS assurance activity for this function.	
	Function 23: States if the TOE supports a BAF.	8.6.3 Biometric Authentication Factors
	Describes the procedure to enable/disable the BAF.	
	Function 28 There is no TSS assurance activity for this function.	

SFR	TSS Requirements from Assurance Activities	TSS Section /Reference
	Function 30: There is no TSS assurance activity for this function.	
	Function 33: There is no TSS assurance activity for this function.	
	Function 36: Describes any restrictions in banner settings.	8.8.3 Lock Screen / Access Banner Display
	Function 37: There is no TSS assurance activity for this function.	
	Function 45: Contains guidance to configure the VPN as Always-On.	8.9.4.1 AlwaysOn VPN
FMT_SMF_EXT.1.1/WLAN {WLAN}	There is no TSS assurance activity for this SFR.	
FMT_SMF.1.1/VPN {VPN}	Describes the client credentials and how they are used by the TOE.	8.6.7 VPN Certificate Credentials 8.9.4.4 Peer authentication
FMT_SMF_EXT.2.1 {MDF}	Describes all available remediation actions, when they are available for use, and any other administrator-configured triggers, and how the remediation actions are provided to the administrator.	8.3.1 Overview of Key Management 8.6.4 Unenrollment
FMT_SMF_EXT.3.1 {AGENT}	Describes the any assigned functions and that these functions are documented as supported by the platform.	8.6.1 Enrollment
	Lists any differences between management functions and policies for each supported Mobile Device.	
FMT_SMF_EXT.3.2 {AGENT}	Describes the methods in which the MDM Agent can be enrolled. Makes clear if the MDM Agent supports multiple interfaces for enrollment and configuration.	8.6.1 Enrollment 8.6.4 Unenrollment
FMT_UNR_EXT.1.1 {AGENT}	Describes the mechanism used to prevent users from unenrolling or the remediation actions applied when unenrolled.	8.6.4 Unenrollment

SFR	TSS Requirements from Assurance Activities	TSS Section /Reference
	FPT	
FPT_AEX_EXT.1.1 {MDF} FPT_AEX_EXT.1.2 {MDF}	Describes how the 8 bits are generated and provides a justification as to why those bits are unpredictable.	8.7.5 Domain Isolation
FPT_AEX_EXT.2.1 {MDF}	Describes of the memory management unit (MMU), and documents the ability of the MMU to enforce read, write, and execute permissions on all pages of virtual memory.	8.7.5 Domain Isolation
FPT_AEX_EXT.3.1 {MDF}	Describes the stack-based buffer overflow protections implemented in the TSF software which runs in the non-privileged execution mode of the application processor.	8.7.5 Domain Isolation 8.11 Inventory of TSF binaries and libraries Note: The inventory is considered proprietary
	Contains an inventory of TSF binaries and libraries, indicating those that implement stack-based buffer overflow protections as well as those that do not. provides a rationale for those binaries and libraries that are not protected in this manner.	and has been provided to NIAP in a separate proprietary ST.
FPT_AEX_EXT.4.1 {MDF} FPT_AEX_EXT.4.2 {MDF}	Describes the mechanisms that are in place that prevents non-TSF software from modifying the TSF software or TSF data that governs the behavior of the TSF.	8.7.5 Domain Isolation
	Describes how the TSF ensures that the address spaces of applications are kept separate from one another.	
	If no USSD or MMI codes are available, description of the method by which actions prescribed by these codes are prevented.	
	Documents any TSF data which may be accessed and modified over a wired interface in auxiliary boot modes.	
	Describes data, which is modified in support of update or restore of the device.	
	Describes the means by which unauthorized and undetected modification (that is, excluding cryptographically verified updates per FPT_TUD_EXT.2) of the TSF data over the wired interface in auxiliary boots modes is prevented.	

SFR	TSS Requirements from Assurance Activities	TSS Section /Reference
FPT_JTA_EXT.1.1 {MDF}	Explains the location of the JTAG ports on the TSF, to include the order of the ports (i.e. Data In, Data Out, Clock, etc.).	8.7.2 Joint Test Action Group (JTAG) Disablement
	Describes how access to the JTAG is controlled by a signing key.	
	Describes when the JTAG can be accessed, i.e. what has the access to the signing key.	
FPT_KST_EXT.1.1 {MDF}	Contains a description of the activities that happen on power-up and password authentication relating to the decryption of DEKs, stored keys, and data.	8 TOE Summary Specification (TSS) 8.3.1 Overview of Key Management
	Describes how the cryptographic functions in the FCS requirements are being used to perform the encryption functions, including how the KEKs, DEKs, and stored keys are unwrapped, saved, and used by the TOE so as to prevent plaintext from being written to non-volatile storage.	8.2.1 The Secure Enclave
	Describes, for each power-down scenario how the TOE ensures that all keys in non-volatile storage are not stored in plaintext.	
	Describes how other functions available in the system ensure that no unencrypted key material is present in persistent storage.	
	Describes that key material is not written unencrypted to the persistent storage.	
	For each BAF selected in FIA_UAU.5.1, describes the activities that happen on biometric authentication, relating to the decryption of DEKs, stored keys, and data. In addition, how the system ensures that the biometric keying material is not stored unencrypted in persistent storage.	

SFR	TSS Requirements from Assurance Activities	TSS Section /Reference
FPT_KST_EXT.2.1 {MDF}	Describes the TOE security boundary.	8 TOE Summary Specification (TSS) 8.3.1 Overview of Key Management 8.2.1 The Secure Enclave
	Contains a description of the activities that happen on power-up and password authentication relating to the decryption of DEKs, stored keys, and data.	
	Describes how other functions available in the system ensure that no unencrypted key material is transmitted outside the security boundary of the TOE.	
	Describes that key material is not transmitted outside the security boundary of the TOE.	
	For each BAF selected in FIA_UAU.5.1 contains a description of the activities that happen on biometric authentication, including how any plaintext material, including critical security parameters and results of biometric algorithms, are protected and accessed.	
	Describes how functions available in the biometric algorithms ensure that no unencrypted plaintext material, including critical security parameters and intermediate results, is transmitted outside the security boundary of the TOE or to other functions or systems that transmit information outside the security boundary of the TOE.	
FPT_KST_EXT.3.1 {MDF}	Provides a statement of their policy for handling and protecting keys.	8.2.1 The Secure Enclave
	Describes a policy in line with not exporting either plaintext DEKs, KEKs, or keys stored in the secure key storage.	
FPT_NOT_EXT.1.1{MDF}	Describes critical failures that may occur and the actions to be taken upon these critical failures.	8.7.9 Self-Tests
FPT_STM.1.1{MDF}	Lists each security function that makes use of time.	8.7.7 Time
	Describes how the time is maintained and considered reliable in the context of each of the time related functions.	
	Identifies whether the TSF uses a NTP server or the carrier's network time as the primary time sources.	

SFR	TSS Requirements from Assurance Activities	TSS Section /Reference
FPT_TST_EXT.1.1 {MDF} {AGENT}	Specifies the self-tests that are performed at start-up. This description must include an outline of the test procedures conducted by the TSF.	8.7.9 Self-Tests
	Includes any error states that they TSF may enter when self-tests fail, and the conditions and actions necessary to exit the error states and resume normal operation	
	Indicates these self-tests are run at start-up automatically, and do not involve any inputs from or actions by the user or operator.	
	The self-tests includes algorithm self-tests. The algorithm self-tests will typically be conducted using known answer tests.	
FPT_TST_EXT.1.1 /VPN {VPN} FPT_TST_EXT.1.2 {VPN}	Details the self-tests that are run by the TSF on start-up; this description includes an outline of what the tests are actually doing makes an argument that the tests are sufficient to demonstrate that the TSF is operating correctly.	8.7.9 Self-Tests describes in detail the self-tests that are run by the TSF on start-up
	Identifies and describes any of the tests that are performed by the TOE platform, describes how the integrity of stored TSF executable code is cryptographically verified when it is loaded for execution.	
	Makes an argument that the tests are sufficient to demonstrate that the integrity of stored TSF executable code has not been compromised.	
	Describes the actions that take place for successful (e.g. hash verified) and unsuccessful (e.g., hash not verified) cases.	

SFR	TSS Requirements from Assurance Activities	TSS Section /Reference
FPT_TST_EXT.1.1 {WLAN} FPT_TST_EXT.1.2 {WLAN}	Details the self-tests that are run by the TSF on start-up; this description includes an outline of what the tests are actually doing (e.g., rather than saying "memory is tested", a description similar to "memory is tested by writing a value to each memory location and reading it back to ensure it is identical to what was written" shall be used).	8.7.9 Self-Tests
	Makes an argument that the tests are sufficient to demonstrate that the TSF is operating correctly.	
	Describes how to verify the integrity of stored TSF executable code when it is loaded for execution.	
	Makes an argument that the tests are sufficient to demonstrate that the integrity of stored TSF executable code has not been compromised. The evaluator also ensures that the TSS (or the operational guidance) describes the actions that take place for successful (e.g. hash verified) and unsuccessful (e.g., hash not verified) cases.	
FPT_TST_EXT.2.1(1) {MDF} FPT_TST_EXT.3.1 {MDF}	Describes the boot procedures, including a description of the entire bootchain, of the software for the TSF's Application Processor.	8.7.1 Secure Boot
	Describes that before loading the bootloader(s) for the operating system and the kernel, all bootloaders and the kernel software itself is cryptographically verified.	
	For each additional category of executable code verified before execution, describes how that software is cryptographically verified.	
	Contains a justification for the protection of the cryptographic key or hash, preventing it from being modified by unverified or unauthenticated software.	
	Describes the protection afforded to the mechanism performing the cryptographic verification.	
FPT_TUD_EXT.1.1 {MDF}{VPN} FPT_TUD_EXT.1.2 {MDF}{VPN} FPT_TUD_EXT.1.3 {MDF}{VPN}	There is no TSS assurance activity for this SFR.	

SFR	TSS Requirements from Assurance Activities	TSS Section /Reference
FPT_TUD_EXT.2.1 {MDF} FPT_TUD_EXT.2.2 {MDF} FPT_TUD_EXT.2.3 {MDF}	Describes all TSF software update mechanisms for updating the system software.	8.7.3 Secure Software Update
	Includes a description of the digital signature verification of the software before installation and that installation fails if the verification fails.	
	All software and firmware involved in updating the TSF is described and, if multiple stages and software are indicated, that the software/firmware responsible for each stage is indicated and that the stage(s) which perform signature verification of the update are identified.	
	Describes the method by which the digital signature is verified and that the public key used to verify the signature is either hardware-protected or is validated to chain to a public key in the Trust Anchor Database.	
	If hardware-protection is selected, the method of hardware-protection is described and the justification why the public key may not be modified by unauthorized parties.	
	Describes that software updates to system software running on other processors (The SEP) is verified, the evaluator shall verify that these other processors are listed in the TSS and that the description includes the software update mechanism for these processors, if different than the update.	
FPT_TUD_EXT.2.4 {MDF}	Describes how mobile application software is verified at installation and uses a digital signature	8.7.3 Secure Software Update
FPT_TUD_EXT.3.1 {MDF}	See FPT_TUD_EXT.2.3 and FPT_TUD_EXT.4.1	See FPT_TUD_EXT.2.3 & FPT_TUD_EXT.4.1
FPT_TUD_EXT.4.1 {MDF}	Describes how mobile application software is verified at installation using a digital signature by a code signing certificate.	8.5.2 Certificates.
FPT_TUD_EXT.4.2 {MDF}	Describes the mechanism that prevents the TSF from installing software updates that are an older version that the currently installed version.	8.7.3 Secure Software Update

SFR	TSS Requirements from Assurance Activities	TSS Section /Reference
	FTA	
FTA_SSL_EXT.1.1 {MDF} FTA_SSL_EXT.1.2 {MDF} FTA_SSL_EXT.1.3 {MDF}	Describes the actions performed upon transitioning to the locked state. Describes the information allowed to be displayed to unauthorized users.	8.7.6 Device Locking8.6.2 Configuration Profiles8.3.1 Overview of Key Management
FTA_TAB.1.1 {MDF}	Describes when the banner is displayed.	8.8.3 Lock Screen / Access Banner Display
FTA_WSE_EXT.1.1 {WLAN}	Specifically defines all of the attributes that can be used to specify acceptable networks (access points).	8.8.2 Restricting Access to Wireless Networks

SFR	TSS Requirements from Assurance Activities	TSS Section /Reference
	FTP	
FTP_ITC_EXT.1.1(1) {VPN} FTP_ITC_EXT.1.2(1) {VPN} FTP_ITC_EXT.1.3(1) {VPN}	Describes the details of the TOE connecting to access points, VPN Gateways, and other trusted IT products in terms of the cryptographic protocols specified in the requirement, along with TOE-specific options or procedures that might not be reflected in the specifications.	Table 14: Protocols used for trusted channels 8.7.3 Secure Software Update.
	All protocols listed in the TSS are specified and included in the requirements in the ST.	
	If OTA updates are selected, the TSS shall describe which trusted channel protocol is initiated by the TOE and is used for updates.	
FTP_ITC_EXT.1.1(2) {AGENT} {MDF} FTP_ITC_EXT.1.2(2)	The TSS indicates the methods of Agent-Server communication along with how those communications are protected.	8.5.2 Certificates 8.5.3 MDM Server Reference ID
{AGENT} {MDF} FTP_ITC_EXT.1.3(2) {AGENT} {MDF}	Describes that all protocols listed in the TSS in support of remote TOE administration are consistent with those specified in the requirement, and are included in the requirements in the ST.	
FTP_ITC_EXT.1.1/WLAN (3) {WLAN} FTP_ITC_EXT.1.2/WLAN (3) {WLAN}	Describes the details of the TOE connecting to an access point in terms of the cryptographic protocols specified in the requirement, along with TOE-specific options or procedures that might not be reflected in the specification.	8.9.3 Wireless LAN 8.9.1 EAP-TLS and TLS
	All protocols listed in the TSS are specified and included in the requirements in the ST.	

Table 5: Mapping of SFR Assurance Activities to the TSS

8.2 Hardware Protection Functions

8.2.1 The Secure Enclave

The Secure Enclave is a coprocessor fabricated in the Apple A8, A8X, A9, A9X, A10 Fusion, A10X Fusion, A11 Bionic, A12 Bionic, and A12X Bionic processors. It utilizes its own secure boot and personalized software update separate from the application processor. It provides all cryptographic operations for Data Protection key management and maintains the integrity of Data Protection even if the kernel has been compromised.

The Secure Enclave uses encrypted memory and includes a hardware random number generator. Its microkernel is based on the L4 family, a second-generation microkernel generally used to implement UNIX-like operating systems, with modifications by Apple. Communication between the Secure Enclave and the application processor is isolated to an interrupt-driven mailbox and shared memory data buffers. Note that only a small dedicated amount of memory used for communication between the secure enclave and the main system is shared. The main system has no access to other memory areas of the secure enclave and no keys or key material may be exported.

Each Secure Enclave is provisioned during fabrication with its own Unique ID (UID) that is not accessible to other parts of the system and is not known to Apple. When the device starts up, an ephemeral key is created, entangled with its UID, and used to encrypt the Secure Enclave's portion of the device's memory space.

Additionally, data that is saved to the file system by the Secure Enclave is encrypted with a key entangled with the UID and an anti-replay counter.

The UID also serves as the REK for the whole device.

In addition to the UID also the Group Key (GID) and Apple's root certificate are provisioned during manufacturing. The GID is only unique per device type and is used in the secure software update process. Apple's root certificate is used to verify the integrity and authenticity of software during the secure boot process and for updates of the system software.

The Secure Enclave has its own physical noise source and random number generator which is used for generating the salt value for the password-based key generation function (PBKDF), which uses AES with the device UID as the key for the pseudorandom function (PRF). The counter is calculated such that it takes between 100 and 150 milliseconds to execute the function. While the counter value therefore may vary per device type, it is larger than 10,000 for each device type. The salt (128 bit) is regenerated every time the passcode changes. The salt value is stored AES encrypted with the UID in the system keybag.

Other salt values used for functions in iOS are generated using the True Random Number Generator (TRNG) of the application processor. This includes nonces used in the generation of DSA signatures as well as nonces required for the Wi-Fi and TLS protocol.

8.2.2 Memory Protection

iOS uses the read and write protection for memory pages provided by the advanced Reduced Instruction Set (RISC) machine (ARM) processor for separating applications from the kernel and to provide a sandbox for each application.

Further protection is provided by iOS using ARM's Execute Never (XN) feature, which marks memory pages as non-executable. Memory pages marked as both writable and executable can be used only by apps under tightly controlled conditions: the kernel checks for the presence of the Apple-only dynamic code-signing entitlement. Even then, only a single mmap call can be made to request an executable and writable page, which is given a randomized address.

8.3 Cryptographic Support

8.3.1 Overview of Key Management

Each TOE comes with a unique 256-bit AES key called the UID. This key is stored in the Secure Enclave and is not accessible by the "regular" processor. Even the software in the Secure Enclave cannot read the UID. It can only request encryption and decryption operations performed by a dedicated AES engine accessible only from the Secure Enclave.

For processors up to and including the A8/A8X processor the UID itself is generated outside of the device in the production environment using a protected system with a random number generator that complies with the requirements of NIST Special Publication 800-90A and is seeded appropriately. (See FCS_RBG_EXT.1.1 and FCS_RBG_EXT.1.2 for the random number generator used to generate the REK). For later processors the UID is generated during production using the hardware SP800-90A DRBG of the TOE CPU.

The UID is used to derive two other keys, called "key 0x89B" and "key 0x835". These two keys are derived during the first boot by encrypting defined constants with the UID. "key 0x89B" and "key 0x835" are used to wrap two other keys: the "EMF key" (the file system master key, wrapped by "key 0x89B") and the "DKey" (the device key, wrapped by "key 0x835") in accordance with the requirements of NIST SP 800-38F.

Both the "EMF key" and the "Dkey" are stored in block 0 of the flash memory, which is also called the "effaceable storage." This area of flash memory can be wiped very quickly. Both the "EMF key" and the "Dkey" are generated using the random number generator of the secure enclave (used to seed the CTR_DRBG) when iOS is first installed or after the device has been wiped.

With the exception of the UIDs for processors up to and including the A8/A8X, all keys are generated using an internal entropy source, seeding a deterministic random number generator (DRNG) (CTR_DRBG). System entropy is generated from timing variations during boot, and additionally from interrupt timing once the device has booted. Keys generated inside the Secure Enclave use its true hardware random number generator based on multiple ring oscillators used to seed the CTR_DRBG.

The EMF key is used as a master key used for the encryption of file system metadata. The EMF key is generated using the random number generator of the secure enclave when iOS is first installed or after the device has been wiped. Also, all class keys are generated in the secure enclave and passed to the iOS kernel in wrapped form only.

The Dkey is used within the key hierarchy to directly wrap the class keys that can be used when the device is locked. For class keys that can only be used when the device is unlocked the class keys are wrapped with the XOR of the DKey and the passcode key.

Every time a file on the data partition is created, a new 256-bit AES key (the "per-file" key) is created using the hardware random number generator of the secure enclave. Files are encrypted using this key with AES in cipher block chaining (CBC) mode where the initialization vector (IV) is calculated with the block offset into the file, encrypted with the secure hash algorithm (SHA)-1 hash of the per-file key. (FCS_RBG_EXT.1 for the data encryption keys).

Each per-file key is wrapped (in the secure enclave) with the class key of the file's class and then stored in the metadata of the file. Key wrapping uses AES key wrapping per RFC 3394.

Class keys themselves are wrapped either with device key only (for the class NSFileProtectionNone) or are wrapped with a key derived from the device key and the passcode key using XOR. This key wrapping is also performed within the secure enclave.

Each file belongs to one of the following classes with its associated class key.

NSFileProtectionComplete

The class key is protected with a key derived from the user passcode and the device UID. Shortly after the user locks a device (10 seconds, if the "Require Password" setting is 'Immediately'), the decrypted class key is erased, rendering all data in this class inaccessible until the user enters the passcode again.

NSFileProtectionCompleteUnlessOpen

Some files may need to be written while the device is locked. A good example of this is a mail attachment downloading in the background. This behavior is achieved by using asymmetric elliptic curve cryptography (ECDH over Curve25519). iOS implements this by generating a device-wide asymmetric key pair and then protects the private key of this pair by encrypting it with the class key for the *NSFileProtectionCompleteUnlessOpen* class. Note that this class key can only be unwrapped when the device is unlocked since it requires the passcode to be entered which then is used in the key derivation function (KDF) for that generates the key encryption key (KEK) for this class key as described above. The device-wide asymmetric key pair is generated within the secure enclave.

When receiving data to be protected when the device is in the locked state, the application can create a file with the file attribute NSFileProtectionCompleteUnlessOpen. In this case iOS generates another asymmetric key pair within the secure enclave (per file object used to store the data). The device-wide public key and the file object private key are then used to generate a shared secret (using one-pass DH (Diffie-Hellman) as described in NIST SP 800-56A). The KDF is Concatenation Key Derivation Function (Approved Alternative 1) as described in 5.8.1 of NIST SP 800-56A. AlgorithmID is omitted. PartyUInfo and PartyVInfo are the ephemeral and static public keys, respectively. SHA-256 is used as the hashing function. The key generated in that fashion is used as the symmetric key to encrypt the data. The object private key and the shared secret are cleared when the file is closed and only the object public key is stored with the file object.

To read the file, the per file object shared secret is regenerated using the device-wide private key and the per file object public key.

Unwrapping of the device-wide private key can only be performed when the correct passcode has been entered, since the device-wide private key is wrapped with a key that can only be unwrapped with a class key that itself can only be unwrapped when the passcode is available. The guidance given in section D.3.3 of MDFPP Version 3 allows a key agreement scheme to be used. The key agreement scheme implemented uses elliptic curve Diffie Hellman (ECDH) over Curve25519. When the correct passcode has been entered, the files with sensitive data received while the device was in the locked state get the per-file key rewrapped with the *NSFileProtectionCompleteUnlessOpenclass* key. It is up to the application to check when the device is unlocked and then cause iOS to re-wrap the file encryption key with the class key for the *NSFileProtectionComplete* class by changing the file's *NSFileProtectionKey* attribute to *NSFileProtectionComplete*.

Protected Until First User Authentication

This class behaves in the same way as Complete Protection, except that the decrypted class key is not removed from memory when the device is locked. The protection in this class has similar properties to desktop full-volume encryption and protects data from attacks that involve a reboot. This is the default class for all third-party app data not otherwise assigned to a Data Protection class.

NSFileProtectionNone

This class key is wrapped only with the device key and is kept in Effaceable Storage. Since all the keys needed to decrypt files in this class are stored on the device, the encryption only affords the benefit of fast remote wipe. If a file is not assigned a Data Protection class, it is still stored in encrypted form (as is all data on an iOS device).

Keychain data is protected using a class structure similar to the one used for files. Those classes have behaviors equivalent to the file Data Protection classes but use distinct keys.

In addition, there are Keychain classes with the additional extension "ThisDeviceOnly". Class keys for those classes are wrapped with a key that is also derived from the Device Key which, when copied from a device during backup and restored on a different device, will make them useless.

The keys for both file and Keychain Data Protection classes are collected and managed in keybags. iOS uses the following four keybags: system, backup, escrow, and iCloudBackup. The keys are stored in the System keybag and some keys are stored in the Escrow keybag,

which are used for device update and by MDM, are relevant for functions defined in [PP_MD_V3.1].

The system keybag is where the wrapped class keys used in normal operation of the device are stored. For example, when a passcode or biometric authentication factor is entered, the *NSFileProtectionComplete* key is loaded from the system keybag and unwrapped. It is a binary plist stored in the No Protection class, but whose contents are encrypted with a key held in Effaceable Storage. In order to give forward security to keybags, this key is wiped and regenerated each time a user changes their passcode.

The AppleKeyStore kernel extension manages the system keybag and can be queried regarding a device's lock state. It reports that the device is unlocked only if all the class keys in the system keybag are accessible and have been unwrapped successfully.

Table 6: Summary of keys and persistent secrets in iOS 12, summarizes the storage for keys in persistent storage.

Key / Persistent Secret	Purpose	Storage (for all devices)
UID	REK for device Key entanglement	Secure enclave
Salt (128 bit)	Additional input to one way functions	AES encrypted in the system keybag
key 0x89B	Wrapping of EMF key	Block 0 of the flash memory. (Effaceable storage.) Secure enclave
key 0x835	Wrapping of DKey	Block 0 of the flash memory. (Effaceable storage.) Secure enclave
EMF key	A master key used for the encryption of file system metadata	Stored in wrapped form in persistent storage
NSFileProtectionCompleteUnlessOpen device-wide asymmetric key pair	Writing files while the device is locked	Stored in wrapped form in Persistent storage
CompleteUntilFirstUserAuthentication		Stored in wrapped form in persistent storage
NSFileProtectionCompleteUnlessOpen	Writing files while the device is locked: KDF static public keys	Stored in wrapped form in persistent storage
AfterFirstUnlock		Stored in wrapped form in persistent storage
AfterFirstUnlockThisDeviceOnly		Stored in wrapped form in persistent storage
WhenUnlocked		Stored in wrapped form in persistent storage
WhenUnlockedThisDeviceOnly		Stored in wrapped form in persistent storage
Dkey		Stored in wrapped form in persistent storage
NSFileProtectionNone		Stored in wrapped form in persistent storage

		VID: 10937
Key / Persistent Secret	Purpose	Storage (for all devices)
NSFileProtectionComplete class key	User device lock	Stored in wrapped form in persistent storage
Individual keys for files and Keychains		Stored in wrapped form in persistent storage
Biometric templates (Touch ID and Face ID)		Stored in wrapped form in persistent storage
DH Group parameters	Used as part of IKE/IPsec key establishment	RAM
User IPsec X.509v3 Certificate Keys	Used to authenticate IKE/IPsec sessions	Persistently stored encrypted in the platform key chain
CA IPsec X.509v3 Certificate Public Keys		Persistently stored encrypted in the platform key chain
IKEv2 IKE_SA Encryption Keys	Used to encrypt IKE/IPsec traffic	RAM
IKEv2 IKE_SA Integrity Keys	Used to verify the integrity of IKE/IPsec traffic.	RAM
IKEv2 CHILD_SA Encryption Keys	Used to encrypt IKE/IPsec traffic	RAM
IKEv2 CHILD_SA Integrity Keys	Used to verify the integrity of IKE/IPsec traffic.	RAM

Table 6: Summa	ry of keys and	persistent secrets in iOS 1.	2
----------------	----------------	------------------------------	---

8.3.1.1 Password based key derivation

The TOE implements PBKDF2 to derive a key from a user's passcode. The derived key is 256 bits in size. After the PBKDF2 operation, the derived key is entangled with the device's hardware UID key to form the root encryption key used to unwrap the user keybag holding the class keys for the file system data protection. Only when the unwrapping of the user keybag is successful, the user is considered authenticated.

The PBKDF2 is implemented as specified in SP800-132 following option 2.b. defined in section 5.4 of the standard. The password is inserted directly into the PBKDF2 function without any pre-processing. The PBKDF2 implementation uses HMAC SHA-256 as core.

The Password-based key derivation is performed using a minimum of 50,000 iterations.

Note: The number of iterations is calibrated to take at least 100 to 150 milliseconds and is a minimum of 50,000. The number of iterations may be greater in some devices.

8.3.2 Storage of Persistent Secrets and Private Keys by the Agent

The MD (Mobile Device) Agent calls the Apple iOS API on the device in order to store keys and persistent secrets in the Keychain; which are therefore stored in wrapped form in persistent storage, as described above.

Table 7: Summary of keys and persistent secrets used by the Agent, summarizes the keys and persistent secrets stored for the Agent. They are used on all devices listed in this [ST].

Key / Persistent	Purpose	Storage (for all devices)
Secret		
TLS keys	Protecting MDM Protocol communications with the MDM Server	Stored on the device in wrapped form in persistent storage
Device Push Token	The device push token is received when registering with the Apple Push Notification Service (APNS) in order to have an unambiguous identifier in APNS.	The token is not stored on the device but sent to the MDM server. The MDM server stores it to be able to contact the device.
UDID	Unique Device ID	Stored in wrapped form in persistent storage
PushMagic	The magic string that must be included in the push notification message. This value is generated by the device.	Stored in wrapped form in persistent storage
Device identity certificate	The device presents its identity certificate for authentication when it connects to the check-in server.	Stored in wrapped form in persistent storage
Certificate Payload	https://developer.apple.com/library/io s/featuredarticles/iPhoneConfiguratio nProfileRef/Introduction/Introduction. html#//apple_ref/doc/uid/TP4001020 6-CH1-SW248	Stored in wrapped form in persistent storage
Profile encryption key	A profile can be encrypted so that it can only be decrypted using a private key previously installed on a device.	Stored in wrapped form in persistent storage
GUID	Volume Purchase Program (VPP) Account Protection A random UUID should be standard 8-4-4-12 formatted UUID string and must be unique for each installation of your product	Stored in wrapped form in persistent storage

Table 7: Summary of keys and persistent secrets used by the Agent

Figure 5: Key Hierarchy in iOS, provides an overview on the key management hierarchy implemented in iOS.

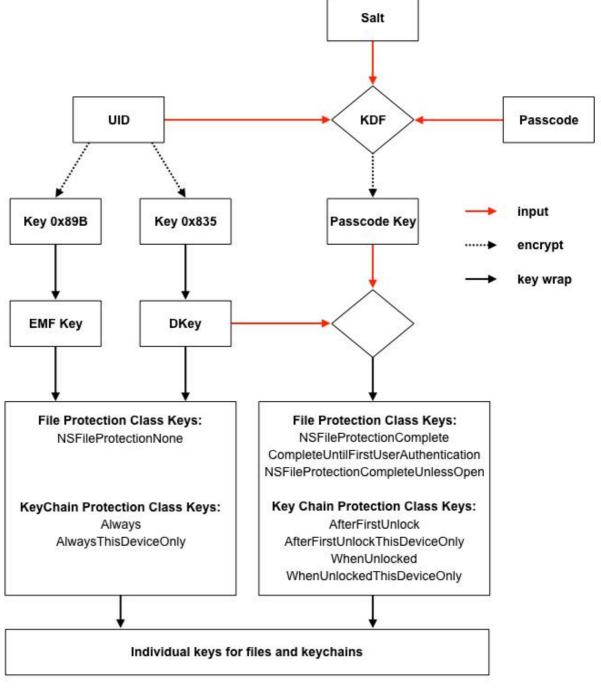


Figure 5: Key Hierarchy in iOS

The Data Protection API can be used by applications to define the class a new file belongs to by using the NSFileProtectionKey attribute and setting its value to one of the classes described above. When the device is locked, a new file can only be created in the classes NSFileProtectionNone and NSFileProtectionCompleteUnlessOpen.

Note that the UID is not accessible by any software and that the two keys 'Key 0x89B' and 'Key 0x835' are both derived by encrypting defined values (identical for all devices) with the UID. Both are stored in the Secure Enclave. All other keys shown in the figure are stored in wrapped form in persistent storage and unwrapped when needed.

To summarize:

- All keys are managed and maintained in the Secure Enclave Processor, a dedicated execution environment with its own operating system that is completely separated from iOS. Both can interact with each other using a mailbox system detailed in section 8.2.1.
- All file system items and all key chain items are stored in encrypted form only.
- File system metadata is encrypted using the EMF key.
- Files and key chain items are encrypted with individual keys. Those keys are wrapped with the class key of the class, the file, or the Keychain to which the item belongs.
- Files and key chain items belonging to the classes 'NSFileProtectionNone' (files) and 'Always' or 'AlwaysThisDeviceOnly' are encrypted with keys that are wrapped with the Dkey only. Those items can be accessed (decrypted) before the user is authenticated. For all other classes the passcode key (which is derived from the user's passcode) is used in the generation of the wrapping key used for those classes and therefore decrypting those items is only possible when the user has correctly entered his passphrase.
- All decryption errors are handled in compliance with NIST Special Publication 800-56B.
- When a wipe command is issued, protected data is wiped by erasing the top level KEKs. Since all data-at-rest is encrypted with one of those keys, the device is wiped.

iOS performs the following activities to protect the keys used for file encryption.

Every time the TOE is booted, the TOE does the following.

- An ephemeral AES key (256 bit) is created in the secure enclave using the random number generator of the secure enclave.
- The (wrapped) Dkey and (wrapped) EMF key (both 256-bit keys) are loaded by the iOS kernel from the effaceable storage and sent to the secure enclave.
- The secure enclave unwraps the Dkey and the EMF key.
- The secure enclave wraps the Dkey with the newly generated ephemeral key.
- The secure enclave stores the ephemeral key in the storage controller. This area is not accessible by the iOS kernel.

When iOS accesses a file, the following operations are performed.

- The iOS kernel first extracts the file metadata (which are encrypted with the EMF key) and sends them to the secure enclave.
- The secure enclave decrypts the file metadata and sends it back to the iOS kernel.
- The iOS kernel determines which class key to use and sends the class key (which is wrapped with the Dkey, or with the XOR of the Dkey and the Passcode Key) and the file key (which is wrapped with the class key) to the secure enclave.
- The secure enclave unwraps the file key and re-wraps it with the ephemeral key and sends this wrapped key back to the iOS kernel.
- The iOS kernel sends the file access request (read or write) together with the wrapped file key to the storage controller.
- The storage controller uses its internal implementation of AES, decrypts the file key, and then decrypts (when the operation is read) or encrypts (when the operation is write) the data during its transfer from/to the flash memory.

The following summarize the storage location for key material.

- The UID is stored in the firmware of the secure enclave in a section not accessible by any program in the secure enclave or the main processor. The processor in the secure enclave can only be used to encrypt and decrypt data (using AES256) using the UID as a key.
- Keys 0x89B and 0x835 are stored in the secure enclave.

- The EMF key, Dkey and the class keys are stored in the effaceable area, all in wrapped form only. As explained, they are never available in clear in the main processor system.
- File keys and Keychain item keys are stored in non-volatile memory, but in wrapped form only. As explained they are never available in the clear in the main processor system.
- The system and the applications can store private keys in Keychain items. They are protected by the encryption of the Keychain item.
- Symmetric keys used for TLS, HTTPS, or Wi-Fi sessions are held in RAM only. They
 are generated and managed using one of the two libraries, Apple CoreCrypto Kernel
 Cryptographic Module for ARM and Apple CoreCrypto Cryptographic Module for ARM,
 or by the AES implementation within the Wi-Fi chip. The functions of those libraries,
 such as memset (0), also perform the clearing of those keys after use.

8.3.3 Randomness extraction step

"Concatenating the keys and using a KDF (as described in (SP 800- 56C)" is selected in FCS_CKM_EXT.3 Extended: Cryptographic Key Generation.

The TOE implements the KDF following the specification in RFC 5869. The KDF defined in this RFC complies with the extraction and expansion KDFs specified in SP800-56C. This RFC exactly specifies the order of the concatenation of the input data used for the extraction steps as well as the data concatenation and the counter maintenance of the expansion phase.

Extraction

```
HKDF-Extract(salt, IKM) -> PRK
            Options:
               Hash
                        a hash function; HashLen denotes the length
                          of the hash function output in octets
            Inputs:
                        optional salt value (a non-secret random
               salt
                          value);
                        if not provided, it is set to a string of
                          HashLen zeros.
               IKM
                        input keying material
            Output:
               PRK
                        a pseudorandom key (of HashLen octets
            The output PRK is calculated as follows:
            PRK = HMAC-Hash(salt, IKM)
Expansion
         HKDF-Expand(PRK, info, L) -> OKM
         Options:
               Hash
                        a hash function; HashLen denotes the length
                          of the hash function output in octets
            Inputs:
               PRK
                        a pseudorandom key of at least HashLen octets
                         (usually, the output from the extract step)
               info
                        optional context and application specific
                          information
                         (can be a zero-length string)
               L
                        length of output keying material in octets
                         (<= 255*HashLen)
```

The implementation of the KDF uses HMAC SHA-256 for both the extraction as well as the expansion phase.

The salt length as well as the output key length of the KDF are 256 bits, which in every case is larger than the parameters given in tables 1-3 of SP 800-56C.

8.3.4 Explanation of usage for cryptographic functions

Table 8: Explanation of usage for cryptographic functions below, enumerates the various cryptographic functions specified in the SFRs and maps them to their implementation.

SFR	Cryptographic Function	Algorithm	Modes / Notes	Key/Curve size	Implementation	Module
~	Asymmetric key pair generation	RSA KeyGen [FIPS 186-4]		2048-bit, 3072-bit	Generic	Apple CoreCrypto User Space
FCS_CKM.1(1) Cryptographic Key Generation		ECDSA KeyGen [FIPS 186-4]	Note: Curve 25519 cannot be CAVS tested.	P-256, P-384, Curve25519	Generic	Apple CoreCrypto User Space Apple CoreCrypto Kernel Space Apple SEP SKS
- 0		DSA KeyGen [FIPS 186-4]		2048-bit	Generic	Apple CoreCrypto User Space
Nd	Asymmetric key pair generation	RSA KeyGen [FIPS 186-4]		2048-bit, 3072-bit	Generic	Apple CoreCrypto User Space
FCS_CKM.1/VPN		ECDSA KeyGen [FIPS 186-4]		P-256, P-384	Generic	Apple CoreCrypto User Space
1)	Key establishment	RSA [SP 800-56B]	Note: This is not CAVS tested since it is not yet supported by the CAVS tool.			Apple CoreCrypto User Space
FCS_CKM.2(1)		ECC Key Establishment (KAS-ECC) [SP800-56A]		P-256, P-384	Generic	Apple CoreCrypto User Space Apple SEP SKS
		FFC Key Establishment (KAS-FFC) [SP800-56A]			Generic	Apple CoreCrypto User Space

SFR	Cryptographic Function	Algorithm	Modes / Notes	Key/Curve size	Implementation	Module
FCS_CKM.2(2)	Key establishment	RFC 7748	The curves specified in RFC7748 are not NIST approved and cannot be tested using the CAVS tool.	Curve25519		Apple SEP SKS
	Symmetric encryption/decryption	AES [FIPS 197]	CCM/CCMP, GCM [SP800-38C] (CCM, CCMP), [SP800-38D] (GCM)	128-bit 256-bit	Assembler VNG	Apple CoreCrypto User Space Apple CoreCrypto Kernel Space Apple SEP SKS
JP.1(1)	FCS_COP.1(1)	CBC, XTS [SP800-38A] (CBC), [SP800-38E] (XTS) KW [SP800-38F] (KW) [SP800-38F]	[SP800-38A] (CBC), [SP800-38E] (XTS)	256-bit	Assembler PAA	Apple CoreCrypto User Space Apple CoreCrypto Kernel Space Apple SEP SKS
FCS_CC			256-bit	Assembler	Apple CoreCrypto User Space Apple CoreCrypto Kernel Space Apple SEP SKS	
			CBC [SP800-38A] (CBC)	128-bit, 256-bit	SKG	SEP Hardware
			CCM [SP800-38C] (CCM)	128-bit	Broadcom WiFi chip	N/A
FCS_COP.1(2)	Hashing	SHS [FIPS 180-4]	SHA-1, SHA-256, SHA-384, SHA-512		VNG	Apple CoreCrypto User Space Apple CoreCrypto Kernel Space Apple SEP SKS

SFR	Cryptographic Function	Algorithm	Modes / Notes	Key/Curve size	Implementation	Module
generation; Digital signatur verification	Digital signature	RSA SigGen and SigVer [FIPS 186-4]	Using SHA-1 (SigVer only), SHA-256, SHA-384, SHA-512	2048-bit, 3072-bit	Generic	Apple CoreCrypto User Space
		RSA SigVer [FIPS 186-4]	Using SHA-1, SHA-256, SHA-384, SHA-512	2048-bit, 3072-bit	Generic	Apple CoreCrypto Kernel Space
FCS		ECDSA SigGen and SigVer [FIPS 186-4]	Using SHA-1 (SigVer only), SHA-256, SHA-384, SHA-512	P-256, P-384	Generic	Apple CoreCrypto User Space Apple CoreCrypto Kernel Space Apple SEP SKS

SFR	Cryptographic Function	Algorithm	Modes / Notes	Key/Curve siz	eImplementation	Module
	Keyed-hash	HMAC [FIPS 198-1]	HMAC-SHA-1, Block size: 512 Output MAC: 160	400, 480, 512, 560 640 bits	VNG	Apple CoreCrypto User Space Apple CoreCrypto Kernel Space Apple SEP SKS
DP.1(4)			HMAC-SHA-256, Block size: 512 Output MAC: 256	400, 480, 512, 560 640 bits	VNG	Apple CoreCrypto User Space Apple CoreCrypto Kernel Space Apple SEP SKS
FCS_COP.1(4)			HMAC-SHA-384, Block size: 1024 Output MAC: 384	880, 960, 1024,1040 1120 bits	VNG	Apple CoreCrypto User Space Apple CoreCrypto Kernel Space Apple SEP SKS
			HMAC-SHA-512, Block size: 1024 Output MAC: 512	880, 960, 1024,1040 1120 bits	VNG	Apple CoreCrypto User Space Apple CoreCrypto Kernel Space Apple SEP SKS
FCS_RBG_EXT.1 (Kernel and User space)	Random number generation; Symmetric key generation	CTR_DRBG (AES) [SP800-90A]	AES-128	256-bit	Assembler_ VNG	Apple CoreCrypto User Space and Kernel Space
FCS_RBG_ EXT.1(SEP)	Random number generation; Symmetric key generation.	CTR_DRBG (AES) [SP800-90A]	AES-128 AES-256	128-bit 256-bit	Assembler_ VNG Hardware DRBG	Apple SEP SKS SEP Hardware

Table 8: Explanation of usage for cryptographic functions in the cryptographic modules

The following SFRs list algorithms that cannot currently be tested by the NIST CAVS tool.

- FCS_CKM.1(1) Cryptographic Key Generation Curve25519
- FCS_CKM.1/WLAN PRF-384 [IEE 802.11-2012]
- FCS_CKM.2(1) RSA [SP 800-56B]
- FCS_CKM.2/WLAN AES Key Wrap in an EAPOL-Key frame [RFC 3394],[802.11-2012]
- FCS_CKM.2(2) RFC 7748
- FCS_COP.1(5) PBKDF2 [NIST SP 800-132]

8.4 User Data Protection (FDP)

The Core System Services available for user data protection are those of Protection of Files and Application access to Files, described below in 8.4.1 and 8.4.2. These are applicable to all applications on the TOE which are all allowed access to these two System Services.

A further set of high-level system services are presented to applications and monitored by iOS allowing users to grant access to these services, or not.

8.4.1 Protection of Files

When a new file is created on an iOS device, it's assigned a class by the app that creates it. Each class uses different policies to determine when the data is accessible. As described above each class has a dedicated class key which is stored in wrapped form. Note that for the classes other than 'No Protection' to work the user must have an active passcode lock set for the device.

The basic classes and policies are described below.

Complete Protection (referred to as "class A" in some documents)

Files in this class can only be accessed when the device is unlocked.

Protected Unless Open (referred to as "class B" in some documents)

This class is for files that may need to be written while the device is locked.

Protected Until First User Authentication (referred to as "class C" in some documents)

This class is for files that are protected until the user has successfully authenticated. Unlike the 'Complete Protection' class, the class key for this class is not wiped when the device is locked, but after a re-boot the user has to authenticate before files in this class can be accessed. So, once the user has authenticated after reboot the key is available until the device is shutdown or rebooted.

No Protection (referred to as "class D" in some documents)

Files in this class can be always accessed. Still the files themselves are encrypted using a file specific key, but this key can be unwrapped without using the passcode key derived from the user's passcode or biometric authentication factor.

Note: class A, class B and class C keys require that the user has defined a PIN. Unless he has done this only class D keys exist.

All data in files is considered private data, since all files are encrypted. Sensitive data is data protected with a class A or class B key since this data is not accessible when the device is locked.

8.4.2 Application Access to Files

An iOS app's interactions with the file system are limited mostly to the directories inside the app's sandbox. During installation of a new app, the installer creates a number of containers for the app. Each container has a specific role. The bundle container holds the app's bundle, whereas the data container holds data for both the application and the user. The data container is further divided into a number of directories that the app can use to sort and organize its data. The app may also request access to additional containers—for example, the iCloud container—at runtime.

When a built-in app application is removed, all of its files, including any related user data and configuration files are also removed. For any third-party applications, deleting an app (as opposed to "offloading" an application) deletes both the application and all related data from the mobile device.

8.4.3 Declaring the Required Device Capabilities of an Application

All applications must declare the device-specific capabilities they need to run. The value of the UIRequiredDeviceCapabilities key is either an array or dictionary that contains additional keys identifying features your app requires (or specifically prohibits). If you specify the value

of the key using an array, the presence of a key indicates that the feature is required; the absence of a key indicates that the feature is not required and that the app can run without it. If a dictionary is specified instead, each key in the dictionary must have a Boolean value that indicates whether the feature is required or prohibited. A value of true indicates the feature is required and a value of false indicates that the feature must not be present on the device.

8.4.4 App Groups

Apps and extensions owned by a given developer account can share content when configured to be part of an App Group. It is up to the developer to create the appropriate groups on the Apple Developer Portal and include the desired set of apps and extensions. Once configured to be part of an App Group, apps have access to the following.

- A shared container for storage, which will stay on the device as long as at least one app from the group is installed
- Shared preferences
- Shared Keychain items

The Apple Developer Portal guarantees that App Group IDs are unique across the app ecosystem.

8.4.5 Restricting Applications Access to Services

The TOE allows a user to restrict the services an application can access. The services that can be restricted on a per-app basis are as follows.

Applications prompt the mobile device user to grant permission for the application to use system services when they are installed, Subsequently, mobile device users can perform access control for applications using the following system services through the Settings » Privacy interface.

- Location Services
- Contacts
- Calendars
- Reminders
- Photos
- Bluetooth Sharing
- Microphone
- Speech Recognition
- Camera
- Health
- HomeKit
- Media & Apple Music
- Motion & Fitness

8.4.6 Keychain Data Protection

Many apps need to handle passwords and other short but sensitive bits of data, such as keys and login tokens. The iOS Keychain provides a secure way to store these items.

The Keychain is implemented as an SQLite database stored on the file system. There is only one database; the securityd daemon determines which Keychain items each process or app can access. Keychain access APIs result in calls to the daemon, which queries the app's "keychain-access-groups" and the "application-identifier" entitlement. Rather than limiting access to a single process, access groups allow Keychain items to be shared between apps.

Keychain items can only be shared between apps from the same developer. This is managed by requiring third-party apps to use access groups with a prefix allocated to them through the iOS Developer Program, or in iOS 12, via application groups. The prefix requirement and application group uniqueness are enforced through code signing, Provisioning Profiles, and the iOS Developer Program. iOS provides a user interface (UI) in the Settings dialog that allows importing of keys for use for Apple-provided applications such as Safari or VPN.

Keychain data is protected using a class structure similar to the one used in file Data Protection. These classes have behaviors equivalent to file Data Protection classes, but use distinct keys and are part of APIs that are named differently.

Table 9: Keychain to File-system Mapping, shows the Keychain classes and their equivalent file system classes.

Keychain data protection class	File data protection class
When unlocked	NSFileProtectionComplete
While locked	NSFileProtectionCompleteUnlessOpen
After first unlock	NSFileProtectionCompleteUntilFirstUserAuthentication
Always	NSFileProtectionNone

Table 9: Keychain to File-system Mapping

In addition, there are the Keychain data protection classes with the additional "ThisDeviceOnly" added to their class name. Keychain items in those classes cannot be moved to a different device using backup and restore; key chain items in those classes are bound to the device.

Among the data stored in Keychain items are digital certificates used for setting up VPN connections and certificates and private keys installed by the Configuration Profile.

Keychains can use access control lists (ACLs) to set policies for accessibility and authentication requirements. Items can establish conditions that require user presence by specifying that they can't be accessed unless authenticated entering the device's passcode. ACLs are evaluated inside the Secure Enclave and are released to the kernel only if their specified constraints are met.

Further information is found in section 1.5.2.5 Protection of the TSF.

8.4.7 VPN

VPN packet processing is handled by the TOE.

Since all the TSF binaries and libraries are protected from stack-based buffer overflow (See 8.7.5, Domain Isolation) it can determined that no data will be reused when processing network packets.

Note: To protect the device from vulnerabilities in network processor firmware, network interfaces including Wi-Fi and baseband have limited access to application processor memory. When USB or secure digital input output (SDIO) is used to interface with the network processor, the network processor cannot initiate Direct Memory Access (DMA) transactions to the application processor. When PCIe is used, each network processor is on its own isolated PCIe bus. An input–output memory management unit (IOMMU) on each PCIe bus limits the network processor's DMA access to pages of memory containing its network packets or control structures.

8.4.8 Keyed Hash

The TSF performs keyed-hash message authentication in accordance with HMAC-SHA-1, HMAC-SHA-256, HMAC-SHA-384, and HMAC-SHA-512. It uses key sizes 128 to 256 bit and message digest sizes 160 and 256, 384, 512 bits.

8.5 Identification and Authentication (FIA)

The user of the device is authenticated using a passcode, fingerprint, or facial authentication factor. Except for making emergency calls, answering calls, using the cameras, and using the flashlight, users need to authenticate using an authentication factor provided above. All passcode entries are obscured by a dot symbol for each character as the user input occurs. Biometric authentication inputs do not produce feedback to the user unless an input is rejected. When an invalid fingerprint sample is given or cannot be authenticated, a simple error message is returned to the user to try again. If three invalid biometric samples are presented the device will offer passcode entry. After five invalid biometric samples are presented passcode authentication is required.

For Face ID, when an invalid facial sample is given or cannot be authenticated, the user needs to swipe up before a second attempt can occur and passcode entry will be presented to the user as an option. After five invalid Face ID attempts, the device will vibrate and passcode entry must be used.

The following passcode policies can be defined for managed devices.

- The minimum length of the passcode
- The minimum number of special characters a valid passcode must contain
- The maximum number of consecutive failed attempts to enter the passcode (which can be value between 2 and 11, the default is 11)
- The number of minutes for which the device can be idle before it gets locked by the system
- The maximum number of days a passcode can remain unchanged
- The size of the passcode history (the maximum value is 50)

Those parameters for the passcode policy can be defined in the Passcode Policy Payload section of a Configuration Profile defined by a system administrator for a managed device. For details see section 8.6, *Specification of Management Functions (FMT)*, below.

Devices that support Touch ID do not support Face ID. The passcode and the device's biometric authentication method **cannot** be combined for two-factor authentication. In addition, the following behavior applies to biometric authentication methods. A passcode must be supplied for additional security validation under any of the following conditions.

- The device has just been turned on or restarted.
- The device hasn't been unlocked for more than 48 hours.
- The passcode hasn't been used to unlock the device in the last 156 hours (six and a half days) and Face ID hasn't unlocked the device in the last 4 hours.
- The device has received a remote lock command.
- After five unsuccessful attempts to match.
- After initiating power off/Emergency SOS.

The number of failed authentication attempts is maintained in a system file which will persist in the event of graceful or ungraceful loss of power to the TOE. The counter maintaining the number of failed consecutive logon attempts is increased by one immediately once the TOE has identified that the passcode is incorrect. The increment of the counter is completed before the UI informs the user about the failed logon attempt.

The time between consecutive authentication attempts, including biometric authentication factors, is at least the time it takes the PBKDF2 function to execute. This is calibrated to be at least 80 milliseconds. In addition, for Touch ID, the TOE enforces a five second delay between repeated failed authentication attempts. When a user exceeds the number of consecutive failed passcode login attempts, the user's partition is erased (by erasing the encryption key). The OS partition is mounted READONLY upon boot and is never modified during the use of the TOE except during a software update or restore. Note that entering the same incorrect passcode multiple times consecutively causes the failed login counter to

increment only once for those multiple attempts even though these are all failed login attempts.

Additionally, authentication credentials which include biometric samples are not stored on the TOE in any location. Successful authentication attempts are achieved exclusively by a successful key derivation that decrypts the keybag in the Secure Enclave Processor with the respective class keys.

8.5.1 Biometric Authentication

8.5.1.1 Accuracy of Biometric Authentication

All validation of biometric authentication factors is conducted in the form of an off-line test. Fingerprint data used in these tests were collected separately for each sensor generation using multiple devices, the production version of the sensor and its firmware. The software (i.e. primarily the biometric algorithms) is based on production code corresponding to the given iOS release.

For efficiency reasons the test is not run on the production hardware, but it is instead emulated on a different platform in a cloud computation infrastructure. A special testing step is performed to assure equality of results between the emulated and production run on the same input data.

In the case of multiple authentication for Face ID tests were performed in portrait mode only.

The False Acceptance Rate (FAR), which is further defined in [PP_MD_V3.1], test protocols differ between sensor generations as follows.

- For Gen.1 a full cross-comparison scheme is used. Each user is enrolled and each template is attacked by all other user data.
- For Gen.2 and Gen.3 a partial cross-comparison is done. In this scheme test population
 is split between users and imposters. Users are enrolled and each template is attacked
 by all imposter data.

Validation of Face ID follows the methodology established for Touch ID also using offline testing. The FAR was evaluated by full cross-comparison of all subjects in the datasets. The datasets contained fully labeled data.

Data was collected from a wide range of subjects. Facial expression variations were collected from each subject as well as variations in environmental factors. Variations in subject age, ethnicity, and gender were also introduced into the dataset as well as subjects that exhibited familial relationships such as siblings. Offline testing was performed with data that simulates a normal presentation -- near frontal view, no obstructions, within nominal range (20-45 cm).

8.5.1.2 Rule of 3 Discussion

The size of the test population differs between sensor generations of both Touch ID as well as for Face ID on the given processors. In all cases, there are enough unique subjects to fulfill the Rule of 3.

The actual tests are run on datasets covering more fingers per subject (and in the case and also more attempts per impostor. Therefore, the actual number of imposter attempts is much greater than number of unique attempts. Each imposter has a similar contribution to the result. We assume that in combination with, for Touch ID, a small sensor area this approach improves quality and variability of the database.

8.5.1.3 Accuracy of Biometric Authentication: SAFAR

The overall System Authentication False Acceptance Rate (SAFAR), which is further defined in [PP_MD_V3.1] is derived from tests run for FIA_BMG_EXT.1.1 as noted in section 8.5.1.1, above.

Since iOS 12 allows the use of 5 fingerprint attempts or 10 attempts of 6-digit passcode, the value of SAFAR is dominated by fingerprint SAFAR for 5 attempts.

Similarly, iOS 12 allows the use of 5 facial identification attempts or 10 attempts of 6-digit passcode, value of SAFAR is dominated by Face ID SAFAR for 5 attempts.

Since each mobile device contains no more than one BAF, the interaction of BAFs is not an issue for the calculation.

8.5.1.4 Biometric Sample Quality

In iOS 12, sample quality is inspected before it is passed to the matcher algorithm for both Touch ID and Face ID. In general, the inspection is based on the following.

For Touch ID

- Deciding what portion of the sensor is covered by the finger. Sensor regions containing very weak signal are considered not covered. Samples with high number of such regions are rejected.
- Assessing the level of residual fixed-pattern noise. Samples where the noise could significantly alter the fingerprint pattern are rejected.
- Detection and removal of regions affected by image discontinuity caused by finger motion. Samples with many regions affected by motion are rejected.

For Face ID

- User is attending the device
- No significant depth holes in the depth map
- Anti-Spoofing network to reject physical spoofs
- For enrollment
 - No occlusions detected (e.g. hand covering face)
 - Face within certain pose angles
 - User attending device
 - No significant depth holes in the depth map
 - Anti-spoofing network to reject physical spoofs

The validation of the discussed mechanism is performed regularly for each major iOS release. The test is based on specialized datasets containing different levels of coverage and different artifacts. These samples are fed to the biometric system and it is confirmed whether the sample is correctly passed or rejected from the processing as expected.

Additionally, the biometric system is tested by feeding artificially created images containing different geometric patterns.

8.5.2 Certificates

There are a number of certificates used by the TOE. First there is the Apple certificate used to verify the integrity and authenticity of software updates. This certificate is installed in ROM during manufacturing.

Other certificates used for setting up trusted channels or decrypt/verify protected e-mail can be imported by a user (if allowed by the policy) or installed using Configuration Profiles.

Certificates can be installed for the following.

- IPsec
- TLS
- EAP-TLS, other supported EAP protocols

Note that only IPsec, TLS, and EAP-TLS are addressed by [PP_MD_V3.1]. Certificates have a certificate type that defines their respective application area. This ensures that only certificates defined for a specific application area are used. In addition, the database

containing trust anchors for all certificates is protected via integrity check and write protection. The certificate types supported by the TOE are as follows.

- AppleX509Basic
- AppleSSL
- AppleSMIME
- AppleEAP
- AppleIPsec
- AppleCodeSigning
- AppleIDValidation
- AppleTimeStamping

External entities can be authenticated using a digital certificate. Out of the box, iOS includes a number of preinstalled root certificates.

Code signing certificates need to be assigned by Apple and can be imported into a device. The issue of such a certificate can be by app developers or by enterprises that want to deploy apps from their MDM to managed devices. All apps must have a valid signature that can be verified by a code signing certificate before they are installed on a device.

iOS can update certificates wirelessly, if any of the preinstalled root certificates become compromised. To disable this, there is a restriction that prevents over-the-air certificate updates.

The list of supported certificate and identity formats are:

- X.509 certificates with RSA keys, and
- File extensions cer, .crt, .der, .p12, and .pfx.

To use a root certificate that isn't preinstalled, such as a self-signed root certificate created by the organization managing the TOE, they can be distributed using one of the following methods.

- When reviewed and accepted by the user
- Using the Configuration Profile
- Downloaded from a web site

When attempting to establish a connection using a remote certificate, the certificate is first checked to ensure it is valid. Certificates are validated against the common name (CN) portion of the distinguished name (DN). If the CN does not match the corresponding domain name system (DNS) or IP Address of the server being accessed, validation and subsequently the connection will fail. If the certificate is valid, the attempt to establish the connection continues. If the certificate is invalid, the next step is up to the application. The application should provide an indication to the user that the certificate is invalid and options to accept or reject.

TLS is implemented as a stack that can be utilized by third-party applications. The API informs the calling application that the certificate is not valid. For example, Safari will display a message to the user that the remote certificate validation failed and allow the user to examine the certificate with the option to allow the connection or not.

iOS can be configured to disable the user option to accept invalid TLS certificates using the "Allow user to accept untrusted TLS certificates" setting.

8.5.3 MDM Server Reference ID

The initial MDM Payload contains a mandatory ServerURL string. The URL that the device contacts to retrieve device management instructions must begin with the https:// URL scheme, and may contain a port number (for example ":1234").

The MDM check-in protocol is used during initialization to validate a device's eligibility for MDM enrollment and to inform the MDM server that a device's Push Token has been updated. If a check-in server URL is provided in the MDM payload, the check-in protocol is used to communicate with that check-in server. If no check-in server URL is provided, the main MDM Server URL is used instead.

A managed Mobile Device uses an identity to authenticate itself to the MDM Server over TLS (Secure Sockets Layer (SSL)). This identity can be included in the profile as a Certificate payload, or can be generated by enrolling the device with Simple Certificate Enrollment Protocol (SCEP)²³. Each MDM Server must be registered with Apple at the MDM Server Device Enrollment Program (DEP) management portal. The DEP provides details about the server entity to identify it uniquely throughout the organization deploying the MDM Server. Each server can be identified by either its system-generated UUID or by a user-provided name assigned by one of the organization's users. Both the UUID and server name must be unique within the organization. Registered MDM server during setup if the device is enrolled into the DEP and is assigned to an MDM Server. During the device enrollment, the MDM enrollment service returns a JavaScript Object Notation (JSON) dictionary with the keys to mobile devices shown in *Table 10: MDM Server Reference Identifiers*, following.

Кеу	Value
server_name	An identifiable name for the MDM Server
server_uuid	A system-generated server identifier
admin_id	Apple ID of the person who generated the current tokens that are in use
facilitator_id	Legacy equivalent to the admin_id key. This key is deprecated and may not be returned in future responses.
org_name	The organization name
org_email	The organization email address
org_phone	The organization phone
org_address	The organization address

Table 10: MDM Server Reference Identifiers

8.6 Specification of Management Functions (FMT)

In FMT_SMF_EXT.3.1 "no additional functions" is selected and so these are not documented in this [ST] as supported by the platforms.

Since all the Mobile Devices specified in this [ST] use iOS, there are no differences between supported management functions and policies between the different mobile devices. The supported management functions for iOS are described in [iOS_CFG].

Table 4: Management Functions, describes all management functions of the devices as well as the MDM Agent that are available when the device is enrolled in MDM.

8.6.1 Enrollment

The methods by which an MDM Agent can be enrolled are as follows.

- Manually, using Apple's Profile Manager
- Manually, using Apple Configurator 2
- Distributing an enrollment profile via email, or a web site
- Device Enrollment Program (This is an automated and enforced method of automatically enrolling new devices.)

²³ More information about SCEP can be found at https://datatracker.ietf.org/doc/draft-nourse-scep/

A more detailed description is found in section 8.5.3, above. In addition, the enrollment process is discussed in the MDM Protocol reference [iOS_MDM].

8.6.2 Configuration Profiles

The TOE can be configured using "Configuration Profiles" that are installed on the TOE. Configuration Profiles are XML files that may contain settings for a number of configurable parameters. For details on the different payloads and keys that can be defined see the document "Configuration Profile Key Reference" ([iOS_CFG]) that can be downloaded from the Apple web site.

Configuration Profiles are processed by iOS.

The PayloadRemovalDisallowed key allows to prevent manual removal of profiles installed through an MDM server. Such profiles cannot be removed using the Profiles preference pane, nor the profiles command line tool even when run as root. Only the MDM server can remove such profiles. Profiles installed manually, with PayloadRemovalDisallowed set to true, can be removed manually, but only by using administrative authority.

Configuration profiles can be deployed in one of five different ways:

- using the Apple Configurator 2 tool,
- via an email message,
- via a web page,
- using over-the-air configuration as described in [iOS OTAConfig], and
- using over-the-air configuration via a MDM Server.

To preserve the integrity, authenticity, and confidentiality of Configuration Profiles they can be required to be digitally signed and encrypted.

Managed items relevant for this [ST] that have to be configured using Configuration Profiles are as follows.

- The password policy—the administrator can define this using the Passcode Policy Payload and
 - o define the minimum password length,
 - o define requirements for the password complexity,
 - o define the maximum password lifetime,
 - \circ define the maximum time of inactivity after which the device is locked automatically, and
 - $\circ~$ define the maximum number of consecutive authentication failures after which the device is wiped.
- The VPN policy as follows:
 - o specify that VPN is always on,
 - o define the authentication method (certificate), and
 - o specification of certificates or shared keys.
- The Wi-Fi policy as follows:
 - the EAP types allowed,
 - o the service set identifiers (SSIDs) allowed to connect to,
 - the encryption type(s) allowed, and
 - o enabling/disabling Wi-Fi hotspot functionality.
- General restrictions as follows:

- \circ $\,$ allowing or disallowing specific services (e. g. remote backup) or using devices like the cameras,
- o allowing or disallowing notifications when locked, and
- allowing or disallowing a prompt when an untrusted certificate is presented in a TLS/HTTPS connection.

Note that the microphones cannot be disabled in general but a user can restrict access to the microphones on a per-app basis.

Other functions that can be enabled/disabled by an administrator are:

- the installation of applications by a user,
- the possibility to perform backups to iCloud,
- the ability to submit diagnostics automatically,
- the ability to use the fingerprint device (Touch ID) for user authentication,
- the ability to see notifications on the lock screen,
- the ability to take screen shots,
- the ability to accept untrusted TLS certificates, and
- the ability to perform unencrypted backups (via iTunes).

Further restrictions can be enforced for enrolled devices. Those include:

- the ability to modify the account,
- the ability to modify the cellular data usage,
- the ability to pair with a host other than the supervision host,
- the ability for the user to install Configuration Profiles or certificates interactively, and
- the ability for the user to use 'Enable Restrictions' interface.

A user can access management functions available to him via the menus of the graphical user interface. The functions he can perform are described in [iPhone_UG] and [iPad_UG].

Configuration profiles can also be deployed such that users are unable to override or remove restrictions set in place by Administrators or MDM Administrators. Depending on the behavior defined in the Configuration Profile, users will be unable to access, perform, or relax management functions defined in *Table 4: Management Functions*. In the most restrictive mode, users will not be able to access the options to alter the above functionality at all. In less restrictive modes, the user is only able to select more secure options.

8.6.3 Biometric Authentication Factors (BAFs)

The enrollment and management of biometric authentication factors and credentials is detailed in the [iPhone_UG] and [iPad_UG] respectively.

Enrollment for Touch ID is typically accomplished during initial device configuration but can also be performed using the <u>Settings</u><u>Touch ID & Passcode</u> menus. Multiple fingerprints may be enrolled, named, and deleted from this menu. In order to remove a specific finger, a user must tap the finger for removal followed by delete fingerprint. Users may place a finger on the Touch ID sensor to determine which biometric credential entry it is mapped. Users may also disable Touch ID selectively for applications or entirely from the <u>Settings</u><u>Touch ID &</u><u>Passcode</u> menu and turning off one or more of the corresponding options.

- Unlock
- Apple Pay
- iTunes & App Store

Enrollment for Face ID is typically accomplished during initial device configuration but can also be performed using the Settings»Face ID & Passcode menu by selecting the "Set up

Face ID" option. Users can enroll an alternate appearance for Face ID, for a total of two enrollments. Users may remove Face ID biometric samples from the Settings»Face ID & Passcode and selecting the "Reset Face ID" option, this action resets both alternate appearances. Users may also disable Face ID selectively for applications or entirely from the Settings»Touch ID & Passcode menu and turning off one or more of the corresponding options.

- Unlock
- Apple Pay
- iTunes & App Store
- Safari AutoFill

When enrolling, naming, and deleting BAFs the passcode must be successfully entered before changes can be made.

8.6.4 Unenrollment

The Configuration Profile Key Reference, [iOS_CFG], describes unenrollment options for the mobile device user through specifying the key "PayloadRemovalDisallowed". This is an optional key. If present and set to true the user cannot delete the profile unless the profile has a removal password and the user provides it.

It is up to the mobile device administrator to ensure that this key is set appropriately.

In supervised mode the MDM payload can be locked to the device.

In addition, [iOS_MDM] describes the additional ability to restrict the installation and removal of Configuration Profiles from other sources. This is achieved using the AccessRights key which has a value of a logical OR of the following bits.

Required

- 1—Allow inspection of installed Configuration Profiles
- 2—Allow installation and removal of Configuration Profiles
- 4—Allow device lock and passcode removal
- 8—Allow device erase
- 16—Allow query of Device Information (device capacity, serial number)
- 32—Allow query of Network Information (phone/SIM numbers, MAC addresses)
- 64—Allow inspection of installed provisioning profiles
- 128—Allow installation and removal of provisioning profiles
- 256—Allow inspection of installed applications
- 512—Allow restriction-related queries
- 1024—Allow security-related queries
- 2048—Allow manipulation of settings
- 4096—Allow app management

Note that the AccessRights key may not be zero. If bit 2 is specified, then bit 1 must also be specified. If bit 128 is specified, then bit 64 must also be specified.

8.6.5 Radios

The following radios are found in the TOE.

- Cellular
- WiFi
- Bluetooth

NFC (iPhone devices only)

These are fully described, including the frequencies employed, in *Table 1: Devices Covered* by the Evaluation.

As indicated in Table 4: Management Functions, users can enable/disable these radios.

8.6.6 Audio and Visual collection devices

The following audio and visual collection devices are found in the TOE.

- Cameras
- Microphones

Table 4: Management Functions describes the roles that can enable/disable them.

8.6.7 VPN Certificate Credentials

For VPN, X509 certificate-based authentication is allowed in the evaluated configuration. These credentials (X.509 certificates) are used by the device when connecting to the IPsec VPN infrastructure.

8.7 Protection of the TSF (FPT)

8.7.1 Secure Boot

Each step of the startup process contains components that are cryptographically signed by Apple to ensure integrity and that proceed only after verifying the chain of trust. This includes the bootloaders, kernel, kernel extensions, and baseband firmware. This secure boot chain helps ensure that the lowest levels of software aren't tampered with.

When an iOS device is turned on, its application processor immediately executes code from read-only memory known as Boot ROM. This immutable code, known as the hardware root of trust, is laid down during chip fabrication, and is implicitly trusted. The Boot ROM code contains the Apple Root CA public key, which is used to verify that the iBoot bootloader is signed by Apple before allowing it to load. This is the first step in the chain of trust where each step ensures that the next is signed by Apple. When the iBoot finishes its tasks, it verifies and runs the iOS kernel. For devices with an A9 or earlier A-series processor, an additional Low-Level Bootloader (LLB) stage is loaded and verified by the Boot ROM and in turn loads and verifies iBoot.

A failure of the Boot ROM to load LLB (on older devices) or iBoot (on newer devices) results in the device entering DFU mode. In the case of a failure in LLB or iBoot to load or verify the next step, startup is halted and the device displays the connect to iTunes screen. This is known as recovery mode. In either case, the device must be connected to iTunes through USB and restored to factory default settings.

The Boot Progress Register (BPR) is used by the Secure Enclave to limit access to user data in different modes and is updated before entering the following modes:

- Recovery Mode: Set by iBoot on devices with Apple A10, S2, and newer system on chip (SoCs)
- DFU Mode: Set by Boot ROM on devices with an A12 SoC

8.7.2 Joint Test Action Group (JTAG) Disablement

The mobile devices of iPhones and iPads use a 2-staged interface that resembles the functionality of JTAG but does not implement the JTAG protocol.

The Apple development environment that is JTAG-like is based on the following.

• To use this JTAG-like interface, a development-fused device is required. This implies that certain hardware fuses were not blown during the manufacturing process. Only with these development-interface related fuses intact, the JTAG-like interface is technically reachable.

When having a development-fused device, the Apple developers are given a special Lightning cable that contains some additional computing logic. This cable establishes a serial channel with the mobile device's JTAG-like interface reachable on development-fused devices. This Lightning cable connects to the development machine's USB port and allows subsequent access by development tools. The serial link allows access to the serial console of the mobile device. The serial console, however, does not allow access on a production fused device. On a development-fused device, the root account is enabled and an SSH server is listening. The SSH server is accessible via the serial link and allows the developer to access the root account for development including uploading of software or modifying of installed software.

8.7.3 Secure Software Update

Software updates to the TOE are released regularly to address emerging security concerns and also provide new features; these updates are provided for all supported devices simultaneously. Users receive iOS update notifications on the device and through iTunes, and updates are delivered wirelessly, encouraging rapid adoption of the latest security fixes.

The startup process described above helps ensure that only Apple-signed code can be installed on a device. To prevent devices from being downgraded to older versions that lack the latest security updates, iOS uses a process called System Software Authorization. If downgrades were possible, an attacker who gains possession of a device could install an older version of iOS and exploit a vulnerability that's been fixed in the newer version.

On a device with an A8 or later A-series processor, the Secure Enclave coprocessor also utilizes System Software Authorization to ensure the integrity of its software and prevent downgrade installations.

iOS software updates can be installed using iTunes or over-the-air (OTA) on the device via HTTPS trusted channel. With iTunes, a full copy of iOS is downloaded and installed. OTA software updates download only the components required to complete an update, improving network efficiency, rather than downloading the entire OS. Additionally, software updates can be cached on a local network server running the caching service on OS X Server so that iOS devices do not need to access Apple servers to obtain the necessary update data.

During an iOS upgrade, iTunes (or the device itself, in the case of OTA software updates) connects to the Apple installation authorization server and sends it a list of cryptographic measurements for each part of the installation bundle to be installed (for example, LLB, iBoot, the kernel, and OS image), a random anti-replay value (nonce), and the device's unique ID (ECID).

The authorization server checks the presented list of measurements against versions for which installation is permitted and, if it finds a match, adds the ECID to the measurement and signs the result. The server passes a complete set of signed data to the device as part of the upgrade process. Adding the ECID "personalizes" the authorization for the requesting device. By authorizing and signing only for known measurements, the server ensures that the update takes place exactly as provided by Apple.

The boot-time, chain-of-trust evaluation verifies that the signature comes from Apple and that the measurement of the item loaded, combined with the device's ECID, matches what was covered by the signature.

These steps ensure that the authorization is for a specific device and that an old iOS version from one device can't be copied to another. The nonce prevents an attacker from saving the server's response and using it to tamper with a device or otherwise alter the system software.

Note that this ensures the integrity and authenticity of software updates. A TLS trusted channel is provided for this process.

8.7.4 Security Updates

Apple generally does not disclose, discuss, or confirm security issues until a full investigation is complete and any necessary patches or releases are available. Once an issue has been confirmed and a patch has been made available references containing technical details on the patches / Common Vulnerabilities and Exposures (CVEs), etc are released. Apple also

distributes information about security issues in its products through security advisories. Advisories are provided through the security-announce mailing list. Resources include the following.

Contact Apple About Security Issues https://support.apple.com/en-us/HT201220

Apple Security Updates (Advisories) https://support.apple.com/en-us/HT201222

Security-Announce Mailing List (receive Apple security advisories through) https://lists.apple.com/mailman/listinfo/security-announce/

8.7.5 Domain Isolation

The TOE does not support Unstructured Supplementary Service Data (USSD) or Man-Machine Interface (MMI) codes and also does not support auxiliary boot modes.

All applications are executed in their own domain or 'sandbox' which isolates the application from other applications and the rest of the system. Stack-based buffer overflow protection is implemented for every sandbox. They are also restricted from accessing files stored by other applications or from making changes to the device configuration. Each application has a unique home directory for its files, which is randomly assigned when the application is installed. If a third-party application needs to access information other than its own, it does so only by using services explicitly provided by iOS.

Stack-based buffer overflow protection implementations in iOS include the following.

- Automatic reference counting (ARC): a memory management system that handles the reference count of objects automatically at compile time
- Address space layout randomization (ASLR): discussed below
- Stack-smashing protection: by utilizing a canary on the stack (Apple recommends that developers compile applications using the -fstack-protector-all compiler flag.)

System files and resources are also shielded from the user's apps. The majority of iOS runs as the non-privileged user "mobile," as do all third-party apps. The entire OS partition is mounted as read-only. Unnecessary tools, such as remote login services, aren't included in the system software, and APIs do not allow apps to escalate their own privileges to modify other apps or iOS itself.

Access by third-party apps to user information and features is controlled using declared entitlements. Entitlements are key value pairs that are signed in to an app and allow authentication beyond runtime factors like a UNIX user ID. Since entitlements are digitally signed, they cannot be changed. Entitlements are used extensively by system apps and daemons to perform specific privileged operations that would otherwise require the process to run as root. This greatly reduces the potential for privilege escalation by a compromised system application or daemon.

Address space layout randomization (ASLR) protects against the exploitation of memory corruption bugs. All TSF binaries and libraries use ASLR to ensure that all memory regions are randomized upon launch. Xcode, the iOS development environment, automatically compiles third-party programs with ASLR support turned on. Address space layout randomization is used for every sandbox used to execute applications in. There are 8 bits of randomness taken from the application processor TRNG involved in the randomization, the seed for the RNG comes from the seed that also feeds the approved DRBG for cryptographic use.

In addition, the Memory Management Unit (MMU) supports memory address translation using a translation table maintained by the OS kernel. For each page, the MMU maintains flags that allow or deny the read, write or execution of data. Execution in this case allows the CPU to fetch instructions from a given page.

8.7.6 Device Locking

The TOE is locked after a configurable time of user inactivity or upon request of the user. When the device is locked, the class key for the 'Complete Protection' class is wiped 10 seconds after locking, making files in that class inaccessible. This also applies for the class key of the 'Accessible when unlocked' Keychain class.

The lock screen of a device can be defined and set for supervised devices by an administrator using Apple Configurator 2 or an MDM service.

The TOE can be locked remotely either via the iCloud "Lost Mode" function or by an MDM system if the device is enrolled in management.

8.7.7 Time

The following security functional requirements make use of time.

- ALC_TSU_EXT
- FAU_GEN.1.2
- FIA_UAU.7
- FIA_X509_EXT.1.1
- FIA_X509_EXT.3.1
- FMT_SMF_EXT.1.1 Function 1:
- FMT_SMF_EXT.1.1 Function 2:
- FPT_STM.1.1
- FTA_SSL_EXT.1

When the device starts and the "Set Automatically" setting is set on the device the following services are used to synchronize the real-time clock on the device.

For A8 and later platforms the devices set time by GPS, unless GPS is unavailable, in which case the Apple NTP server will be used.

In the evaluated configuration the "Set Automatically" setting must be set.

When configured and maintained according to the Network, Identity and Time Zone (NITZ), Global Positioning Satellites (GPS), Network Time Protocol (NTP) standards or the cellular carrier time service the time may be considered reliable.

8.7.8 Inventory of TSF Binaries and Libraries

All user space binaries (applications as well as shared libraries) are subject to address space layout randomization. The logic is implemented in the binary loader and agnostic of a particular file or its contents. An inventory of TSF binaries and libraries has been provided to NIAP since the list is considered proprietary.

8.7.9 Self-Tests

Self-tests are performed by the three cryptographic modules included in the TOE.

These tests are sufficient to demonstrate that the TSF is operating correctly since they include each of the cryptographic modules included in the TSF. If the self-tests fail then the TSF will not operate.

8.7.9.1 Apple iOS CoreCrypto Cryptographic Module for ARM

The module performs self-tests to ensure the integrity of the module and the correctness of the cryptographic functionality at start up. In addition, the random bit generator requires continuous verification. The FIPS Self-Tests application runs all required module self-tests. This application is invoked by the iOS startup process upon device power on.

The execution of an independent application for invoking the self-tests in the libcorecrypto.dylib makes use of features of the iOS architecture: the module, implemented in libcorecrypto.dylib, is linked by libcommoncrypto.dylib which is linked by libSystem.dylib. The libSystem.dylib is a library that must be loaded into every application for operation. The library is stored in the kernel cache and therefore is not available in the file system as directly visible

files. iOS ensures that there is only one physical instance of the library and maps it to all application linking to that library. In this way, the module always stays in memory. Therefore, the self-test during startup time is sufficient as it tests the module instance loaded in memory which is subsequently used by every application on iOS.

All self-tests performed by the module are listed and described in this section.

Power-Up Self-Tests

The following tests are performed each time the Apple CoreCrypto Cryptographic Module for ARM starts and must be completed successfully for the module to operate in the FIPS approved mode. If any of the following tests fail, the device powers itself off. To rerun the self-tests on demand, the user must reboot the device.

Cryptographic Algorithm Tests

Algorithm	Modes	Test
AES implementations selected by the module for the corresponding environment AES-128	ECB, CBC, GCM, XTS	KAT Separate encryption / decryption operations are performed
DRBG (CTR_DRBG)	N/A	КАТ
HMAC-SHA-1, HMAC-SHA-256, HMAC- SHA-512	N/A	КАТ
	SIG(ver), SIG(gen)	Pair-wise consistency checks
RSA		KAT, Separate encryption /decryption operations are performed
ECDSA	Signature Generation, Signature Verification	Pair-wise consistency checks
Diffie-Hellman "Z" computation	N/A	КАТ
EC Diffie-Hellman "Z" computation	N/A	КАТ

Table 11: Apple CoreCrypto Cryptographic Module for ARM Cryptographic Algorithm Tests

Software / Firmware Integrity Tests

A software integrity test is performed on the runtime image of the Apple CoreCrypto Cryptographic Module for ARM. The CoreCrypto's HMAC-SHA-256 is used as an FIPS approved algorithm for the integrity test. If the test fails, then the device powers itself off.

Critical Function Tests

No other critical function test is performed on power up.

Conditional Tests

The following sections describe the conditional tests supported by the Apple CoreCrypto Cryptographic Module for ARM.

• Pair-wise Consistency Test

The Apple CoreCrypto Cryptographic Module for ARM does generate asymmetric keys and performs all required pair-wise consistency tests, the encryption/decryption as well as signature verification tests, with the newly generated key pairs.

SP 800-90A Assurance Tests

The Apple CoreCrypto Cryptographic Module for ARM performs a subset of the

assurance tests as specified in section 11 of SP 800-90A, in particular it complies with the mandatory documentation requirements and performs known-answer tests and prediction resistance.

 Critical Function Test No other critical function test is performed conditionally.

8.7.9.2 Apple CoreCrypto Kernel Cryptographic Module for ARM

The module performs self-tests to ensure the integrity of the module and the correctness of the cryptographic functionality at start up. In addition, the DRBG requires continuous verification. The FIPS Self-Tests functionality runs all required module self-tests. This functionality is invoked by the iOS Kernel startup process upon device initialization. If the self-tests succeed, the Apple CoreCrypto Kernel Cryptographic Module for ARM instance is maintained in the memory of the iOS Kernel on the device and made available to each calling kernel service without reloading. All self-tests performed by the module are listed and described in this section.

Power-Up Tests

The following tests are performed each time the Apple CoreCrypto Kernel Cryptographic Module for ARM starts and must be completed successfully for the module to operate in the FIPS approved mode. If any of the following tests fails the device shuts down automatically. To run the self- tests on demand, the user may reboot the device.

Cryptographic Algorithm Tests

Algorithm	Modes	Test
AES implementations selected by the module for the corresponding environment AES-128	ECB, CBC, XTS	KAT Separate encryption / decryption operations are performed
DRBG (CTR_DRBG)	N/A	КАТ
HMAC-SHA-1, HMAC-SHA- 256, HMAC-SHA-512	N/A	КАТ
ECDSA	Signature Generation, Signature Verification	pair-wise consistency test
RSA	Signature Verification	КАТ

Table 12: Apple CoreCrypto Kernel Cryptographic Module for ARM Cryptographic Algorithm Tests

Software/Firmware Integrity Tests

A software integrity test is performed on the runtime image of the Apple CoreCrypto Kernel Cryptographic Module for ARM. The CoreCrypto's HMAC-SHA256 is used as an Approved algorithm for the integrity test. If the test fails, then the device powers itself off.

Critical Function Tests

No other critical function test is performed on power up.

Conditional Tests

The following sections describe the conditional tests supported by the Apple CoreCrypto Kernel Cryptographic Module for ARM.

Continuous Random Number Generator Test

The Apple CoreCrypto Kernel Cryptographic Module for ARM performs a continuous

random number generator test, whenever CTR_DRBG is invoked. In addition, the seed source implemented in the operating system kernel also performs a continuous self-test.

• Pair-wise Consistency Test

The Apple CoreCrypto Kernel Cryptographic Module for ARM generates asymmetric ECDSA key pairs and performs all required pair-wise consistency tests (signature generation and verification) with the newly generated key pairs.

• SP800-90A Assurance Tests

The Apple CoreCrypto Kernel Cryptographic Module for ARM performs a subset of the assurance tests as specified in section 11 of SP800-90A, in particular it complies with the mandatory documentation requirements and performs known-answer tests and prediction resistance.

Critical Function Test

No other critical function test is performed conditionally.

8.7.9.3 Apple Secure Key Store Cryptographic Module v9.0

FIPS 140-2 requires that the module perform self-tests to ensure the integrity of the module and the correctness of the cryptographic functionality at start up. In addition, the noise source feeding the random bit generator requires continuous verification. The module runs all required module self-tests pertaining to the firmware. This self-test is invoked automatically when starting the module. In addition, during startup of the hardware, the hardware DRBG invokes its independent self-test.

The occurrence of a self-test error in either the firmware or the hardware DRBG triggers an immediate shutdown of the device preventing any operation.

All self-tests performed by the module are listed and described in this section.

Power-Up Tests

The following tests are performed each time the Apple iPad and iPhone Mobile Devices with iOS 12 starts and must be completed successfully for the module to operate in the FIPS approved mode. If any of the following tests fails the device powers itself off. To rerun the self-tests on demand, the user must reboot the device.

Cryptographic Algorithm Tests

Algorithm	Modes	Test
AES Implementation selected by the module for the corresponding environment AES-128	ECB, CBC	KAT ²⁴ Separate encryption / decryption operations are performed
AES SKG Hardware Accelerator Implementation AES-128	ECB, CBC	KAT Separate encryption / decryption operations are performed
Hardware DRBG (CTR_DRBG)	N/A	КАТ
HMAC-SHA-1, HMAC-SHA-256, HMAC-SHA-512	N/A	KAT ²⁵
	SIG(ver), SIG(gen)	РСТ
EC Diffie-Hellman "Z" computation	N/A	КАТ

Software / Firmware Integrity Tests

A software integrity test is performed on the runtime image of the Apple iPad and iPhone Mobile Devices with iOS 12. The module's HMAC-SHA-256 is used as a FIPS approved algorithm for the integrity test. If the test fails, then the device powers itself off.

Critical Function Tests

No other critical function test is performed on power up.

Conditional Tests

The following sections describe the conditional tests supported by the Apple iPad and iPhone Mobile Devices with iOS 12.

• Pair-wise Consistency Test

The Apple iPad and iPhone Mobile Devices with iOS 12 perform pair-wise consistency tests on asymmetric keys generated for ECDSA cipher.

SP 800-90A Assurance Tests

The Apple iPad and iPhone Mobile Devices with iOS 12 perform a subset of the assurance tests as specified in section 11 of SP 800-90A, in particular it complies with the mandatory documentation requirements and perform known-answer tests and prediction resistance.

• Critical Function Test

No other critical function test is performed conditionally

8.8 TOE Access (FTA)

8.8.1 Session Locking

iOS devices can be configured to transit to a locked state after a configurable time interval of inactivity. This time can be defined by an administrator using a Configuration Profile.

Displaying notifications when in the locked state can be prohibited via the allowLockScreenNotificationsView key in the Restrictions Payload of a Configuration Profile.

²⁴ Self-test is subject to the "selector" approach for the different implementations of AES.

²⁵ Self-test is subject to the "selector" approach for the different implementations of SHA.

8.8.2 Restricting Access to Wireless Networks

Users and administrators can restrict the wireless networks an iOS device connects to. Using the Configuration Profile administrators can define the wireless networks the device is allowed to connect to and the EAP types allowed for authentication. This also includes the following attributes.

- Specification of the CA(s) from which the TSF will accept WLAN authentication server certificates(s)
- Security type
- Authentication protocol
- Client credentials to be used for authentication

For the list of radios supported by each device see Table 1: Devices Covered by the Evaluation. The standards listed there define the frequency ranges.

8.8.3 Lock Screen / Access Banner Display

An advisory warning message regarding unauthorized use of the TOE can be defined using an image that is presented during the lock screen. Configuration for this is described in FMT_SMF_EXT.1.1 Function 36.

Since the banner is an image there are no character limitations, information is restricted to what can be included in an image appropriate to the device display.

8.9 Trusted Path/Channels (FTP)

The TOE provides secured (encrypted and mutually authenticated) communication channels between itself and other trusted IT products through the use of 802.11-2012, 802.1X, EAP-TLS, TLS, and IPsec.

Protocol	ST requirements	Used for
802.11-2012	FTP_ITC_EXT.1.1(1) {MDF} {VPN} FTP_ITC_EXT.1.1(3) {WLAN}	Wireless access points
802.1X	FTP_ITC_EXT.1.1(1) {MDF} {VPN} FTP_ITC_EXT.1.1(3) {WLAN}	WLAN
EAP-TLS	FTP_ITC_EXT.1.1(1) {MDF} {VPN} FTP_ITC_EXT.1.1(3) {WLAN}	WLAN
TLS 1.0	FCS_TLSC_EXT.1.1 {WLAN}	Secure data transfer
TLS 1.1	FCS_TLSC_EXT.1.1 {WLAN}	Secure data transfer
TLS 1.2	FCS_TLSC_EXT.1.1 {MDF} FCS_TLSC_EXT.1.1 {WLAN}	Secure data transfer
IPsec	FTP_ITC_EXT.1.1(1) {MDF} {VPN} FCS_IPSEC_EXT.1 Extended: IPsec	VPN
Bluetooth 4.0, 4.2 and 5.0	FDP_UPC_EXT.1.1 {MDF}	Trusted IT products
HTTPS	FCS_HTTPS_EXT.1.1 {MDF} FDP_UPC_EXT.1.1 {MDF} FTP_ITC_EXT.1.1(1) {MDF} {VPN} FTP_ITC_EXT.1.1(2) {AGENT}	OTA updates; secure communication over a network

 Table 14: Protocols used for trusted channels

IPsec supports authentication using shared keys or certificate-based authentication.

8.9.1 EAP-TLS and TLS

The TOE supports EAP-TLS using TLS version 1.0, TLS 1.1 and TLS 1.2 and supports the following ciphersuites.

- TLS_RSA_WITH_AES_128_CBC_SHA as defined in RFC5246
- TLS_RSA_WITH_AES_256_CBC_SHA as defined in RFC5246
- TLS_RSA_WITH_AES_128_CBC_SHA256 as defined in RFC5246
- TLS_RSA_WITH_AES_256_CBC_SHA256 as defined in RFC5246

EAP-TLS can be configured as one of the EAP types accepted using the AcceptEAPTypes key in the Wi-Fi payload of the Configuration Profile.

When configuring the TOE to utilize EAP-TLS as part of a Wi-Fi Protected Access 2 (WPA2) protected Wi-Fi-network, the CA certificate(s) to which the server's certificate must chain can be configured using the PayLoadCertificateAnchorUUID key in the Wi-Fi payload of the Configuration Profile.

Using the TLSAllowTrustExceptions key in the Wi-Fi payload of the Configuration Profile the administrator can enforce that untrusted certificates are not accepted and the authentication fails if such an untrusted certificate is presented.

The TOE provides mobile applications an API service for TLS version 1.2 including support for following ciphersuites from FCS_TLSC_EXT.1.

- TLS_RSA_WITH_AES_128_CBC_SHA256 as defined in RFC 5246
- TLS_RSA_WITH_AES_256_CBC_SHA256 as defined in RFC 5246
- TLS_ECDHE_ECDSA_WITH_AES_128_CBC_SHA256 as defined in RFC 5289
- TLS_ECDHE_ECDSA_WITH_AES_256_CBC_SHA384 as defined in RFC 5289
- TLS_ECDHE_ECDSA_WITH_AES_128_GCM_SHA256 as defined in RFC 5289
- TLS_ECDHE_ECDSA_WITH_AES_256_GCM_SHA384 as defined in RFC 5289

In addition to these ciphersuites that have been tested as part of the evaluation, other ciphersuites are supported by iOS 12. These are listed at https://developer.apple.com/documentation/security/1550981-ssl_cipher_suite_values?language=objc

Furthermore, the elliptic curve cipher suites above may utilize the following supported elliptic curve extensions by default.

- secp256r1
- secp384r1

Additional supported elliptic curve extensions below are also enabled by iOS and may be disabled in the Operational Environment.

• x25519

When an application uses the provided APIs to attempt to establish a trusted channel, the TOE will compare the DN contained within the peer certificate (specifically the Subject CN, as well as any Subject Alternative Name fields, IP Address, or Wildcard certificate if applicable) to the DN of the requested server. If the DN in the certificate does not match the expected DN for the peer, then the application cannot establish the connection.

Applications can request from the TOE the list of ciphersuites supported and then define which of the supported ciphersuites they enable for the TLS protected session they are going to set up. Once the connection has been set up the application can retrieve the ciphersuite negotiated with the communication partner.

When setting up a TLS session, the library function for the handshake (SSLHandshake) will indicate, via a result code, any error that occurred during the certificate chain validation.

Communication between the Agent and the MDM Server is protected by TLS using the above supported cipher specifications.

Certificate pinning is supported and is described in [HTTPSTN2232]. The user of the TLS framework can use this certificate pinning support. However, existing TLS clients in the TOE, such as the Safari browser, do not support certificate pinning.

8.9.2 Bluetooth

The TOE supports Bluetooth (4.0, 4.2 and 5.0) with the following Bluetooth profiles.

- Hands-Free Profile (HFP 1.6)
- Phone Book Access Profile (PBAP)
- Advanced Audio Distribution Profile (A2DP)
- Audio/Video Remote Control Profile (AVRCP 1.4)
- Personal Area Network Profile (PAN)
- Human Interface Device Profile (HID)
- Message Access Profile (MAP)

Users can pair their device with a remote Bluetooth device using the 'Set up Bluetooth Device' option from the Bluetooth status menu. They can also remove a device from the device list.

Manual authorization is implicitly configured since pairing can only occur when explicitly authorized through the Settings»Bluetooth interface. During the pairing time, another device (or the iOS) can send a pairing request. Commonly, a six-digit number is displayed on both sides which must be manually matched by a user, i.e. the PIN is shown and the user must accept it before the pairing completes. If one device does not support this automatic exchange of a PIN, a window for entering a manual PIN is shown. That PIN must match on both sides.

iOS requires that remote Bluetooth devices support an encrypted connection. Devices that want to pair with the TOE via Bluetooth are required by Apple to use Secure Simple Pairing, which uses ECDH based authentication and key exchange. See the Specification of the Bluetooth System [BT] for details. No data can be transferred via Bluetooth until pairing has been completed.

The only time the device is Bluetooth discoverable is when the Bluetooth configuration panel is active and in the foreground (there is no toggle switch for discoverable or not discoverable—unless the configuration panel is the active panel, the device is not discoverable).

Connections via Bluetooth/LE are secured using AES-CTR-128 with CBC-MAC (CCM) mode. A local database is kept of all Bluetooth device addresses for paired devices which is checked prior to any automatic connection attempt. Additionally, Bluetooth devices may not establish more than one connection. Multiple connection attempts from the same BD_ADDR for an established connection will be discarded. For details of the security of Bluetooth/LE see the Specification of the Bluetooth System [BT].

iOS supports L2CAP through an API in the IOBluetoothDevice class.

An RFCOMM channel object can be obtained by opening an RFCOMM channel in a device, or by requesting a notification when a channel is created (this is commonly used to provide services). See the IOBluetooth RFCOMMChannel class.

8.9.3 Wireless LAN

The TOE implements the wireless LAN protocol as defined in IEEE 802.11 (2012). The TOE uses the random number generators of the CoreCrypto cryptographic modules for the generation of keys and other random values used as part of this protocol.

As required by IEEE 802.11 (2012), the TOE implements the CTR with CBC-MAC protocol (CCMP) with AES (128-bit key) as defined in section 11.4.3 of 802.11. This protocol is mandatory for IEEE 802.11 (2012) and is also the default protocol for providing confidentiality and integrity for wireless LANs that comply with IEEE 802.11. The implementation of the AES algorithm is performed by the bulk encryption operation of the WLAN chip.

AES key wrapping as defined in NIST SP 800-38F is used to wrap the Group Temporal Key (GTK), which is sent in an Extensible Authentication Protocol (EAPOL) key frame in message three of the 4-way handshake defined in section 11.6.2 of IEEE 802.11 (2012).

AES key unwrapping is performed as described in NIST SP 800-38F section 6.1, Algorithm 2: $W^{-1}(C)$, and in section 6.2, Algorithm 4: KW-AD(C).

Processor	Device Name	Model Number	Wi-Fi Alliance
		A1549	WFA55892 / WFA55890
	iPhone 6	A1586	WFA55892 / WFA55890
		A1589	WFA55892 / WFA55890
		A1522	WFA55891 / WFA55893
A8	iPhone 6 Plus	A1524	WFA55891 / WFA55893
		A1593	WFA55891 / WFA55893
	De lastat d	A1538	WFA61719
	iPad mini 4	A1550	WFA61719
4.0)/		A1566	WFA56012 / WFA56011
A8X	iPad Air 2	A1567	WFA56012 / WFA56011
		A1633	WFA60693
	iPhone 6s	A1688	WFA60693
		A1691	WFA60693
		A1700	WFA60693
		A1634	WFA60694
		A1687	WFA60694
A9	iPhone 6s Plus	A1690	WFA60694
		A1699	WFA60694
		A1662	WFA64671 / WFA64670
	iPhone SE	A1723	WFA64671 / WFA64670
		A1724	WFA64671 / WFA64670
	iPad 9.7-inch	A1822	WFA70147 / WFA70146
	(5 th generation)	A1823	WFA70147 / WFA70146
		A1673	WFA64673 / WFA64672
	iPad Pro 9.7-inch	A1674	WFA64673 / WFA64672
A9X		A1675	WFA64673 / WFA64672
	iDed Dro 10.0 inch	A1584	WFA61740 / WFA61525
	iPad Pro 12.9-inch	A1652	WFA61740 / WFA61525
	Dhana 7	A1660	WFA66686 / WFA66689
A10 Fusion	iPhone 7	A1779	WFA66686 / WFA66689

Processor	Device Name	Model Number	Wi-Fi Alliance
		A1780	WFA66686 / WFA66689
		A1778	WFA66686 / WFA66689
		A1661	WFA66691 / WFA66687
	Dhana 7 Dhua	A1785	WFA66691 / WFA66687
	iPhone 7 Plus	A1786	WFA66691 / WFA66687
		A1784	WFA66691 / WFA66687
	iPad 9.7-inch	A1893	WFA76394 / WFA76387
	(6 th generation)	A1954	WFA76394 / WFA76387
	iPad Pro	A1670	WFA70412 / WFA70651
	12.9-inch	A1671	WFA70412 / WFA70651
A10X	(2 nd generation)	A1821	WFA70412 / WFA70651
Fusion		A1701	WFA70413 / WFA70652
	iPad Pro 10.5-inch	A1709	WFA70413 / WFA70652
		A1852	WFA70413 / WFA70652
		A1863	WFA72374 / WFA72354
		A1906	WFA72374 / WFA72354
	iPhone 8	A1907	WFA72374 / WFA72354
		A1905	WFA72374 / WFA72354
		A1864	WFA72375 / WFA72355
		A1898	WFA72375 / WFA72355
A11 Bionic	iPhone 8 Plus	A1899	WFA72375 / WFA72355
		A1897	WFA72375 / WFA72355
		A1865	WFA72376 / WFA72356
		A1902	WFA72376 / WFA72356
	iPhone X	A1903	WFA72376 / WFA72356
		A1901	WFA72376 / WFA72356
		A1920	WFA 77787
		A2097	WFA 77787
	iPhone Xs	A2098	WFA 77787
		A2099	WFA 77787
		A2100	WFA 77787
		A1921	WFA 78758
A12 Bionic		A2101	WFA 78758
	iPhone Xs Max	A2102	WFA 78758
		A2103	WFA 78758
		A2104	WFA 78758
		A1984	WFA 77788
	iPhone XR	A2105	WFA 77788

Processor	Device Name	Model Number	Wi-Fi Alliance
		A2106	WFA 77788
		A2107	WFA 77788
		A2108	WFA 77788
		A1934	WFA 78760
	11-inch iPad Pro	A1979	WFA 78760
		A1980	WFA 78760
A12X		A2013	WFA 78760
Bionic		A2014	WFA 77796
	12.9 inch iPad Pro	A1876	WFA 77796
	12.9 11011 1780 710	A1895	WFA 77796
		A1983	WFA 77796

Table	15:	WiFi Alliance	certificates
i anio			00111100000

Additionally, PRF-384 is implemented as defined in IEEE 802.11-2012, "Wireless LAN Medium Access Control (MAC) and Physical Layer (PHY) Specifications", section 11.6.1.2. It is implemented in the TOE as part of the WPA implementation and is used for the key generation of AES keys when the Counter Mode CBC-MAC Protocol (CCMP) cipher (defined in section 11.4.3.1 of IEEE 802.11-2012) is used.

The Random Bit Generator used is the one provided by the main device.

8.9.4 VPN

8.9.4.1 AlwaysOn VPN

For managed and supervised devices, the TOE must be configured with an 'AlwaysOn' VPN where the organization has full control over device traffic by tunneling all IP traffic back to the organization using an Internet Key Exchange (IKE) v2 based IPsec tunnel. A specific set of configuration key values dedicated to the VPN type 'AlwaysOn' allows the specification of the interfaces (cellular or Wi-Fi) for which the VPN is 'AlwaysOn' (default is: for both), the specification of exceptions from this service (only VoiceMail and AirPrint can be listed as exceptions), and the definition of exceptions for Captive networking (if any).

Note: Captive networks are also known as "subscription" or "Wi-Fi Hotspot" networks. These are often found in public locations.

For IKEv2 the configuration contains the following (among other items).

- The IP address or hostname of the VPN server
- The identifier of the IKEv2 client in one of the supported formats
- The authentication method (shared key or certificate)
- The server certificate (for certificate-based authentication)
- If extended authentication is enabled
- The encryption algorithm (allows for AES-128, AES-256 (default), AES-128-GCM and AES-256-GCM. Single DES and 3DES shall not be used in the evaluated configuration.)
- The integrity algorithm (allows for SHA1-96, SHA1-160, SHA-2-256 (default), SHA2-384, SHA2-512. SHA1-96 shall not be used in the evaluated configuration).

8.9.4.2 IPsec General

IPsec is implemented in the TOE natively, as part of iOS, hence the packets are processed by the TOE. Packets are processed in little-endian order. There is no separate "client" application; the VPN tunnels are configured and controlled by Network Extension Framework, which is a part of the host operating system's Core OS Layer.

The TOE implements the IPsec protocol as specified in RFC 4301. Configuration of VPN connection setting, such as, authentication method and algorithm selection, is performed by the IPsec VPN client administrator.

The TOE enforces an "always on" configuration meaning that all traffic entering and leaving the TOE platform interfaces is protected via an IPsec VPN connection. The TOE allows a limited number of services to be configured to either not allow (DISCARD) or be sent plaintext (BYPASS). These services include applications that make use of Captive Networking Identifiers, Voice Mail, Cellular Services and AirPrint. All other communications are always sent through the IPsec tunnel (PROTECT within the Security Policy Database (SPD)). In order to set a service to match a PROTECT rule in the SPD, select "Allow traffic via tunnel." "Drop Traffic" will cause that traffic to match a DISCARD rule. "Allow traffic outside tunnel" will create a BYPASS rule for that service.

The SPD is implemented by the TOE, which as a managed device is configured using a Configuration Profile either manually, through the Apple Configurator 2, or via an MDM solution. See section 8.6.2, Configuration Profiles for more information.

All data (other than that described in 8.9.4.3 IPsec Characteristics) is sent through the encrypted tunnel. Any other plaintext data that is received is ignored. This happens automatically without the need to configure an explicit discard.

The VPN payload, described in [IOS_CFG] specifies how a packet is processed against the SPD and includes IPsec Dictionary Keys, IKEv2 Dictionary Keys, DNS Dictionary Keys, Proxies Dictionary Keys, and AlwaysOn Dictionary Keys.

In the evaluated configuration, a catch-all value must be set.

8.9.4.3 IPsec Characteristics

The TOE platform supports the following IPsec connection characteristics:

- IKEv2 (as defined in RFCs 7296 and 4307),
- Tunnel Mode,
- Symmetric algorithms for IKE and ESP encryption (AES-GCM-128, AES-GCM-256, AES-CBC-128, and AES-CBC-256),
- Integrity mechanisms (HMAC-SHA-1, HMAC-SHA-256, HMAC-SHA-384, and HMAC-SHA-512),
- Key Exchange (Diffie-Hellman Groups):
 - o 5(1536-bit MODP),
 - o 14(2048-bit MODP),
 - o 15(3072-bit MODP),
 - o 19(256-bit Random ECP), and
 - o 20 (384-bit Random ECP).

Each of these cryptographic mechanisms are provided by one of the following two cryptographic modules, Apple CoreCrypto Kernel Cryptographic Module for ARM or Apple CoreCrypto Cryptographic Module for ARM.

The key generation and key establishment for VPN are handled in the user space, while the bulk encryption is handled in the kernel space.

8.9.4.4 Peer authentication

The supported peer authentication mechanisms, include, RSA or ECDSA X.509v3 digital certificate authentication.

As part of the peer authentication process, a comparison is made of the distinguished name (DN) contained within the peer certificate (specifically the Subject CN, as well as any Subject Alternative Name fields) to the DN of the requested server. If the DN in the certificate does not match the expected DN for the peer, then the session will not be established.

If a subject alternative name (SAN) is present in the certificate, its contents takes precedence over the DN entry. If the SAN does not match that of the peer's identifier, the authentication process fails. If the SAN matches the peer's identifier, the authentication process is successful. Only if the SAN is not present, the DN of the certificate is applied.

8.9.4.5 IKE

In the evaluated configuration, the TOE does not support IKEv1. The TOE only supports IKEv2.

The TOE supports configurable time-based lifetimes for both IKEv2 Phase 1 and Phase 2 SAs. Phase 1 SAs are configurable to 24 hours and phase 2 SAs are configurable to 8 hours. Configuration settings are applied to the TOE via .xml profiles. These profiles can be generated via an MDM, an iOS specific tool such as "Apple Configurator 2," or by manually editing the .xml file directly.

The TOE generates the secret value 'x' and nonces used in the IKEv2 Diffie-Hellman key exchanges using the TOE platform CAVP validated DRBG specified (as specified in FCS_RBG_EXT.1). The possible lengths of 'x' and the nonces are 224, 256, or 384 bits.

The strength of the symmetric algorithm (in terms of the number of bits in the key) negotiated to protect the IKEv2/IKE_SA connection and the strength of the symmetric algorithm negotiated to protect the IKEv2 CHILD_SA connection is configured using .xml configuration files. The administrator must explicitly choose the cryptographic algorithms (including key strength) used for each SA. Key strength must be one of 128 or 256 bits as specified in the IKEv2 Dictionary Keys, EncryptionAlgorithm Key.

In the evaluated configuration, during negotiation the TOE will only negotiate the configured algorithms which must include an IKEv2/IKE_SA at least that of IKEv2 CHILD_SA. This configuration is specified in [CC_GUIDE].

8.10 Security Audit (FAU)

8.10.1 Audit Records

iOS logging capabilities are able to collect a wide array of information concerning TOE usage and configuration. The available commands and responses constitute audit records and must be configured by TOE administrators using profiles that are further explained in section 8.6.2. These profiles must also be used to determine the audit storage capacity as well as default action when capacity is reached.

Although the specific audit record format is determined via Configuration Profile, the following attributes form the baseline:

- Date and time the audit record was generated
- Process ID or information about the cause of the event
- Information about the intended operation
- Success or failure (where appropriate)

Audit record information is not available to TOE users or administrators on TOE devices and is only accessible externally on trusted workstations via the Apple Configurator 2 or to an MDM server on enrolled devices.

Depending on the underlying OS of the trusted workstation or MDM server, the audit records are transferred to the following locations.

- macOS
 - ~/Library/Logs/CrashReporter/MobileDevice/[Your_Device_Name]/
- Windows
 - C:\Users\[Your_User_Name]\AppData\Roaming\Apple Computer\Logs\CrashReporter\MobileDevice\[Your_Device_Name]\

8.10.2 MDM Agent Alerts

The MDM agent generates and sends an alert in response to an MDM server request (i.e., applying a policy, receiving a reachability event). The Status key field in Table 9: Wi-Fi CAVS Certificates is used as the alert message to satisfy the FAU_ALT_EXT.2 requirements. The MDM Agent's response is being used as the alert transfer mechanism.

When a Configuration Profile is sent to an MDM Agent, the MDM Agent responds using an "Alert", the *MDM Result Payload*, a plist-encoded dictionary containing the following keys, as well as other keys returned by each command.

Кеу	Туре	Content	
Status	String	Status. Legal values are	described as:
		Status value	Description
		Acknowledged	Everything went well.
		Error	An error has occurred. See the ErrorChain for details.
		CommandFormatError	A protocol error has occurred. The command may be malformed.
		ldle	The device is idle (there is no status).
		NotNow	The device received the command but cannot perform it at this time. It will poll the server again in the future.
UDID	String	UDID of the device	
CommandUUID	String	UUID of the command th	at this response is for (if any)
ErrorChain	Array	Optional—Array of diction errors that occurred	naries representing the chain of

Table 16: MDM Agent Status Commands

During installation:

- The user or administrator tells the device to install an MDM payload. The structure of this payload is described in the Structure of MDM Payloads section of [iOS_MDM].
- The device connects to the check-in server. The device presents its identity certificate for authentication, along with its UDID and push notification topic.

Note: Although UDIDs are used by MDM, the use of UDIDs is deprecated for iOS apps.

If the server accepts the device, the device provides its push notification device token to the server. The server should use this token to send push messages to the device. This check-in message also contains a PushMagic string. The server must remember this string and include it in any push messages it sends to the device.

During normal operation:

- The server (at some point in the future) sends out a push notification to the device.
- The device polls the server for a command in response to the push notification.
- The device performs the command.
- The MDM Agent contacts the server to report the result of the last command and to request the next command.

From time to time, the device token may change. When a change is detected, the device automatically checks in with the MDM Server to report its new push notification token.

Note: The device polls only in response to a push notification; it does not poll the server immediately after installation. The server must send a push notification to the device to begin a transaction.

The MDM Agent initiates communication with the MDM Server in response to a push notification by establishing a TLS connection to the MDM Server URL. The MDM Agent validates the server's certificate, and then uses the identity specified in its MDM payload as the client authentication certificate for the connection.

When an MDM Server wants to communicate with iPhone or iPad, a silent notification is sent to the MDM Agent via the Apple Push Notification (APN) service, prompting it to check in with the server. The process of notifying the MDM Agent does not send any proprietary information to or from the APNS. The only task performed by the push notification is to wake the device so it checks in with the MDM Server.

8.10.2.1 Queuing of Alerts

In cases where the TLS channel is unavailable, for example because the device is out of range of a suitable network, an alert in regard to the successful installation of policies is queued until the device is able to communicate with the server again. The queue cannot become long, because if the device is out of communication with the MDM server no additional requests can be received. If the MDM Server does not receive the alert, the MDM Server should re-initiate the transfer until a response is received from the device.

There are certain times when the device is not able to do what the MDM Server requests. For example, databases cannot be modified while the device is locked with Data Protection. When a device cannot perform a command due to these types of situations, it will send the NotNow status without performing the command. The server may send another command immediately after receiving this status, but chances are the following command will also be refused.

After sending a NotNow status, the device will poll the server at some future time. The device will continue to poll the server until a successful transaction is completed.

The device does not cache the command that was refused. If the server wants the device to retry the command, it must send the same command again later, when the device polls the server.

The server does not need to send another push notification in response to this status. However, the server may send another push notification to the device to have it poll the server immediately.

The following commands are guaranteed to execute on iOS, and never return NotNow.

- DeviceInformation
- ProfileList
- DeviceLock
- EraseDevice
- ClearPasscode
- CertificateList
- ProvisioningProfileList

- InstalledApplicationList
- Restrictions

8.10.2.2 Alerts on successful application of policies

Candidate policies are generated by the administrator and disseminated as a Configuration Profile using one of the methods already described in section 8.6.2 above.

The protocol for managing Configuration Profiles between the MDM Server and the MDM Agent is defined by the MDM Protocol [iOS_MDM].

When the application of policies to a mobile device is successful the MDM Agent replies with an MDM Result Payload with Status value "Acknowledged".

If a policy update is not successfully installed then the MDM Agent replies with an MDM Result Payload with Status value "Error" or CommandFormatError, "Idle" and "NotNow".

8.10.2.3 Alerts on receiving periodic reachability events

Periodic reachability events are initiated by the MDM Server using Push Notifications. When a periodic reachability event is received the MDM Agent contacts the server in the manner described in section 8.10.1, above.

8.11 Inventory of TSF binaries and libraries

A proprietary inventory was provided to NIAP in support of the Assurance Activity for FPT_AEX_EXT.3.

Abbreviations and Acronyms

A2DP	Advanced Audio Distribution Profile
ACL	Access Control List
AES	Advanced Encryption Standard
API	Application Programmer Interface
APN	Apple Push Notification
APNS	Apple Push Notification Service
ARC	Advanced Reference Counting
ARM	Advanced RISC Machine
ASLR	Address Space Layout Randomization
AVRCP	Audio/Video Remote Control Profile
BAF	Biometric Authentication Factors
BR/EDR	Basic Rate/Enhanced Data Rate
CAVS	Cryptographic Algorithm Validation System
СВС	Cypher Block Chaining
CC	Common Criteria
ССМ	Counter with CBC-MAC
ССМР	Counter Mode CBC-MAC Protocol
CDMA	Code Division Multiple Access
CN	Common Name
CN CTR	Common Name Counter
-	
CTR	Counter
CTR CVE	Counter Common Vulnerabilities and Exposures
CTR CVE DAR	Counter Common Vulnerabilities and Exposures Data-at-Rest
CTR CVE DAR DC-HSDPA	Counter Common Vulnerabilities and Exposures Data-at-Rest Dual-Carrier High Speed Packet Access
CTR CVE DAR DC-HSDPA DEK	Counter Common Vulnerabilities and Exposures Data-at-Rest Dual-Carrier High Speed Packet Access Data Encryption Key
CTR CVE DAR DC-HSDPA DEK DEP	Counter Common Vulnerabilities and Exposures Data-at-Rest Dual-Carrier High Speed Packet Access Data Encryption Key Device Enrollment Program
CTR CVE DAR DC-HSDPA DEK DEP DES	Counter Common Vulnerabilities and Exposures Data-at-Rest Dual-Carrier High Speed Packet Access Data Encryption Key Device Enrollment Program Data Encryption Standard
CTR CVE DAR DC-HSDPA DEK DEP DES DFU	Counter Common Vulnerabilities and Exposures Data-at-Rest Dual-Carrier High Speed Packet Access Data Encryption Key Device Enrollment Program Data Encryption Standard Device Firmware Upgrade
CTR CVE DAR DC-HSDPA DEK DEP DES DFU DH	Counter Common Vulnerabilities and Exposures Data-at-Rest Dual-Carrier High Speed Packet Access Data Encryption Key Device Enrollment Program Data Encryption Standard Device Firmware Upgrade Diffie-Hellman
CTR CVE DAR DC-HSDPA DEK DEP DES DFU DH DH	Counter Common Vulnerabilities and Exposures Data-at-Rest Dual-Carrier High Speed Packet Access Data Encryption Key Device Enrollment Program Data Encryption Standard Device Firmware Upgrade Diffie-Hellman Direct Memory Access
CTR CVE DAR DC-HSDPA DEK DEP DES DFU DH DH DMA DN	Counter Common Vulnerabilities and Exposures Data-at-Rest Dual-Carrier High Speed Packet Access Data Encryption Key Device Enrollment Program Data Encryption Standard Device Firmware Upgrade Diffie-Hellman Direct Memory Access Distinguished Name
CTR CVE DAR DC-HSDPA DEK DEP DES DFU DH DH DMA DN DNS	Counter Common Vulnerabilities and Exposures Data-at-Rest Dual-Carrier High Speed Packet Access Data Encryption Key Device Enrollment Program Data Encryption Standard Device Firmware Upgrade Diffie-Hellman Direct Memory Access Distinguished Name Domain Name Server
CTR CVE DAR DC-HSDPA DEK DEP DES DFU DH DH DMA DN DNS DRBG	Counter Common Vulnerabilities and Exposures Data-at-Rest Dual-Carrier High Speed Packet Access Data Encryption Key Device Enrollment Program Data Encryption Standard Device Firmware Upgrade Diffie-Hellman Direct Memory Access Distinguished Name Domain Name Server Deterministic Random Bit Generator
CTR CVE DAR DC-HSDPA DEK DEP DES DFU DH DH DMA DN DNS DRBG DRNG	Counter Common Vulnerabilities and Exposures Data-at-Rest Dual-Carrier High Speed Packet Access Data Encryption Key Device Enrollment Program Data Encryption Standard Device Firmware Upgrade Diffie-Hellman Direct Memory Access Distinguished Name Domain Name Server Deterministic Random Bit Generator Deterministic Random Number Generator

EAREntropy Assessment ReportECElliptic CurveECBElectronic CodebookECCElliptic Curve CryptographyECDHElliptic Curve Diffie-HellmanECDSAElliptic Curve Digital Signal AlgorithmECDBElliptic Curve Digital Signal AlgorithmECDAElliptic Curve Digital Signal AlgorithmECDAElectronic Chip IdentificationEDFExtended Package (for a Protection Profile)EVDOEvolution-Data OptimizedFARFalse Acceptance RateFDD-LTEFrequency-Division Duplex-Long Term EvolutionFIAIdentification and AuthenticationGGMGalois/Counter ModeGIDGroup KeyGPSGlobal System for Mobile CommunicationGTKGroup Temporal KeyHFPHands-Free ProfileHIDHuman Interface Device ProfileHIDHuman Interface Device ProfileHIDJavaScript Object NotationJTAGJoint Test Action Group <th>EAP-TLS</th> <th>Extensible Authentication Protocol Transport Layer Security</th>	EAP-TLS	Extensible Authentication Protocol Transport Layer Security
ECBElectronic CodebookECCElliptic Curve CryptographyECDHElliptic Curve Diffie-HellmanECDSAElliptic Curve Digital Signal AlgorithmECDElectronic Chip IdentificationEDGEEnhanced Data rates for GSM EvolutionEPExtended Package (for a Protection Profile)EV-D0Evolution-Data OptimizedFARFalse Acceptance RateFDD-LTEFrequency-Division Duplex-Long Term EvolutionFIAIdentification and AuthenticationFIPSFederal Information Processing StandardGCMGalois/Counter ModeGIDGroup KeyGPSGlobal System for Mobile CommunicationGTKGroup Temporal KeyHFPHands-Free ProfileHIDHuman Interface Device ProfileHIDHuman Interface Devices PlusIKEInternet Key ExchangeIOMMUinput-output memory management unitIPsecInternet Key ExchangeIOMMUjoint Test Action GroupKATKnown Answer TestKDFKey Derivation FunctionKEKKey Encryption KeyKWKey WrapLELow EnergyLBLow Level Bootloader	EAR	Entropy Assessment Report
ECCElliptic Curve CryptographyECDHElliptic Curve Diffie-HellmanECDSAElliptic Curve Digital Signal AlgorithmECIDElectronic Chip IdentificationEDGEEnhanced Data rates for GSM EvolutionEPExtended Package (for a Protection Profile)EV-D0Evolution-Data OptimizedFARFalse Acceptance RateFDD-LTEFrequency-Division Duplex-Long Term EvolutionFIAIdentification and AuthenticationFIPSFederal Information Processing StandardGCMGalois/Counter ModeGIDGroup KeyGPSGlobal Positioning SatellitesGSMGlobal System for Mobile CommunicationGTKGroup Temporal KeyHFPHands-Free ProfileHIDHuman Interface Device ProfileHIDHuman Interface Devices PlusIKEInternet Key ExchangeIOMMUinput-output memory management unitIPsecInternet Key ExchangeIOMMUjoint Test Action GroupKATKnown Answer TestKDFKey Encryption KeyKWKey UrapLELow EnergyLLBLow-Level Bootloader	EC	Elliptic Curve
ECDHElliptic Curve Diffie-HellmanECDSAElliptic Curve Digital Signal AlgorithmECIDElectronic Chip IdentificationEDGEEnhanced Data rates for GSM EvolutionEPExtended Package (for a Protection Profile)EV-DOEvolution-Data OptimizedFARFalse Acceptance RateFDD-LTEFrequency-Division Duplex-Long Term EvolutionFIAIdentification and AuthenticationFIPSFederal Information Processing StandardGCMGalois/Counter ModeGIDGroup KeyGPSGlobal Positioning SatellitesGSMGlobal System for Mobile CommunicationGTKGroup Temporal KeyHFPHands-Free ProfileHIDHuman Interface Device ProfileHIDHuman Interface SelusIKEInternet Key ExchangeIOMMUinput-output memory management unitIPsecInternet Protocol SecurityIVInitialization VectorJSONJavaScript Object NotationJTAGJoint Test Action GroupKATKnown Answer TestKDFKey Derivation FunctionKEKKey Encryption KeyKWKey WrapLELow-Level Bootloader	ECB	Electronic Codebook
ECDSAElliptic Curve Digital Signal AlgorithmECIDElectronic Chip IdentificationEDGEEnhanced Data rates for GSM EvolutionEDGEExtended Package (for a Protection Profile)EV-DOEvolution-Data OptimizedFARFalse Acceptance RateFDD-LTEFrequency-Division Duplex-Long Term EvolutionFIAIdentification and AuthenticationFIPSFederal Information Processing StandardGCMGalois/Counter ModeGIDGroup KeyGPSGlobal Positioning SatellitesGSMGlobal System for Mobile CommunicationGTKGroup Temporal KeyHFPHands-Free ProfileHIDHuman Interface Device ProfileHIDHuman Interface Suge Authentication CodeHSPA+High Speed Packet Access PlusIKEInternet Key ExchangeIOMMUinput-output memory management unitIPsecInternet Protocol SecurityIVInitialization VectorJSONJavaScript Object NotationJTAGJoint Test Action GroupKATKnown Answer TestKDFKey Derivation FunctionKEKKey Derivation FunctionKEKKey Sencryption KeyKWKey WrapLELow-Level Bootloader	ECC	Elliptic Curve Cryptography
ECIDElectronic Chip IdentificationEDGEEnhanced Data rates for GSM EvolutionEPExtended Package (for a Protection Profile)EV-DOEvolution-Data OptimizedFARFalse Acceptance RateFDD-LTEFrequency-Division Duplex-Long Term EvolutionFIAIdentification and AuthenticationFIPSFederal Information Processing StandardGCMGalois/Counter ModeGIDGroup KeyGPSGlobal Positioning SatellitesGSMGlobal System for Mobile CommunicationGTKGroup Temporal KeyHFPHands-Free ProfileHIDHuman Interface Device ProfileHIDHuman Interface Device ProfileHIDInternet Key ExchangeIOMMUinput-output memory management unitIPsecInternet Net ExchangeIOMMUJavaScript Object NotationJTAGJoint Test Action GroupKATKnown Answer TestKDFKey Derivation FunctionKEKKey Encryption KeyKWKey WrapLELow Level Bootloader	ECDH	Elliptic Curve Diffie-Hellman
EDGEEnhanced Data rates for GSM EvolutionEPExtended Package (for a Protection Profile)EV-DOEvolution-Data OptimizedFARFalse Acceptance RateFDD-LTEFrequency-Division Duplex-Long Term EvolutionFIAIdentification and AuthenticationFIPSFederal Information Processing StandardGCMGalois/Counter ModeGIDGroup KeyGPSGlobal Positioning SatellitesGSMGlobal System for Mobile CommunicationGTKGroup Temporal KeyHFPHands-Free ProfileHIDHuman Interface Device ProfileHMACKeyed-hash Message Authentication CodeHSPA+High Speed Packet Access PlusIKEInternet Key ExchangeIOMMUinput-output memory management unitIPsecInternet Protocol SecurityIVInitialization VectorJSONJavaScript Object NotationJTAGJoint Test Action GroupKATKnown Answer TestKDFKey Derivation FunctionKEKKey Encryption KeyKWKey WrapLELow EnergyLLBLow-Level Bootloader	ECDSA	Elliptic Curve Digital Signal Algorithm
EPExtended Package (for a Protection Profile)EV-DOEvolution-Data OptimizedFARFalse Acceptance RateFDD-LTEFrequency-Division Duplex-Long Term EvolutionFIAIdentification and AuthenticationFIAIdentification and AuthenticationFIBSFederal Information Processing StandardGCMGalois/Counter ModeGIDGroup KeyGPSGlobal Positioning SatellitesGSMGlobal System for Mobile CommunicationGTKGroup Temporal KeyHFPHands-Free ProfileHIDHuman Interface Device ProfileHMACKeyed-hash Message Authentication CodeHSPA+High Speed Packet Access PlusIKEInternet Key ExchangeIOMMUinput-output memory management unitIPsecInternet SectorJSONJavaScript Object NotationJTAGJoint Test Action GroupKATKnown Answer TestKDFKey Derivation FunctionKEKKey Encryption KeyKWKey WrapLELow EnergyLLBLow-Level Bootloader	ECID	Electronic Chip Identification
EV-DOEvolution-Data OptimizedFARFalse Acceptance RateFDD-LTEFrequency-Division Duplex-Long Term EvolutionFIAIdentification and AuthenticationFIPSFederal Information Processing StandardGCMGalois/Counter ModeGIDGroup KeyGPSGlobal Positioning SatellitesGSMGlobal System for Mobile CommunicationGTKGroup Temporal KeyHFPHands-Free ProfileHIDHuman Interface Device ProfileHMACKeyed-hash Message Authentication CodeHSPA+High Speed Packet Access PlusIKEInternet Key ExchangeIOMMUinput-output memory management unitIPsecInternet Protocol SecurityIVInitialization VectorJSONJavaScript Object NotationJTAGJoint Test Action GroupKATKnown Answer TestKDFKey Encryption KeyKWKey WrapLELow EnergyLLBLow-Level Bootloader	EDGE	Enhanced Data rates for GSM Evolution
FARFalse Acceptance RateFDD-LTEFrequency-Division Duplex-Long Term EvolutionFIAIdentification and AuthenticationFIPSFederal Information Processing StandardGCMGalois/Counter ModeGIDGroup KeyGPSGlobal Positioning SatellitesGSMGlobal System for Mobile CommunicationGTKGroup Temporal KeyHFPHands-Free ProfileHIDHuman Interface Device ProfileHMACKeyed-hash Message Authentication CodeHSPA+High Speed Packet Access PlusIKEInternet Key ExchangeIOMMUinput-output memory management unitIPsecJavaScript Object NotationJSONJavaScript Object NotationJTAGJoint Test Action GroupKATKnown Answer TestKDFKey Encryption KeyKWKey WrapLELow EnergyLLBLow-Level Bootloader	EP	Extended Package (for a Protection Profile)
FDD-LTEFrequency-Division Duplex-Long Term EvolutionFIAIdentification and AuthenticationFIPSFederal Information Processing StandardGCMGalois/Counter ModeGIDGroup KeyGPSGlobal Positioning SatellitesGSMGlobal System for Mobile CommunicationGTKGroup Temporal KeyHFPHands-Free ProfileHIDHuman Interface Device ProfileHMACKeyed-hash Message Authentication CodeHSPA+High Speed Packet Access PlusIKEInternet Key ExchangeIOMMUinput-output memory management unitIPsecInternet Protocol SecurityIVInitialization VectorJSONJavaScript Object NotationJTAGJoint Test Action GroupKATKnown Answer TestKDFKey Encryption KeyKWKey WrapLELow EnergyLLBLow-Level Bootloader	EV-DO	Evolution-Data Optimized
FIAIdentification and AuthenticationFIPSFederal Information Processing StandardGCMGalois/Counter ModeGIDGroup KeyGPSGlobal Positioning SatellitesGSMGlobal System for Mobile CommunicationGTKGroup Temporal KeyHFPHands-Free ProfileHIDHuman Interface Device ProfileHMACKeyed-hash Message Authentication CodeHSPA+High Speed Packet Access PlusIKEInternet Key ExchangeIOMMUinput-output memory management unitIPsecInternet Protocol SecurityIVInitialization VectorJSONJavaScript Object NotationJTAGJoint Test Action GroupKATKnown Answer TestKDFKey Derivation FunctionKEKKey Encryption KeyKWKey WrapLELow EnergyLLBLow-Level Bootloader	FAR	False Acceptance Rate
FIPSFederal Information Processing StandardGCMGalois/Counter ModeGIDGroup KeyGPSGlobal Positioning SatellitesGSMGlobal System for Mobile CommunicationGTKGroup Temporal KeyHFPHands-Free ProfileHIDHuman Interface Device ProfileHMACKeyed-hash Message Authentication CodeHSPA+High Speed Packet Access PlusIKEInternet Key ExchangeIOMMUinput-output memory management unitIPsecInternet Protocol SecurityIVInitialization VectorJSONJavaScript Object NotationJTAGJoint Test Action GroupKATKnown Answer TestKDFKey Derivation FunctionKEKKey Encryption KeyKWLeLELow EnergyLLBLow-Level Bootloader	FDD-LTE	Frequency-Division Duplex-Long Term Evolution
GCMGalois/Counter ModeGIDGroup KeyGPSGlobal Positioning SatellitesGSMGlobal System for Mobile CommunicationGTKGroup Temporal KeyHFPHands-Free ProfileHIDHuman Interface Device ProfileHMACKeyed-hash Message Authentication CodeHSPA+High Speed Packet Access PlusIKEInternet Key ExchangeIOMMUinput-output memory management unitIPsecInternet Protocol SecurityIVInitialization VectorJSONJavaScript Object NotationJTAGJoint Test Action GroupKATKnown Answer TestKDFKey Derivation FunctionKEKKey Encryption KeyKWKey WrapLELow EnergyLLBLow-Level Bootloader	FIA	Identification and Authentication
GIDGroup KeyGPSGlobal Positioning SatellitesGSMGlobal System for Mobile CommunicationGTKGroup Temporal KeyHFPHands-Free ProfileHIDHuman Interface Device ProfileHMACKeyed-hash Message Authentication CodeHSPA+High Speed Packet Access PlusIKEInternet Key ExchangeIOMMUinput-output memory management unitIPsecInternet Protocol SecurityIVInitialization VectorJSONJavaScript Object NotationJTAGJoint Test Action GroupKATKnown Answer TestKDFKey Derivation FunctionKEKKey Encryption KeyKWKey WrapLELow EnergyLLBLow-Level Bootloader	FIPS	Federal Information Processing Standard
GPSGlobal Positioning SatellitesGSMGlobal System for Mobile CommunicationGTKGroup Temporal KeyHFPHands-Free ProfileHIDHuman Interface Device ProfileHMACKeyed-hash Message Authentication CodeHSPA+High Speed Packet Access PlusIKEInternet Key ExchangeIOMMUinput-output memory management unitIPsecInternet Protocol SecurityIVInitialization VectorJSONJavaScript Object NotationJTAGJoint Test Action GroupKATKnown Answer TestKDFKey Derivation FunctionKEKKey Encryption KeyKWKey WrapLELow EnergyLLBLow-Level Bootloader	GCM	Galois/Counter Mode
GSMGlobal System for Mobile CommunicationGTKGroup Temporal KeyHFPHands-Free ProfileHIDHuman Interface Device ProfileHMACKeyed-hash Message Authentication CodeHSPA+High Speed Packet Access PlusIKEInternet Key ExchangeIOMMUinput-output memory management unitIPsecInternet Protocol SecurityIVInitialization VectorJSONJavaScript Object NotationJTAGJoint Test Action GroupKATKnown Answer TestKDFKey Derivation FunctionKEKKey Encryption KeyKWKey WrapLELow EnergyLLBLow-Level Bootloader	GID	Group Key
GTKGroup Temporal KeyHFPHands-Free ProfileHIDHuman Interface Device ProfileHIDHuman Interface Device ProfileHMACKeyed-hash Message Authentication CodeHSPA+High Speed Packet Access PlusIKEInternet Key ExchangeIOMMUinput-output memory management unitIPsecInternet Protocol SecurityIVInitialization VectorJSONJavaScript Object NotationJTAGJoint Test Action GroupKATKnown Answer TestKDFKey Derivation FunctionKEKKey Encryption KeyKWKey WrapLELow EnergyLLBLow-Level Bootloader	GPS	Global Positioning Satellites
HFPHands-Free ProfileHIDHuman Interface Device ProfileHIDHuman Interface Device ProfileHMACKeyed-hash Message Authentication CodeHSPA+High Speed Packet Access PlusIKEInternet Key ExchangeIOMMUinput-output memory management unitIPsecInternet Protocol SecurityIVInitialization VectorJSONJavaScript Object NotationJTAGJoint Test Action GroupKATKnown Answer TestKDFKey Derivation FunctionKEKKey Encryption KeyKWKey WrapLELow EnergyLBLow-Level Bootloader	GSM	Global System for Mobile Communication
HIDHuman Interface Device ProfileHMACKeyed-hash Message Authentication CodeHSPA+High Speed Packet Access PlusIKEInternet Key ExchangeIOMMUinput-output memory management unitIPsecInternet Protocol SecurityIVInitialization VectorJSONJavaScript Object NotationJTAGJoint Test Action GroupKATKnown Answer TestKDFKey Derivation FunctionKEKKey Encryption KeyKWKey WrapLELow EnergyLBLow-Level Bootloader	GTK	Group Temporal Key
HMACKeyed-hash Message Authentication CodeHSPA+High Speed Packet Access PlusIKEInternet Key ExchangeIOMMUinput-output memory management unitIPsecInternet Protocol SecurityIVInitialization VectorJSONJavaScript Object NotationJTAGJoint Test Action GroupKATKnown Answer TestKDFKey Derivation FunctionKEKKey Encryption KeyKWKey WrapLELow EnergyLBLow-Level Bootloader	HFP	Hands-Free Profile
HSPA+High Speed Packet Access PlusIKEInternet Key ExchangeIOMMUinput-output memory management unitIPsecInternet Protocol SecurityIVInitialization VectorJSONJavaScript Object NotationJTAGJoint Test Action GroupKATKnown Answer TestKDFKey Derivation FunctionKEKKey Encryption KeyKWKey WrapLELow EnergyLLBLow-Level Bootloader	HID	Human Interface Device Profile
IKEInternet Key ExchangeIOMMUinput-output memory management unitIPsecInternet Protocol SecurityIVInitialization VectorJSONJavaScript Object NotationJTAGJoint Test Action GroupKATKnown Answer TestKDFKey Derivation FunctionKEKKey Encryption KeyKWKey WrapLELow EnergyLLBLow-Level Bootloader	HMAC	Keyed-hash Message Authentication Code
IOMMUinput-output memory management unitIPsecInternet Protocol SecurityIVInitialization VectorJSONJavaScript Object NotationJTAGJoint Test Action GroupKATKnown Answer TestKDFKey Derivation FunctionKEKKey Encryption KeyKWKey WrapLELow EnergyLBLow-Level Bootloader	HSPA+	High Speed Packet Access Plus
IPsecInternet Protocol SecurityIVInitialization VectorJSONJavaScript Object NotationJTAGJoint Test Action GroupKATKnown Answer TestKDFKey Derivation FunctionKEKKey Encryption KeyKWKey WrapLELow EnergyLBLow-Level Bootloader	IKE	Internet Key Exchange
IVInitialization VectorJSONJavaScript Object NotationJTAGJoint Test Action GroupKATKnown Answer TestKDFKey Derivation FunctionKEKKey Encryption KeyKWKey WrapLELow EnergyLBLow-Level Bootloader	ΙΟΜΜυ	input–output memory management unit
JSONJavaScript Object NotationJTAGJoint Test Action GroupKATKnown Answer TestKDFKey Derivation FunctionKEKKey Encryption KeyKWKey WrapLELow EnergyLBLow-Level Bootloader	IPsec	Internet Protocol Security
JTAGJoint Test Action GroupKATKnown Answer TestKDFKey Derivation FunctionKEKKey Encryption KeyKWKey WrapLELow EnergyLBLow-Level Bootloader	IV	Initialization Vector
KATKnown Answer TestKDFKey Derivation FunctionKEKKey Encryption KeyKWKey WrapLELow EnergyLBLow-Level Bootloader	JSON	JavaScript Object Notation
KDFKey Derivation FunctionKEKKey Encryption KeyKWKey WrapLELow EnergyLBLow-Level Bootloader		
KEKKey Encryption KeyKWKey WrapLELow EnergyLLBLow-Level Bootloader		
KWKey WrapLELow EnergyLLBLow-Level Bootloader	KDF	Key Derivation Function
LE Low Energy LLB Low-Level Bootloader		
LLB Low-Level Bootloader	KW	Key Wrap
LTE Long Term Evolution	LTE	Long Term Evolution

МАС	Message Authentication Code
MAP	Message Access Profile
MD	Mobile Device
MDF	Mobile Device Fundamentals
MDFPP	Mobile Device Fundamentals Protection Profile
MDM	Mobile Device Management
ММІ	Man-Machine Interface
MMU	Memory Management Unit
NDRNG	Non-deterministic Random Number Generator
NFC	Near Field Communication
NITZ	Network, Identity and Time Zone
NTP	Network Time Protocol
OCSP	Online Certificate Status Protocol
OSP	Organizational Security Policy
ΟΤΑ	Over-the-Air
ΡΑΑ	Processor Algorithm Accelerator
PAE	Port Access Entity
PAN	Personal Area Network Profile
PBAP	Phone Book Access Profile
PBKDF	Password-Based Key Derivation Function
PHY	Physical Layer
PKCS	Public Key Cryptography Standards
PP	Protection Profile
PRF	Pseudorandom Function
RBG	Random Bit Generator
REK	Root Encryption Key
RFC	Request for Comment
RISC	Reduced Instruction Set Computing
RSA	Rivest-Shamir-Adleman
S/MIME	Secure/Multipurpose Internet Mail Extensions
SA	Security Association
SAFAR	System Authentication False Acceptance Rate
SAN	Subject Alternative Name
SAR	Security Assurance Requirement
SCEP	Simple Certificate Enrollment Protocol
SDIO	Secure Digital Input Output
SEP	Secure Enclave Processor

SFR	Security Functional Requirement
SHA	Secure Hash Algorithm
SHS	Secure Hash Standard
SIG	Signature
SKS	Secure Key Store
SP	Special Publication
SP	Security Policy
SPD	Security Policy Database
SSID	Service Set Identifier
SSL	Secure Sockets Layer
ST	Security Target
TD-LTE	Time Division Long-Term Evolution
TD-SCDMA	Time Division Synchronous Code Division Multiple Access
TLS	Transport Layer Security
TOE	Target of Evaluation
TRNG	True Random Number Generators
TSF	TOE Security Functionality
TSS	TOE Summary Specification
UI	User Interface
UMTS	Universal Mobile Telecommunications System
USSD	Unstructured Supplementary Service Data
UID	Unique ID
UUID	Universally Unique ID
VNG	Vector Next Generation
VPN	Virtual Private Network
VPP	Volume Purchase Program
WLAN	Wireless Local Area Network
WPA2	Wi-Fi Protected Access 2
XN	Execute Never
XEX	Xor-encrypt-xor
XTS	XEX-based tweaked-codebook mode with ciphertext stealing