





Abstract

Public Security Target of the Product SCR404U.

Revision:

Rev	When		
1.2	06/07/2023		
1.3	22/07/2024		
1.4	16/08/2024		
1.5	22/10/2024		

Disclaimer:

The material delivered hereunder is delivered as is and StarChip makes no warranty express or implied, with respect to its use, merchantability, or fitness for purpose. Further, StarChip disclaims any patent infringement liability arising out of or resulting from or in connection with the use of the IP Block in combination with any other component, products or process. In no event shall StarChip be liable for any incidental or consequential damages with regard to the material delivered hereunder.



Table of contents

Tak	ole of	contents	3
Lis	t of Fi	igures	5
Lis	t of Ta	ables	5
1	Intro	oduction	6
1	.1	ST Reference	6
1	.2	TOE Reference	
1	.3	TOE identification:	6
	1.3.1	Hardware component (IC)	6
	1.3.2		
	1.3.3		
1	.4	TOE Overview	
	1.4.1	TOE Type	6
	1.4.2	2 TOE Usage	6
	1.4.3	3 TOE Major Security Features	7
1	.5	Non-TOE hardware/software/firmware required by the TOE	
1	.6	TOE Description	7
	1.6.1	TOE Hardware description	7
7	1.6.2	2 TOE software bootloader description:	9
	1.6.3	B Development Life Cycle	9
2	Con	formance claims 1	1
2	.1	CC conformance	1
2	.2	Package conformance1	1
2	.3	PP conformance 1	1
3	Secu	urity Problem Definition1	3
2	.1	Assets 1	2
	.1	Threats1	
3		11160.5	J



	3.3	Organizational security policies	14
	3.4	Assumptions	14
4	Seci	urity Objectives	16
	4.1	Security Objectives for the TOE	16
	4.2	Security Objectives for the Operational Environment	
	4.3	Security Objectives rationale	
5		ended Component Definition	
6	IT S	ecurity requirements	21
	6.1	Security Functional Requirements	21
	6.1.1	Security Functional Requirements from BSI-PP-0084	21
	6.1.2	Security functional requirements from Packages "TDES" & "AES"	24
	6.1.3	Security functional requirements from "Area based Memory Access Control"	25
	6.1.4	Security Functional requirement for Authentication of the TOE	27
	6.1.5 (Pac	Security Functional requirement for the Loader dedicated for usage in secure environment secure 1)	
	6.1.6	S Security Functional Requirements summary	27
	6.2	Security Assurance Requirements	28
	6.3	Security Requirements Rationale	30
	6.3.1	Rationale for BSI-PP-0084 Security Functional Requirements	30
	6.3.2	2 Rationale for Packages for Cryptographic Services Security Functional Requirements	30
	6.3.3	Rationale for O.Mem-Access Security Functional Requirements	31
	6.3.4	Rationale for O.Authentication from Package "Authentication of security IC"	32
	6.3.5 envii	5 Rationale for O.Cap_Avail_Loader from "Package 1: Loader dedicated for usage in se ronment only "	
	6.3.6	Rationale for the Security Assurance Requirements	32
7	TOE	Summary Specification	34
	7.1	Resistance to Faults:	34
	7.2	Test mode & Personalization security:	34
	7.3	Resistance to physical attack:	



7.4 Information leakage:	35
7.5 Cryptographic features	35
7.6 Memory protection unit	35
7.7 Software bootloader security features	35
8 Referenced documents	37
9 Glossary & Abbreviations	38
10 Disclaimer	
List of Figures	
Figure 1: Block Diagram Figure 2: Development Life Cycle	8 9
List of Tables	
Table 1: Phase 2 & 3 implementation.	10
Table 2: Rationale from Packages for Cryptographic Services	
Table 3: Rationale for "Area based Memory Access Control"	18
Table 4: Rationale for "Package 1 : Loader dedicated for usage in security environment only"	
Table 5: Rationale for the package "Authentication of the Security IC"	19
Table 6: Security Functional Requirements	
Table 7: Security Assurance Requirements	
Table 8: Security Requirements Rationale for BSI-PP-0084	30
Table 9: Security Requirements Rationale for Packages for Cryptographic	
Table 10: Security Requirements Dependencies for Packages for Cryptographic Services	
Table 12: Security Requirements Dependencies for O.Mem-Access	
Table 13: Security Requirements Rationale for O.Authentication	
Table 14: Security Requirements Dependencies for O.Authentication	
Table 15: Security Requirements Rationale for O.Cap_Avail_Loader	
Table 16: Security Requirements Dependencies for O.Cap_Avail_Loader	32
Table 17: Referenced documents	
Table 18: Glossary & Abbreviations	38
▼ · · · · · · · · · · · · · · · · · · ·	



1 Introduction

1.1 ST Reference

This document is the SCR404U security target Lite (ST Lite) referenced SEC222 version 1.5.

1.2 TOE Reference

The Target Of Evaluation (TOE) is the secure IC, SCR404U version **B.** The TOE is identified by each component defined in next chapter.

1.3 TOE identification:

1.3.1 Hardware component (IC)

Chip name: SCR404U

• HW version: B

1.3.2 Software component

- Bootloader version: IDSLD SCR404U FLD 1.0.2.
- Secure BootROM version 6.

1.3.3 Guidance documentation:

Operational user guidance:

- [TEP113] "SCR404U Technical Datasheet"
- [TEP118] "SCR404U Erratasheet"
- [TEP117] "SCR404U Security Guidance"
- [TEP125] "IDSLD Secure Bootloader Guidance and functional specification"
- [Ref1] "Cortus APS3CD Programmers' Reference Manual"

Preparative procedure guidance:

[TEP123] "Preparative Procedure for SCR404U"

The guidance is delivered by IDEMIA StarChip according to IDEMIA StarChip Security policy. The documents are sent in PDF format, PGP encrypted using a secure channel (like a Secure FTP). Only authorized contacts under NDA are allowed to receive the guidance.

1.4 TOE Overview

1.4.1 **TOE** Type

Hardware secure Chip:

The SCR404U is a low-power, full Flash 32-bit microcontroller.

SCR404U embeds the state-of-the-art security peripherals and global architecture, StarChip® technology.

Dedicated software bootloader:

The TOE includes a software bootloader.

The IDEMIA Secure Bootloader is an embedded application designed to run on a secure smartcard. Its purpose is to program the non-volatile memory of the chip with a client application.

1.4.2 TOE Usage

SCR404U is designed to target Dual DDA Banking, ID and Passport market.



1.4.3 TOE Major Security Features

Hardware secure Chip:

The SCR404U embeds the state-of-the-art security peripherals:

- TDES
- AES
- PKI Accelerator
- Secured Memories
- True Random Number Generator
- Environmental Protection System
 - Frequency and Power Supply monitors
 - Active Shield
- Memory Protected Area
- Code Signature Mechanism
- Memory Protection Unit

Dedicated software bootloader:

The software bootloader uses a mutual authentication method.

The software bootloader offers cryptographic features.

The IDSLD is only meant to be used during the composite product integration phase. It is erased after software loading and before the composite product is issued to the end-user.

1.5 Non-TOE hardware/software/firmware required by the TOE.

None.

1.6 TOE Description

The TOE, is composed of the secure IC, SCR404U, with the dedicated software bootloader, IDSLD.

Guidance for the TOE is described in chapter 1.3.3.

<u>MB:</u> The TOE is intended to be used for a Security IC composite product. This Security IC composite product comprises:

- The TOE (IC)
- The Security IC Embedded (Soft-coded Security IC Embedded Software stored in Flash Memory) and
- User Data (especially personalization data and other data generated and used by the Security IC Embedded Software).

1.6.1 TOE Hardware description

Hardware secure Chip:

General

- CORTUS 32 bits core
- Advanced Low power modes
- Internal Clock oscillator (VFO)
- ESD Protection
- Class A and B supported with Class Indicator

<u>Interface</u>

- ISO 7816 interface
- ISO 14443 interface

Memory

- Flash Non Volatile Memory
- RAM Memory
- 10 years data retention
- Flash Size configurable by User Embedded Software

Public 22-10-2024 | SEC222



Security

- TDES 2K/3K
- AES 128/192/256
- GF(p) PKI Accelerator (with Montgomery support method)
 - Allows to calculate RSA up to 4096 bits
 - o Allows to calculate ECC over GF(p), up to 521 bits
 - DMA access to RAM for fast PKI operations
- Secured Memories
 - o Data Encryption
 - o Error Detection Code
- True Random Number Generator ([ANSSI-PG-83] compliant)
- Environmental Protection System
 - Frequency and Power Supply monitors
 - Active Shield
- Memory Protected Area defined by software ("Freeze" area)
- Unique Serial Number and Identifier per chip
- Code Signature Mechanism
- Memory Protection Unit

Peripherals

- Smart Card ISO7816 Controller
- Contactless RF ISO14443 Controller
- CRC-16/32 Engine
- 32 bits Counter

The following figure summarizes TOE logical scope for HW:

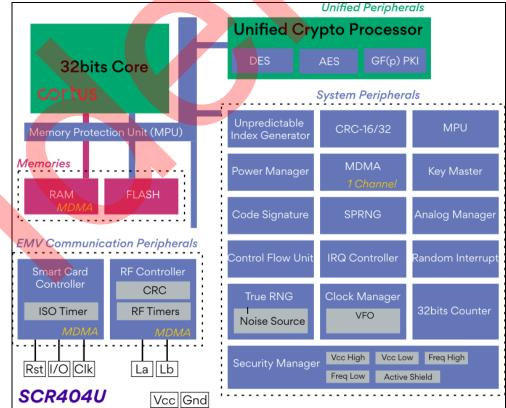


Figure 1: Block Diagram



1.6.2 TOE software bootloader description:

The software bootloaders (IDSLD) is an embedded application designed to upload a client application into the SCR404U NVM and execute it.

IDSLD uses typically three main scenarios:

- Programming a client application into the NVM via ISO7816 or ISO14443-A communication with a mutual authentication stage.
- Booting into a programmed client application.
- Giving back control to IDSLD for a client application upgrade/erase via a "restore" command.

1.6.3 Development Life Cycle

The following figure details development life cycle

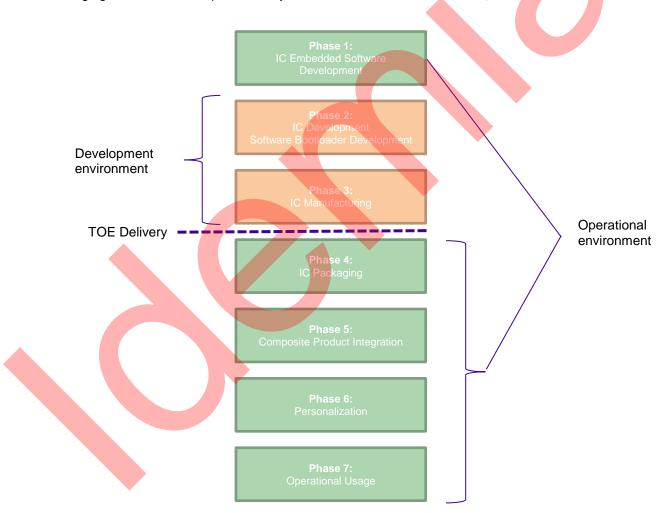


Figure 2: Development Life Cycle

The Embedded Software development (Phase 1) is done by another party, this represents an OS development. The TOE is developed in Phase 2 and manufactured in Phase 3.

The TOE is delivered after "Test & NVM Loading" at UTAC USG1 or UMC Fab 12I (Phase 3) in form of wafer. "Test & NVM Loading" is done by UTAC USG1 or UMC Fab 12I (Phase 3).

After this phase, the product is self-protected and thus the TOE can be delivered to IDEMIA sites or other entities with a standard delivery.

) 9/39)



The following table details how phase 2 & 3 are implemented for this Security Target:

Phase	Process	Company	Site
	RTL & SCH design	IDEMIA StarChip	Meyreuil (France)
	External IP integration	IDEMIA StarChip	Meyreuil (France)
Phase 2	Synthesis	IDEMIA StarChip	Meyreuil (France)
Fliase 2	Place & Route	IDEMIA StarChip	Meyreuil (France)
	Support	IDEMIA	Pessac/Courbevoie (France)
	Software Bootloader development	IDEMIA StarChip	Meyreuil (France)
	Mask Preparation	UMC	HsinChu city R.O.C (Taiwan)
	Generate Photo Mask	PDMC Photronics	HsinChu city R.O.C (Taiwan)
	Wafer Manufacturing	UMC	Singapore
Phase 3	Wafer Grinding and Sawing	UTAC	Singapore
	(Back-end)	Ardentec	HsinChu county R.O.C (Taiwan)
	Test & NVM Loading	UTAC	Singapore
		UMC	Singapore

Table 1: Phase 2 & 3 implementation

NB: External IPs (from third parties) are integrated in the TOE described in this security target. This is done through the acceptance plan evaluated in the frame of ALC_CMC activities.





2 Conformance claims

2.1 CC conformance

This Security Target claims to be compliant with Common Criteria version 3.1 revision 5.

Furthermore, it claims to be CC Part 2 extended with SFRs defined in chapter 5 and CC Part 3 compliant. The extended Security Functional Requirements are defined in chapter 5 of [BSI-PP-0084].

This Security Target has been built with the Common Criteria for Information Technology Security Evaluation; Version 3.1 which comprises:

- [CCpart1] Common Criteria for Information Technology Security Evaluation, Part 1: Introduction and General Model; Version 3.1, Revision 5, April 2017
- [CCpart2] Common Criteria for Information Technology Security Evaluation, Part 2: Security Functional Requirements; Version 3.1, Revision 5, April 2017
- [CCpart3] Common Criteria for Information Technology Security Evaluation, Part 3: Security Assurance Requirements; Version 3.1, Revision 5, April 2017
- The [CEM] Common Methodology for Information Technology Security Evaluation, Evaluation Methodology; Version 3.1, Revision 5, April 2017 has been taken into account.

2.2 Package conformance

The package conformance in this Security Target is an assurance level as defined in chapter 8 of [CCpart3]. The assurance level conformance claimed is EAL6 augmented by ALC_FLR.3.

2.3 PP conformance

This Security Target claims strict conformance to [BSI-PP-0084] protection profile with Packages, Package 1 for loader "Loader dedicated for usage in secure environment only" and Packages for Cryptographic Services (Package "TDES" & Package "AES").

The following section explains impacts of addition on assumptions ("A.Key-Function" is added):

This new assumption does not mitigate any threat meant to be addressed by security objectives for the TOE. Indeed, this assumption is related to routines which may compromise keys when being executed as part of the Smartcard Embedded Software. In contrast to this, the threats T.Leak-Inherent and T.Leak-Forced address (i) the cryptographic routines which are part of the TOE and (ii) the processing of User Data including cryptographic keys.

To cover this new assumption, the following clarifications are made on objective on the operational environment OE.Resp-Appl

Clarification of "Treatment of User Data (OE.Resp-Appl)"

By definition, cipher or plain text data and cryptographic keys are User Data. The Smartcard Embedded Software shall treat these data appropriately, use only proper secret keys (chosen from a large key space) as input for the cryptographic function of the TOE and use keys and functions appropriately in order to ensure the strength of cryptographic operation. This means that keys are treated as confidential as soon as they are generated. The keys must be unique with a very high probability, as well as cryptographically strong.

For example, it must be ensured that it is beyond practicality to derive the private key from a public key if asymmetric algorithms are used. If keys are imported into the TOE and/or derived from other keys, quality and confidentiality must be maintained. This implies that appropriate key management has to be realized in the environment.

) 11/39)



The TOE also integrates a Memory protection unit (MPU) and the dedicated memory access control leads to the additional threat for access violation: T.Mem-Access. This threat does not mitigate any threat meant to be addressed by security objectives for the TOE.

All the additions are represented in corresponding chapter: chapter 3 for Security Problem definition, chapter 4 for security Objectives and chapter 6 for security requirements.

The TOE embeds the package "Authentication of the security IC" extract from [BSI-PP-0084] protection profile but claims the use only until Phase 6 for Personalization. In Phase 7 the embedded OS may ensure the unique identification of the TOE, with respect to authentication by external entities if needed. This package is considered as an additional package.





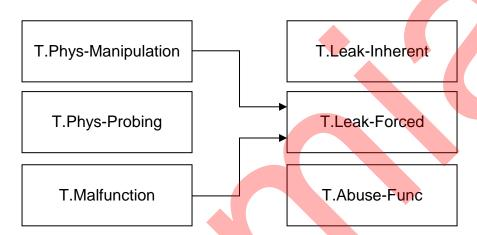
3 Security Problem Definition

3.1 Assets

Assets are defined in chapter 3.1 of [BSI-PP-0084]

3.2 Threats

Standard threats are defined in section 3.2 of [BSI-PP-0084]:



The high-level security concern related to security service is refined below by defining threats as required by the Common Criteria:



In addition to threats defined above the following additional threats are identified:

T.Mem_Access T.Masquerade_TOE

Additional Package « Authentication of the Security IC » until Phase 6 included

T.Masquerade_TOE Masquerade the TOE

An attacker may threaten the property being a genuine TOE by producing a chip which is not a genuine TOE but wrongly identifying itself as genuine TOE sample, until personalization phase.

Additional threat

T.Mem-Access Memory Access Violation

Parts of the Smartcard Embedded Software may cause security violations by accidentally. Any restrictions are defined by the security policy of the specific application context and must be implemented by the Smartcard Embedded Software.

) 13/39



Clarification: This threat addresses the reliability of the abstract machine targeted by the software implementation. To avert the threat, the set of access rules provided by this TOE should be undefeated if operated according to the provided guidance. The threat is not realized if the Security IC Embedded Software is designed or implemented to grant access to restricted information. It is realized if an implemented access denial is granted under unexpected conditions or if the execution machinery does not effectively control a controlled access.

Here the attacker is expected to (i) take advantage of flaws in the design and/or the implementation of the TOE memory access rules (refer to T.Abuse-Func but for functions available after TOE delivery), (ii) introduce flaws by forcing operational conditions (refer to T.Malfunction) and/or by physical manipulation (refer to T.Phys-Manipulation). This attacker is expected to have a high attack potential.

3.3 Organizational security policies

Organizational security policies (OSPs) are defined in section 3.3 of [BSI-PP-0084].

P.Process-TOE

In addition to OSPs defined above the following additional OSPs are identified:

Addition from Packages for Cryptographic Services

P.Crypto-Service

P.Crypto-Service

Cryptographic services of the TOE

The TOE shall provide secure hardware based cryptographic services for the IC Embedded Software

Package 1: Loader dedicated for usage in secured environment only

P.Lim_Block_Loader

P.Lim_Block_Loader

Limiting and Blocking the Loader Functionality

The composite manufacturer uses the Loader for loading of Security IC Embedded Software, user data of the Composite Product or IC Dedicated Support Software in charge of the IC Manufacturer. He limits the capability and blocks the availability of the Loader in order to protect stored data from disclosure and manipulation.

3.4 Assumptions

Assumptions are defined in section 3.4 of [BSI-PP-0084]:

A.Process-Sec-IC

A.Resp-Appl

In addition to assumptions defined above the following additional assumption are identified:

A.Key-Function



A.Key-Function

Usage of Key-dependent Functions

Key-dependent functions (if any) shall be implemented in the Smartcard Embedded Software in a way that they are not susceptible to leakage attacks (as described under T.Leak-Inherent and T.Leak-Forced). Note that here the routines which may compromise keys when being executed are part of the Smartcard Embedded Software.

In contrast to this, the threats T.Leak-Inherent and T.Leak-Forced address (i) the cryptographic routines which are part of the TOE and (ii) the processing of User Data including cryptographic keys.

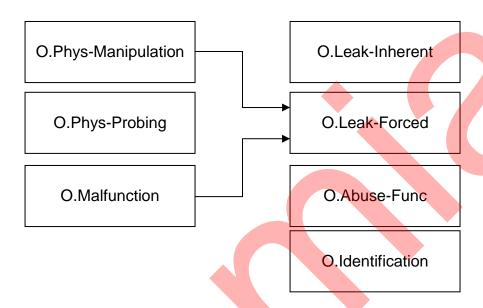




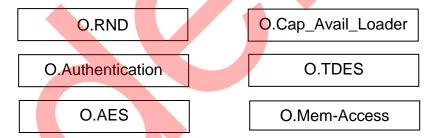
4 Security Objectives

4.1 Security Objectives for the TOE

Standard security objectives for the TOE are defined in section 4.1 of [BSI-PP-0084]:



In addition to security objective for the TOE defined above, the following additional security objective for the TOE are identified:



Addition from Package "TDES"

The TOE shall provide "Cryptographic service Triple-DES (O.TDES)" as specified below:

O.TDES Cryptographic service Triple-DES

The TOE provides secure hardware based cryptographic services implementing the triple-DES for encryption and decryption.

Addition from Package "AES"

The TOE shall provide "Cryptographic service AES (O.AES)" as specified below:

O.AES Cryptographic service AES

The TOE provides secure hardware based cryptographic services implementing the AES for encryption and decryption.





Addition from Package 1: Loader dedicated for usage in secured environment only

The TOE shall provide "Capability and availability of the Loader (O.Cap_Avail_Loader)" as specified below:

O.Cap_Avail_Loader The TSF provides limited capability of the Loader functionality and irreversible

termination of the Loader in order to protect stored user data from disclosure and

manipulation

Additional Package « Authentication of the Security IC » until Phase 6 included

O.Authentication Authentication to external entities

The TOE shall be able to authenticate itself to external entities. The initialization Data (or part of them) are used for TOE authentication verification data, until personalization

phase.

Addition:

The TOE shall provide "Area based Memory Access Control (O.Mem-Access)" as specified below.

O.Mem-Access Area based Memory Access Control

The TOE must provide the Smartcard Embedded Software with the capability to define restricted access memory areas. The TOE must then enforce the partitioning of such memory areas so that access of software to memory areas is controlled as required,

for example, in a multi-application environment.

4.2 Security Objectives for the Operational Environment

Security objectives for the Operational Environment are defined in section 4.2 & 4.3 of [BSI-PP-0084].

OE.Process-Sec-IC

OE.Resp-Appl

In addition to security objective for the Operational Environment defined above, the following additional security objective for the Operational Environment are identified

OE.TOE_Auth

OE.Lim_Block_Loader

Additional Package "Authentication of the Security IC" until Phase 6 included

The operational environment of the TOE shall provide "External entities authenticating of the TOE (OE.TOE_Auth" as specified below.

OE.TOE_Auth External entities authenticating of the TOE

The operational environment shall support the authentication verification mechanism and know authentication reference data of the TOE, until personalization phase.

Package 1: Loader dedicated for usage in secured environment only

The operational environment of the TOE shall provide "limitation of capability and blocking the Loader (OE.Lim Block Loader)" as specified below.



OE.Lim Block Loader

Limitation of capability and Blocking the Loader

The composite Product Manufacturer will protect the Loader functionality against misuse, limit the capability of the Loader and terminate irreversible the Loader after intended usage of the Loader

4.3 Security Objectives rationale

Security objective rationale is given in chapter 4.4 of [BSI-PP-0084].

Rationale from Packages for Cryptographic Services is given in the following table and detailed justifications in following subsection:

Assumption, Threat or Organizational Security Policy Security Objective Note	Security Objective	Note
P.Crypto-Service	O.TDES O.AES	
A.Kev-Function	OE.Resp-Appl	Related to Phase 1

Table 2: Rationale from Packages for Cryptographic Services

The justification related to the security objective O.TDES and O.AES is as follows: Since O.TDES and O.AES requires the TOE to implement exactly the same specific security functionality as required by P.Crypto-Service, the organizational security policy is covered by the objective. Nevertheless, the security objectives O.Leak-Inherent, O.Phys-Probing, O.Malfunction, O.Phys-Manipulation and O.Leak-Forced define how to implement the specific security functionality required by P.Crypto-Service. (Note that these objectives support that the specific security functionality is provided in a secure way as expected from P.Crypto-Service.) Especially O.Leak-Inherent and O.Leak-Forced refer to the protection of confidential data (User Data or TSF data) in general. User Data are also processed by the specific security functionality required by P.Crypto-Service.

OE.Resp-Appl actually upholds A.Key-Function. The Smartcard Embedded Software must implement functions which perform operations on keys (if any) in such a manner that they do not disclose information about confidential data.

Moreover, the Smartcard Embedded Software will protect such data if required and use keys and functions appropriately in order to ensure the strength of cryptographic operation. Quality and confidentiality must be maintained for keys that are imported and/or derived from other keys. This implies that appropriate key management has to be realized in the environment. These measures make sure that the assumption A.Resp-Appl is still covered by the security objective OE.Resp-Appl although additional functions are being supported according to P.Crypto-Service. The justification of the additional policy and the additional assumption show that they do not contradict to the rationale already given in the Protection Profile for the assumptions, policy and threats defined there.

Rationale for "Area based Memory Access Control" is given in the following table and detailed justifications in following subsection:

Assumption, Threat or Organisational Security Policy Security Objective Note	Security Objective	Note
T.Mem-Access	O.Mem-Access	

Table 3: Rationale for "Area based Memory Access Control"

According to O.Mem-Access the TOE must enforce the partitioning of memory areas so that access of software to memory areas is controlled. Any restrictions are to be defined by the Smartcard Embedded Software. Thereby security violations caused by accidental or deliberate access to restricted data can be prevented (refer to T.Mem-Access). The threat T.Mem-Access is therefore removed if the objective is met.

It is up to the Smartcard Embedded Software to implement the memory management scheme by appropriately administrating the TSF. This is also expressed both in T.Mem-Access and O.Mem-Access. The TOE shall provide access control functions as a means to be used by the Smartcard Embedded Software. This is further emphasised by the clarification of "Treatment of User Data (OE.Resp-Appl)" which reminds that the Smartcard



Embedded Software must not undermine the restrictions it defines. Therefore, the clarifications contribute to the coverage of the threat T.Mem-Access.

Rationale for "Package 1 : Loader dedicated for usage in security environment only" is given in the following table and detailed justifications in following subsection:

Assumption, Threat or Organizational Security Policy Security Objective Note	Security Objective	Note
P.Lim_Block_Loader	O.Cap_Avail_Loader OE.Lim_Block_Loader	

Table 4: Rationale for "Package 1: Loader dedicated for usage in security environment only"

According to O.Cap_Avail_Loader, the TSF must provide limited capability of the Loader functionality and irreversible termination of the Loader to protect stored user data from disclosure and manipulation. In addition, the OE.Lim_Block_Loader request that the Composite Product Manufacturer protect the Loader functionality again misuse, limit the capability of the Loader and terminate irreversibly the Loader after intended usage of the Loader.

Therefore, these 2 objectives allows the implementation of the organizational security policy Limitation of capability and blocking the Loader (P.Lim_Block_Loader)

The TOE security objective O.Cap_Avail_Loader mitigate also the threat "Abuse of Functionality" (T.Abuse-Func) if attacker tries to misuse the Loader functionality in order to manipulate security services of the TOE provided or depending on IC Dedicated Support Software or user data of the TOE as IC Embedded Software, TSF data or user data of the smartcard product.

Rationale for the additional package "Authentication of the Security IC" is given in the following table and detailed justifications in following subsection:

Assumption, Threat or Organizational Security Policy Security Objective Note	Security Objective	Note
T.Masquerade_TOE	O.Authentication OE.TOE_Auth	

Table 5: Rationale for the package "Authentication of the Security IC"

The treat T.Masquerade_TOE is directly covered by the TOE security objective O.Authentication describing the proving part of the authentication and the security objective for the operational environment of the TOE OE.TOE_Auth the verifying part of the authentication.



5 Extended Component Definition

Extended components are defined in [BSI-PP-0084]:

Definition of the Family FCS_RNG is made in chapter 5.1 of [BSI-PP-0084]

Definition of the Family FMT_LIM is made in chapter 5.2 of [BSI-PP-0084]

Definition of the Family FAU_SAS is made in chapter 5.3 of [BSI-PP-0084]

Definition of the Family FDP_SDC is made in chapter 5.4 of [BSI-PP-0084]

Definition of the Family FIA_API is made in chapter 7.2.2 of [BSI-PP-0084] but excluding Phase 7.





6 IT Security requirements

6.1 Security Functional Requirements

Note: The selection operation is used to select one or more options provided by the CC in stating a requirement. Selections made by the [BSI-PP-0084] author are denoted as underlined text. Selections filled by the ST author appear in bold and are italicized text.

6.1.1 Security Functional Requirements from BSI-PP-0084

The following chapters details Security functional requirements taken from [BSI-PP-0084]. Application notes are not copied in this document, please refer to [BSI-PP-0084] for details.

FRU FLT.2 Limited fault tolerance

Hierarchical to: FRU_FLT.1

FRU_FLT.2.1 The TSF shall ensure the operation of all the TOE's capabilities when the following failures

occur: exposure to operating conditions which are not detected according to the requirement

Failure with preservation of secure state (FPT_FLS.1).

Dependencies: FPT_FLS.1

Refinement: The term "failure" above means "circumstances". The TOE prevents failures for the

"circumstances" defined above.

FPT_FLS.1 Failure with preservation of secure state

Hierarchical to: No other components.

FPT_FLS.1.1 The TSF shall preserve a secure state when the following types of failures occur: exposure to

operating conditions which may not be tolerated according to the requirement Limited fault

tolerance (FRU_FLT.2) and where therefore a malfunction could occur.

Dependencies: No dependencies.

Refinement: The term "failure" above means "circumstances". The TOE prevents failures for the

"circumstances" defined above.

Application note: The term "secure state" means the functional mode of the TOE. That is to say, the

Embbeded software is running and all TSF are activated.

TOE detectors described in ASE_TSS chapter 7 allow the TSF to manage failure events with

an interruption and thus preserve a secure state.

FMT LIM.1 Limited capabilities

Hierarchical to: No other components.

FMT_LIM.1.1 The TSF shall be designed and implemented in a manner that limits its capabilities so that in

conjunction with 'Limited availability (FMT_LIM.2)' the following policy is enforced: <u>Deploying Test Features after TOE Delivery does not allow user data of the Composite TOE to be disclosed or manipulated, TSF data to be disclosed or manipulated, software to be reconstructed and no substantial information about construction of TSF to be gathered which</u>

may enable other attacks.

Dependencies: FMT_LIM.2

21/39



FMT_LIM.2 Limited availability

Hierarchical to: No other components.

FMT_LIM.2.1 The TSF shall be designed and implemented in a manner that limits its availability so that in

conjunction with 'Limited capabilities (FMT_LIM.1)' the following policy is enforced: <u>Deploying Test Features after TOE Delivery does not allow user data of the Composite TOE to be disclosed or manipulated, TSF data to be disclosed or manipulated, software to be reconstructed and no substantial information about construction of TSF to be gathered which</u>

may enable other attacks.

Dependencies: FMT_LIM.1

FAU_SAS.1 Audit storage

Hierarchical to: No other components.

FAU_SAS.1.1 The TSF shall provide the test process before TOE Delivery with the capability to store

Initialization Data and/or Pre-personalization Data and/or supplements of the Security

IC Embedded Software in the NVM (non-volatile Flash memory).

Dependencies: No dependencies.

FDP_SDC.1 Stored data confidentiality

Hierarchical to: No other components.

FDP_SDC.1.1 The TSF shall ensure the confidentiality of the information of the user data while it is stored in

the Non Volatile Memory (Flash memory) and in the Random Access Memory (RAM)

Dependencies: No dependencies.

FDP_SDI.2 Stored data integrity monitoring and action

Hierarchical to: FDP_SDI.1

FDP_SDI.2.1 The TSF shall monitor user data stored in containers controlled by the TSF for integrity errors

detectable by EDC on all objects, based on the following attributes: EDC value

corresponding to the protected user data.

FDP_SDI.2.2 Upon detection of a data integrity error, the TSF shall *raise a flag. The Smartcard Embedded*

Software shall configure the TOE in order to take the appropriate action once this flag

is raised (Example: Reset, Dead Lock or NMI)

Dependencies: No dependencies.

FPT_PHP.3 Resistance to physical attack

Hierarchical to: No other components.

FPT_PHP.3.1 The TSF shall resist <u>physical manipulation and physical probing</u> to the <u>TSF</u> by responding

automatically such that the SFRs are always enforced.

Refinement: The TSF will implement appropriate mechanisms to continuously counter physical

manipulation and physical probing. Due to the nature of these attacks (especially manipulation) the TSF can by no means detect attacks on all of its elements. Therefore, permanent protection against these attacks is required ensuring that security



functional requirements are enforced. Hence, "automatic response" means here (i) assuming that there might be an attack at any time and (ii) countermeasures are provided at any time.

Dependencies: No dependencies.

Application note: The countermeasures are provided in chapter 7.3 and the violation detected at any time, answered automatically by Secure Manager whose role is indicated in chapter 7.1.

FDP_ITT.1 Basic internal transfer protection

Hierarchical to: No other components.

The TSF shall enforce the <u>Data Processing Policy</u> to prevent the <u>disclosure</u> of user <u>data when</u> FDP_ITT.1.1 it is transmitted between physically-separated parts of the TOE.

Dependencies: FDP_ACC.1/MPU OR FDP_IFC.1

Refinement: The different memories, the CPU and other functional units of the TOE (e.g. a cryptographic co-processor) are seen as physically-separated parts of the TOE.

FPT_ITT.1 Basic internal TSF data transfer protection

Hierarchical to: No other components.

The TSF shall protect TSF data from disclosure when it is transmitted between separate parts FPT_ITT.1.1 of the TOE.

Dependencies: No dependencies.

Refinement: The different memories, the CPU and other functional units of the TOE (e.g. a cryptographic co-processor) are seen as physically-separated parts of the TOE.

FDP IFC.1 Subset information flow control

Hierarchical to: No other components.

FDP IFC.1.1 The TSF shall enforce the Data Processing Policy on all confidential data when they are processed or transferred by the TOE or by the Security IC Embedded Software.

Dependencies: FDP_IFF.1

Data processing policy is defined in §176 of [BSI-PP-0084].

FCS_RNG.1 Cryptographic operation

Hierarchical to: No other components.

FCS_RNG.1.1 The TSF shall provide a *physical* random number generator that implements *the rule* RègleArchiGVA of [ANSSI-PG-083], the recommendation RecomArchiGVA of [ANSSI-PG-083], total failure tests and online tests.

FCS_RNG.1.2 The TSF shall provide numbers in 16-bit words that meet: the rule RègleArchiGVA of [ANSSI-PG-083].

Dependencies: No dependencies.



Application Note: To comply with [ANSSI-PG-083], a cryptographic post-processing must be implemented by the composite developer. This is described in the SCR404U Security Guidance [TEP117].

6.1.2 Security functional requirements from Packages "TDES" & "AES"

The following chapters details Security functional requirements taken from Packages "TDES" & "AES". These SFRs are related to TDES and AES crypto services. Operations are performed by the TSF, keys are imported from the ES and managed by the ES using TSF interfaces.

NB: PKI accelerator is present in the TOE but not formalized trough SFRs. Security, related to services provided by the TOE for PKI acceleration are described in ADV ARC documentation.

FCS_COP.1/TDES Cryptographic operation

Hierarchical to: No other components.

FCS COP.1.1/TDES The TSF shall perform encryption & decryption in accordance with a specified

> cryptographic algorithm TDES in ECB or CBC mode and cryptographic key sizes 112 bits and 168 bits that meet the following [NIST_SP800-67], [NIST SP800-38A].

Dependencies: [FDP_ITC.1 OR FDP_ITC.2 OR FCS_CKM.1], FCS_CKM.4/TDES

Note: The hardware provides TDES in mode "2 keys" (112 bits) or "3 keys" (168 bits). The size of key is also determined by the ES.

FCS CKM.4/TDES Cryptographic key destruction - TDES

Hierarchical to: No other components.

FCS_CKM.4.1/TDES

The TSF shall destroy cryptographic keys in accordance with a specified cryptographic key destruction method: The cryptographic key destruction is provided by overwriting the internal stored key when a new key value is provided through the key interface or a key zeroize initiated by a special signal that meets the following: NONE.

Note: The Secure ES is in charge of trigging the key destroying

Dependencies: [FDP_ITC.1 OR FDP_ITC.2 OR FCS_CKM.1]

FCS_COP.1/AES Cryptographic operation - AES

Hierarchical to: No other components.

FCS COP.1.1/AES The TSF shall perform encryption & decryption in accordance with a specified

cryptographic algorithm AES in ECB mode and cryptographic key sizes of 128, 192,

and 256 bits that meet the following: [FIPS197], [NIST SP800-38A].

Dependencies: [FDP_ITC.1 OR FDP_ITC.2 OR FCS_CKM.1] FCS_CKM.4/AES

Note: The size of key is determined by the ES.

FCS_CKM.4/AES Cryptographic key destruction

Hierarchical to: No other components.

FCS CKM.4.1/AES The TSF shall destroy cryptographic keys in accordance with a specified cryptographic

key destruction method: The cryptographic key destruction is provided by



overwriting the internal stored key when a new key value is provided through the key interface or a key zeroize initiated by a special signal. that meets the following: **NONE**

Note: The Secure ES is in charge of trigging the key destroying.

Dependencies: [FDP_ITC.1 OR FDP_ITC.2 OR FCS_CKM.1]

6.1.3 Security functional requirements from "Area based Memory Access Control"

The following chapters details Security functional requirements taken from "Area based Memory Access Control". These SFRs are related to TOE MPU features and configuration.

FDP ACC.1/MPU

Subset access control

Hierarchical to: No other components.

FDP_ACC.1.1/MPU The TSF shall enforce the *Memory access control policy* on

Subjects:

- (CPU)
- (MDMA)
- (UCP)-PKI
- (STI)

Objects:

- (NVM) regions
- (RAM) regions
- Other memory regions

Operations:

- Read operation.
- Write operation.
- Execution operation.

Dependencies: FDP_ACF.1/MPU

FDP ACF.1/MPU

Security attribute based access control

Hierarchical to: No other components.

FDP_ACF.1.1/MPU

The TSF shall enforce the *Memory access control policy* to objects based on the following:

Subjects security attributes (Permission control information)

- (CPU) "run" mode
- (CPU) "runperso" mode
- (CPU) "bootrun" mode
- (STI) "testmode" mode
- (STI) "testmode secure" mode

Object security attributes (Permission control information)

- (NVM)/(RAM)/Peripherals region selection (MPUREGID)
- (NVM)/(RAM)/Peripherals region base (MPUREGBASE)
- (NVM)/(RAM)/Peripherals region limit (MPUREGLMT)
- (NVM) limit address (MPUNVMLMT)
- Access memory regions:

25/39



- (NVM)/(RAM)/Peripherals Read access to regions (MPUREGRUL.READ) identified by (MPUREGID)
- (NVM)/(RAM)/Peripherals Write access to regions (MPUREGRUL.WRITE) identified by (MPUREGID)
- (NVM) Code execution regions (MPUREGRUL.EXEC) identified by (MPUREGID)
- (NVM) Freeze area limit address (MPUFREEZELMT)

FDP_ACF.1.2/MPU

The TSF shall enforce the following rules to determine if an operation among controlled subjects and controlled objects is allowed:

- The TSF shall allow (NVM)/ (RAM)/ Peripherals memory read on regions if MPUREGRUL.READ is cleared to 0.
- The TSF shall allow (NVM)/ (RAM)/ Peripherals memory write on regions if MPUREGRUL.WRITE is cleared to 0.
- The TSF shall allow (NVM) execution on regions if MPUREGRUL.EXEC is cleared

Permission control information checks are achieved before the operation

FDP ACF.1.3/MPU

The TSF shall explicitly authorize access of subjects to objects based on the following additional rules:

- The TSF shall allow memory write of (NVM) Freeze area in (CPU) "runperso" mode, "test mode" mode and "test mode secure" mode.
- The TSF shall allow (RAM) memory read and write to the (MDMA) and (UCP)-PKI.

FDP_ACF.1.4/MPU

The TSF shall explicitly deny access of subjects to objects based on the following additional rules:

- Execution is forbidden for all Peripherals windows, (RAM) area.
- Once (NVM) Freeze area limit address is set (MPUFREEZELMT), the Freeze area cannot be modified anymore in "runmode" mode and "bootrun" mode, even after reset.
- Once (NVM) Freeze area limit address is set (MPUFREEZELMT), this limit cannot be modified anymore in "runmode" mode and "runpersomode" mode, even after reset.
- Once (NVM) limit address is set (MPUNVMLMT), this limit cannot be modified anymore in "runmode" mode and "runpersomode" mode, even after reset.

Dependencies: FDP_ACC.1/MPU, FMT_MSA.3

FMT MSA.3/MPU Static attribute initialization

Hierarchical to: No other components.

FMT_MSA.3.1/MPU The TSF shall enforce the Memory access control policy to provide permissive

default values for security attributes that are used to enforce the SFP.

The TSF shall allow any subject (provided that the Memory Access Control Policy FMT_MSA.3.2/MPU is enforced and the necessary access is therefore allowed) to specify alternative initial values to override the default values when an object or information is created.

Dependencies: FMT_MSA.1/MPU, FMT_SMR.1

FMT MSA.1/MPU Management of security attributes

Hierarchical to: No other components.



FMT_MSA.1.1/MPU The TSF shall enforce the *Memory access control policy* to restrict the ability to modify the security attributes *permission control information* to *CPU*.

Dependencies: [FDP_ACC.1/MPU OR FDP_IFC.1], FMT_SMR.1, FMT_SMF.1

6.1.4 Security Functional requirement for Authentication of the TOE

The following chapters details Security functional requirements taken from the additional Package «Authentication of the Security IC». These SFRs are related to TOE bootloader features and authentication.

FIA_API.1 Authentication Proof of Identity

Hierarchical to: No other components.

FIA_API.1.1 The TSF shall provide a *mutual authentication* mechanism based on [GPC_SPE_014] and [GPC_SPE_034] to prove the identity of the *TOE* to an external entity.

Dependencies: No dependencies.

Refinement: The identification is provided until personalization Phase included.

Application Note: In Phase 7, the mutual authentication is no more available as bootloader has been deleted.

6.1.5 Security Functional requirement for the Loader dedicated for usage in secure environment only (Package 1)

The following chapters details Security functional requirements taken from "Package 1: Loader dedicated for usage in secured environment only". These SFRs are related to TOE bootloader features and authentication.

FMT LIM.1/Loader Limited capabilities

Hierarchical to: No other components.

rileraromoarto. 140 other components

The TSF shall be designed and implemented in a manner that limits its capabilities so that in conjunction with "Limited availability (FMT_LIM.2)" the following policy is enforced: Deploying Loader functionality after TOE delivery does not allow stored user data to be disclosed or manipulated by unauthorized user.

Dependencies: FMT_LIM.2

FMT_LIM.1.1/Loader

FMT_LIM.2/Loader Limited availability - Loader

Hierarchical to: No other components.

FMT_LIM.2.1/Loader

The TSF shall be designed in a manner that limits its availability so that in conjunction with "Limited capability (FMT_LIM.1)" the following policy is enforced: The TSF prevents deploying the Loader functionality after *full loading of Embedded Software.*

Dependencies: FMT LIM.1

Application Note: Regarding FMT_LIM.1/Loader and FMT_LIM.2/Loader, the Security Guidance requires erasing the bootloader after Embedded Software loading.

6.1.6 Security Functional Requirements summary

The following table summarize the Security Functional Requirements selected for this security target

27/39



SFR	Origin	
FRU_FLT.2		
FPT_FLS.1		
FMT_LIM.1		
FMT_LIM.2		
FAU_SAS.1		
FDP_SDC.1	BSI-PP-0084	
FDP_SDI.2	B3I-FF-0004	
FPT_PHP.3		
FDP_ITT.1		
FPT_ITT.1		
FDP_IFC.1		
FCS_RNG.1		
FCS_COP.1/TDES		
FCS_CKM.4/TDES	PP Packages "TDES" & "AE <mark>S"</mark>	
FCS_COP.1/AES	TT Tackages TDEO & ALO	
FCS_CKM.4/AES		
FDP_ACC.1/MPU		
FDP_ACF.1/MPU	ST: "Area based Memory Access Control"	
FMT_MSA.3 /MPU	OT. Filed based Wellioty Access Control	
FMT_MSA.1 /MPU		
FIA_API.1	PP Package « Authentication of the Security IC »	
FMT_LIM.1/Loader	PP Package 1: "Loader dedicated for usage in secured environment only"	
FMT_LIM.2/Loader	The datage is bedded dedicated for dsage in secured environment only	

Table 6: Security Functional Requirements

6.2 Security Assurance Requirements

The following table details assurance requirements for this security target regarding those defined in the protection profile [BSI-PP-0084].

Assurance components in [BSI-PP-0084]: EAL 4 augmented with: ALC_DVS.2 & AVA_VAN.5	Assurance components in this ST EAL 6 augmented with: ALC_FLR.3	Refined in [BSI-PP- 0084]	Impact of ST level on PP refinement
ADV_ARC.1 Security architecture description	ADV_ARC.1 Security architecture description	Yes	None
ADV_FSP.4 Complete functional specification	ADV_FSP.5 Complete semi- formal functional	Yes	None. Refinement is still valid
ADV_IMP.1 Implementation representation of the TSF	ADV_IMP.2 Complete mapping of the implementation representation of the TSG	Yes	None. Refinement is still valid
	ADV_INT.3 Minimally complex internals	No	
	ADV_SPM.1 Formal TOE security policy model	No	
ADV_TDS.3 Basic modular design	ADV_TDS.5 Complete semiformal modular design	No	
AGD_OPE.1 Operational user guidance	AGD_OPE.1 Operational user guidance	Yes	None

28/39



Assurance components in [BSI-PP-		Refined in	I
0084]: EAL 4 augmented with:	Assurance components in this ST	[BSI-PP-	Impact of ST level on
ALC_DVS.2 & AVA_VAN.5	EAL 6 augmented with: ALC_FLR.3	0084]	PP refinement
AGD_PRE.1 Preparative	AGD_PRE.1 Preparative	Yes	None
procedures	procedures	res	None
ALC_CMC.4 Production support,			None. Refinement is
acceptance procedures and	ALC_CMC.5 Advanced support	Yes	still valid
automation			
ALC_CMS.4 Problem tracking CM	ALC_CMS.5 Development tools	Yes	None. Refinement is
coverage	CM coverage		still valid
ALC_DEL.1 Delivery procedures	ALC_DEL.1 Delivery procedures	Yes	None.
ALC_DVS.2 Sufficiency of security	ALC_DVS.2 Sufficiency of security	Yes	None.
measures	measures		
ALC_LCD.1 Developer defined life-	ALC_LCD.1 Developer defined life-		
cycle	cycle	No	
model	model		
ALC_TAT.1 Well-defined	ALC_TAT.3 Compliance with		
development tools	implementation standards – all	No	
·	parts ALC_FLR.3 Flaw remediation	No	
ASE_CCL.1 Conformance claims	ASE_CCL.1 Conformance claims	No No	
ASE_ECD.1 Extended components	ASE_ECD.1 Extended components		
definition	definition	No	
ASE INT.1 ST introduction	ASE_INT.1 ST introduction	No	
ASE_INT:131 introduction ASE_OBJ.2 Security objectives	ASE_OBJ.2 Security objectives	No	
ASE_REQ.2 Derived security	ASE_REQ.2 Derived security		
requirements	requirements	No	
ASE_SPD.1 Security problem	ASE_SPD.1 Security problem		
definition	definition	No	
ASE_TSS.1 TOE summary	ASE_TSS.1 TOE summary		
specification	specification	No	
	ATE_COV.3 Rigorous analysis of	V	None. Refinement is
ATE_COV.2 Analysis of coverage	coverage	Yes	still valid
ATE DDT 1 Teetings beein design	ATE_DPT.3 Testing: modular	No	
ATE_DPT.1 Testing: basic design	design	No	
ATE_FUN.1 Functional testing	ATE_FUN.2 Ordered Functional	No	
,	testing	INU	
ATE_IND.2 Independent testing -	ATE_IND.2 Independent testing -	No	
sample	sample	140	
AVA_VAN.5 Advanced methodical	AVA_VAN.5 Advanced methodical	Yes	None
vulnerability analysis	vulnerability analysis	103	140110

Table 7: Security Assurance Requirements

<u>NB:</u> Refinements on Assurance Requirements are detailed in chapter 6.2.1 of [BSI-PP-0084]. They are also applicable to all augmented components in this ST



6.3 Security Requirements Rationale

6.3.1 Rationale for BSI-PP-0084 Security Functional Requirements

Rationale for security functional requirements is given in chapter 6.3.1 of [BSI-PP-0084]. Dependencies analysis is given in chapter 6.3.2 of [BSI-PP-0084] with the followings choices:

Security Functional Requirement	Dependencies	Fulfilled by security requirements or justification
FDP_ITT.1	[FDP_ACC.1 or [FDP_IFC.1]	Yes, by FDP_IFC.1

Table 8: Security Requirements Rationale for BSI-PP-0084

6.3.2 Rationale for Packages for Cryptographic Services Security Functional Requirements

Security Objective	Security Functional Requirement	
O.TDES	- FCS_COP.1/TDES Cryptographic	
U.IDES	Operation – TDES	
	FCS_CKM.4/TDES Cryptographic key destruction - TDES	
	- FCS_COP.1/AES Cryptographic	
O.AES	Operation – AES	
	FCS_CKM.4/AES Cryptographic key destruction - AES	

Table 9: Security Requirements Rationale for Packages for Cryptographic

The justification related to the security objective O.TDES and O.AES is as follows:

The security functional requirement(s) "Cryptographic operation (FCS_COP.1)" exactly requires those functions to be implemented, which are demanded by O.TDES and O.AES. Therefore, FCS_COP.1 is suitable to meet the security objective. Nevertheless, the developer of the Smartcard Embedded Software must ensure that the additional functions are used as specified and that the User Data processed by these functions are protected as defined for the application context.

Dependencies:

Security Functional Requirement	Dependencies	Fulfilled by security requirements or justification
FCS_COP.1/TDES	[FDP_ITC.1 or FDP_ITC.2 or FCS_CKM.1] FCS_CKM.4/TDES	No: fulfilled by the ES and evaluated during composite TOE evaluation. These requirements are also considered as being related to OE.Resp-Appl. They are covered by guidance documentation evaluation.
FCS_COP.1/AES	[FDP_ITC.1 or FDP_ITC.2 or FCS_CKM.1] FCS_CKM.4/AES	No: fulfilled by the ES and evaluated during composite TOE evaluation. These requirements are also considered as being related to OE.Resp-Appl. They are covered by guidance documentation evaluation.
FCS_CKM.4/TDES	[FDP_ITC.1 or FDP_ITC.2 or FCS_CKM.1]	No: fulfilled by the ES. These requirements are also considered as being related to OE.Resp- Appl. They are covered by guidance documentation evaluation.
FCS_CKM.4/AES [FDP_ITC.1 or FDP_ITC.2 or FCS_CKM.1]		No: fulfilled by the ES. These requirements are also considered as being related to OE.Resp- Appl. They are covered by guidance documentation evaluation.

Table 10: Security Requirements Dependencies for Packages for Cryptographic Services



6.3.3 Rationale for O.Mem-Access Security Functional Requirements

Security Objective	Security Functional Requirement	
O.Mem-Access	- FDP_ACC.1/MPU "Subset access control" - FDP_ACF.1/MPU "Security attribute based access control" - FMT_MSA.3/MPU "Static attribute initialization" - FMT_MSA.1/MPU "Management of security attributes"	

Table 11: Security Requirements Rationale for O.Mem-Access

The justification related to the security objective "Area based Memory Access Control (O.Mem-Access)" is as follows:

The security functional requirements "Subset access control (FDP_ACC.1/MPU)" and "Security attribute based access control (FDP_ACF.1/MPU)" with the related Security Function Policy (SFP) "Memory Access Control Policy" exactly require to implement an area based memory access control as demanded by O.Mem-Access. Therefore, FDP_ACC.1/MPU with its SFP is suitable to meet the security objective. Nevertheless, the developer of the Smartcard Embedded Software must ensure that the additional functions are used as specified and that the User Data processed by these functions are protected as defined for the application context.

The security functional requirement "Static attribute initialization (FMT_MSA.3/MPU)" requires that the TOE provides default values for security attributes. These default values can be overwritten by any subject (software) provided that the necessary access is allowed what is further detailed in the security functional requirement "Management of security attributes (FMT_MSA.1/MPU)": The ability to update the security attributes is restricted to privileged subject(s). These management functions ensure that the required access control can be realized using the functions provided by the TOE.

Dependencies:

Security Functional	Demandardes	Fulfilled by security
Requirement	Dependencies	requirements or justification
FDP_ACC.1/MPU	FDP_ACF.1/MPU	yes
FDP_ACF.1/MPU	FDP_ACC.1/MPU	yes
FMT_MSA.3/MPU	FMT_MSA.1/MPU, FMT_SMR.1.	Yes, except for FMT_SMR.1: the access control specified for the intended TOE is not role-based but enforced for subjects. Therefore, there is no need to identify roles in form of a security functional requirement FMT_SMR.1.
FMT_MSA.1/MPU	FDP_ACC.1/MPU or FDP_IFC.1, FMT_SMR.1, FMT_SMF.1	Yes, by FDP_ACC.1/MPU, except for FMT_SMR.1 & FMT_SMF.1: the access control specified for the intended TOE is not role-based but enforced for subjects. Therefore, there is no need to identify roles in form of a security functional requirement FMT_SMR.1. Because actions related to the policies are already defined in FDP_ACC.1/MPU / FDP_ACF.1/MPU and because these functions are not-role based, there is no need to identify these functions in form of a security functional requirement FMT_SMF.1.

Table 12: Security Requirements Dependencies for O.Mem-Access

) 31/39



6.3.4 Rationale for O.Authentication from Package "Authentication of security IC"

Security Objective	Security Functional Requirement	
O.Authentication	- FIA_API.1 Identity	Authentication Proof of

Table 13: Security Requirements Rationale for O.Authentication

The justification related to the security objective "Authentication to external entities (O.Authentication)" is as follows:

The security functional requirement(s) "Authentication Proof of Identity (FIA_API.1)" require providing proof of the identity of the TOE to an external entity. Therefore, FIA_API.1 meets the security objective.

Dependencies:

Security Functional Requirement	Dependencies	Fulfilled by security requirements or justification	
FIA_API.1	No dependencies	No dependencies	

Table 14: Security Requirements Dependencies for O.Authentication

6.3.5 Rationale for O.Cap_Avail_Loader from "Package 1: Loader dedicated for usage in secured environment only "

Secur	ity Objective	Security Functional Requirement
O.Cap	_Avail_Loader	- FMT_LIM.1/Loader Limited capabilities - FMT_LIM.2/Loader Limited availability - Loader

Table 15: Security Requirements Rationale for O.Cap Avail Loader

The justification related to the security objective "Capability and availability of the Loader (O.Cap_Avail_Loader)" is as follows:

The security functional requirements "Limited capability (FMT_LIM.1)" and "Limited availability – Loader (FMT_LIM.2)" require that deploying Loader functionality after full loading of Embedded Software does not allow stored user data to be disclosed or manipulated by unauthorized user and prevent deploying the Loader functionality after full loading of Embedded Software Therefore, FMT_LIM.1 and FMT_LIM.2 meet the security objective.

Dependencies:

rependences.		
Security Functional Requirement	Dependencies	Fulfilled by security requirements or justification
FMT_LIM.1/Loader	FMT_LIM.2	Yes: the Security Guidance recommends to erase the bootloader after Software loading.
FMT_LIM.2/Loader	FMT_LIM.1	Yes: the Security Guidance recommends to erase the bootloader after Software loading.

Table 16: Security Requirements Dependencies for O.Cap_Avail_Loader

6.3.6 Rationale for the Security Assurance Requirements

This security target claims an EAL6 with the augmentations ALC_FLR.3 to permit the developer to gain maximum assurance from security engineering based upon rigorous commercial development practices supported by moderate application of specialist security engineering techniques. In order to provide a meaningful level of assurance that the TOE provides an adequate level of defense against such attacks, the evaluators must have access to the design and source code.

) 32/39)



ALC_FLR.3 Systematic flaw remediation:

This component provide assurance that the TOE will be maintained and supported in the future, requiring the TOE developer to track and correct flaws in the TOE.

This assurance component has no dependencies.

ADV_SPM.1 Formal TOE security policy model

This component provide additional assurance from the development of a formal security policy model of the Memory Access Control Policy and the corresponding SFRs and establishing a correspondence between the functional specifications and this security policy model.

Hierarchical to: No other components.

ADV_SPM1.1D The developer shall provide a formal security policy model for the *Memory Access*Control Policy and for the limited capabilities and availabilities of the Loader

(P.Lim_Block_Loader).

The corresponding SFRs for the MPU: FDP_ACC.1.1/MPU, FDP_ACF.1.1/MPU, FDP_ACF.1.2/MPU, FDP_ACF.1.3/MPU, FDP_ACF.1.4/MPU, FMT_MSA.3.1/MPU, FMT_MSA.3.1/MPU.

The corresponding SFRs for the Loader: FMT_LIM.1/Loader, FMT_LIM.2/Loader

ADV_SPM1.2D For each policy covered by the formal security policy, the model shall identify the relevant portions of the statement of SFRs that make up that policy

ADV_SPM1.3D The developer shall provide a formal proof of correspondence between the model and any formal functional specification.

ADV_SPM1.4D The developer shall provide a demonstration of correspondence between the model and the functional specification

Dependencies: ADV_FSP.4 Complete functional specification

Note that detailed refinements for assurance requirements are given in Section 6.2.1. of [BSI-PP-0084] .

The supported SFRs included in the model are:

- FMT LIM.1 Limited capabilities
- FMT_LIM.2 Limited availability
- FAU_SAS.1 Audit storage
- FDP_SDC.1 Stored data confidentiality



7 TOE Summary Specification

7.1 Resistance to Faults:

Related SFRs:

FRU FLT.2 Limited fault tolerance

FPT FLS.1 Failure with preservation of secure state

SCR404U embeds environmental detectors to protect the code execution from an unexpected behavior due to high variation of running context.

Additional digital fault detectors are embedded in the product to cover light, EM injection and abnormal temperature operating.

Hardware Code Signature Unit (CSU) and Control Flow Unit (CFU) peripherals are designed to let sensitive software ensure the algorithms it runs are executed as expected. It provides the embedded application with tool to resist Fault Injection attacks.

All these monitors generate security alarms for the Security Manager.

The role of the Security Manager is to collect all the security alarms from the whole system and reacts according to global security policy partially configured by the software.

The security alerts and system behavior are described in chapter 13 of the datasheet [TEP113].

7.2 Test mode & Personalization security:

Related SFR(s):

FMT_LIM.1 Limited capabilities
FMT_LIM.2 Limited availability
FAU SAS.1 Audit storage

SCR404U embeds a full test mode (FTM) before the TOE release. This full test mode is protected by strong authentication mechanisms. It is also a dedicated protocol with a proprietary set of commands.

After TOE is released, the FTM is not accessible anymore, a reduced test mode is nevertheless present (RTM). This test mode permits to analyze field returns but without any sensitive action possible. This reduced test mode is protected by strong authentication mechanisms. It is also a dedicated protocol with a proprietary set of commands.

Any other personalization or initialization data can be written in the NVM depending on customer needs.

7.3 Resistance to physical attack:

Related SFR(s):

FPT_PHP.3 Resistance to physical attack Stored data confidentiality

FDP_SDI.2 Stored data integrity monitoring and action

SCR404U embeds an active shield. The active shield is a network of wires that uses dynamic values which are progressing on it.

Data busses are encrypted.

The Flash memory and RAM uses an EDC function. This allows error detection for security reasons.

TOE is designed in a manner to be resistant to physical attacks including probing.

) 34/39))



7.4 Information leakage:

Related SFRs:

FDP_ITT.1 Basic internal transfer protection

FPT_ITT.1 Basic internal TSF data transfer protection

FDP IFC.1 Subset information flow control

SCR404U embeds several mechanisms that guarantee that information leakage during transfers & processing is limited. SCR404U is also build in a way that stored information is protected.

Secured Memories & busses

- Data and code Scrambling
- Digital power consumption & electromagnetic masking

Secured Core

- Digital power consumption & electromagnetic masking

7.5 Cryptographic features

Related SFRs:

FCS_RNG.1 Cryptographic operation

FCS_COP.1/TDES Cryptographic operation (3DES)
FCS_COP.1/AES Cryptographic operation (AES)

SCR404U embeds a true random number generator: In this mode, the Analog Noise Source is the only source of entropy (randomness). Interrupts permit to get the complete 16-bit word as soon as it is generated. Moreover, Failure detector verifies if the Analog block works correctly.

SCR404U embeds Triple Data Encryption Standard (3DES) and cryptographic key sizes of 112 bits & 168 bits with state of the art side channel protection (Digital power consumption & electromagnetic masking, fault protection).

SCR404U embeds Advanced Encryption Standard (AES) and cryptographic key sizes of 128, 192, and 256 bits with state of the art side channel protection (Digital power consumption & electromagnetic masking, fault protection).

7.6 Memory protection unit

Related SFRs:

FDP_ACC.1/MPU Subset access control

FDP ACF.1/MPU Security attribute based access control

FMT_MSA.3/MPU Static attribute initialization

FMT_MSA.1/MPU Management of security attributes

The Memory Protection Unit Secure (MPU) is a security module, which checks that the memory accesses are granted or not according to some restriction rules defined by the hardware or the software. In addition, the MPU checks that software memory accesses and code execution are not done outside regions or inside regions with restrictive rules defined by the software itself.

7.7 Software bootloader security features

Related SFRs:

FIA_API.1 Authentication Proof of Identity
FMT LIM.1/Loader Limited capabilities

FMT LIM.1/Loader Limited availability - Loader

The software bootloader implements a mutual authentication between the programming terminal and the TOE. The mutual authentication mechanism is based on [GPC_SPE_014] and [GPC_SPE_034] with AES-128 CMAC.



The software bootloader shall be removed from the memory after a successful Embedded Software loading and before final delivery from the Common Criteria certified personalization site.





8 Referenced documents

Reference	Description		
[ANSSI-PG-083]	Guide des mécanismes cryptographiques : Règles et recommandations concernant le choix et le dimensionnement des mécanismes cryptographiques. ANSSI, Version 2.04, 2020-01-01		
[BSI-PP-0084]	Security IC Platform Protection Profile Version 1.0, Registered and Certified by Bundesamt für Sicherheit in der Informationstechnik (BSI) under the reference BSI-CC-PP-0084-2014.		
[CCpart1]	Common Criteria for Information Technology Security Evaluation, Part 1: Introduction and General Model; Version 3.1, Revision 5, April 2017		
[CCpart2]	Common Criteria for Information Technology Security Evaluation, Part 2: Security Functional Requirements; Version 3.1, Revision 5, April 2017		
[CCpart3]	Common Criteria for Information Technology Security Evaluation, Part 3: Security Assurance Requirements; Version 3.1, Revision 5, April 2017		
[CEM]	Common Methodology for Information Technology Security Evaluation, Evaluation Methodology; Version 3.1, Revision 5, April 2017		
[FIPS197]	FIPS PUB 197, Advanced Encryption Standard (AES), National Institute of Standards and Technology, U.S. Department of Commerce, November 2001		
[GPC_SPE_014]	Secure Channel Protocol '03' Card Specification v2.2 - Amendment D Version 1.1.1		
[GPC_SPE_034]	GlobalPlatform Card Specification Version 2.2.1		
[NIST_SP800-38A]	NIST SP 800-38A Recommendation for Block Cipher Modes of Operation, 2001, with Addendum Recommendation for Block Cipher Modes of Operation: Three Variants of Ciphertext Stealing for CBC Mode, October 2010		
[NIST_SP800-67]	Recommendation for Triple Data Encryption Algorithm (TDEA) Block Cipher, revision 2, National Institute of Standards and Technology		
[Ref1]	Cortus APS3cd Programmers' Reference Manual", Version 3_0_8-2012, 24 September 2018		
[RND]	A proposal for: Functionality classes for random number generators, Version 2.0, 18 September 2011		
[TEP125]	IDSLD Deous Secure Bootloader Specification, Version 4, 22 May 2023		
[TEP113]	SCR404U Technical Datasheet, Version 3, 24 May, 2022		
[TEP117]	SCR404 <mark>U Se</mark> curity Guidance, Version 3.9, 08January 2024		
[TEP118]	SCR404U Erratasheet, Version 5, 18 January 2023		
[TEP123]	Preparative Procedure for SCR404U, Version 1.1, 29 September 2022		

Table 17: Referenced documents



9 Glossary & Abbreviations

Abbreviation	Definition
AES	Advanced Encryption Standard
CPU	Central Processing Unit
CQM	Card Quality Management (Mastercard)
CRC	Cyclic Redundancy Check
DEMA	Differential Electro Magnetic Analysis
DES	Data Encryption Standard
DPA	Differential Power Analysis
DRNG	Deterministic Random Number Generator
DS	Dedicated Software
ECC	Elliptic Curves Cryptography
EDC	Error Detection Code
EMA	Electro Magnetic Analysis
EMV	Europay Mastercard Visa
ES	Embedded Software
IC	Integrated Circuit
ICAO	International Civil Aviation Organization
IDSLD	IDEMIA Secure Bootloader
MDMA	Multi-Channel Direct Memory Access
MPU	Memory Protection Unit
NVM	Non-Volatile Memory
RAM	Random Access Memory
ROM	Read Only Memory
RSA	Ron Rivest, Adi Shamir, and Leonard Adleman algorithm for public-key cryptography
RTL	Register Tran <mark>sfer</mark> Language
SCH	Schematic
SPA	Simple Power Analysis
ST	Security Target
TOE	Target Of Evaluation
TRNG	True Random Number Generator
TSF	TOE Security Functionality
TSFI	TSF Interface
TSS	TOE Security Specification
UCP	Unified Crypto Processor
UCP - PKI	PKI accelerator sub module of UCP

Table 18: Glossary & Abbreviations



10 Disclaimer

ALL PRODUCTS, PRODUCT SPECIFICATIONS, DATA AND INFORMATION ARE SUBJECT TO CHANGE WITHOUT NOTICE TO IMPROVE RELIABILITY, FUNCTION OR DESIGN OR OTHERWISE.

The Products described in this document are subject to continuous development and improvement.

All intellectual property rights referred to herein, whether registered or not in specific countries, are the properties of their respective owners. No license, express or implied, by estoppel or otherwise, to any intellectual property rights is granted by this document or by any conduct of IDEMIA STARCHIP S.A.S.

This Products has been prepared and is fully owned by IDEMIA STARCHIP S.A.S. The information in this document is provided in connection with IDEMIA STARCHIP S.A.S. Products and shall not be regarded as a guarantee of conditions or characteristics. IDEMIA STARCHIP S.A.S. reserves the right to make changes to the Products at any time without notice.

Implementation of certain elements of this Products may require licenses under third party intellectual property rights, including without limitation, patent rights and copyright. IDEMIA STARCHIP S.A.S. is not, and shall not be held responsible in any manner for identifying or failing to identify any or all such third party intellectual property rights.

IDEMIA STARCHIP S.A.S. makes no representation or warranty whatsoever regarding the Product and its information which is provided on an "as-is" basis.

IDEMIA STARCHIP S.A.S. hereby disclaims any and all warranties, express or implied, including, without limitation, the continuing production of any Product, warranties of fitness for particular purpose, non-infringement and merchantability.

IDEMIA STARCHIP S.A.S. its affiliates, agents, and employees, and all persons acting on its or their behalf hereby disclaim any and all liability for any errors, inaccuracies or incompleteness contained in any datasheet or in any other disclosure relating to any Product.

To the extent permitted by applicable law, IDEMIA STARCHIP S.A.S. shall not be liable to any user of the Products for any damages under any theory of law, including, without limitation, any special, consequential, incidental, or punitive damages, nor any damages for loss of business profits, business interruption, loss of business information, or other monetary loss, nor any damages arising out of third party claims (including claims of intellectual property infringement) arising out of the use of or inability to use the Products, even if advised of the possibility of such damages. Customers are responsible for their product and applications using IDEMIA STARCHIP S.A.S. Product.

All Products are sold subject to IDEMIA STARCHIP S.A.S.' terms and conditions of sale applicable at the time of order acknowledgment.

The Products and its information, including technical data, may be subject to export or import regulations in different countries. Any user of the Products agrees to comply strictly with all such regulations and acknowledges that it has the responsibility to obtain licenses to export, re-export, or import the Products.

Starchip 2017. All right Reserved. Starchip is a registered trademark of IDEMIA STARCHIP Company. Other terms and product names may be trademarks of others.