F5 BIG-IP 12.1.3.4 for LTM+APM Security Target

Release Date: Version:

January 15, 2019

1.3

Prepared By: Saffire Systems PO Box 40295 Indianapolis, IN 46240

Prepared For: F5 Networks, Inc. 401 Elliott Avenue West Seattle, WA 98119

© 2018 F5 Networks. All Rights Reserved.

Table of Contents

1	INTRODUCTION	1
	1.1 Security Target Identification	1
	1.2 TOE IDENTIFICATION	
	1.3 DOCUMENT TERMINOLOGY	
	1.3.1 ST Specific Terminology	
	1.3.2 Acronyms	
	1.4 TOE TYPE	
	1.4 TOE TTPE 1.5 TOE OVERVIEW	
	1.5 TOE OVERVIEW	
	1.6.2 Architecture Description	
	1.6.3 Physical Boundaries	
	1.6.3.1 Physical boundaries 1.6.3.2 Guidance Documentation	
	1.6.3.2 Guidance Documentation	
	1.6.4.1 Security Audit	
	1.6.4.2 Cryptographic Support	
	1.6.4.3 Identification and Authentication	
	1.6.4.4 Security Management	
	1.6.4.5 Protection of the TSF	
	1.6.4.6 TOE access	
	1.6.4.7 Trusted Path/Channels	
2	CONFORMANCE CLAIMS	17
4		
	2.1 CC CONFORMANCE CLAIMS	
	2.2 PP AND PACKAGE CLAIMS	
	2.3 CONFORMANCE RATIONALE	20
3	SECURITY PROBLEM DEFINITION	21
5		
	3.1 Threat Environment	
	3.2 THREATS	
	3.3 ORGANISATIONAL SECURITY POLICIES	23
	3.4 ASSUMPTIONS	23
4	SECURITY OBJECTIVES	25
7		
	4.1 SECURITY OBJECTIVES FOR THE ENVIRONMENT	25
5	EXTENDED COMPONENTS DEFINITION	26
J		
6	SECURITY REQUIREMENTS	27
	-	
	6.1 CONVENTIONS	
	6.2 SECURITY FUNCTIONAL REQUIREMENTS	
	6.2.1 Security Audit (FAU)	
	6.2.1.1 FAU_GEN.1 Audit Data Generation	
	6.2.1.2 FAU_GEN.2 User Identity Association	
	 6.2.1.3 FAU_STG.1 Protected Audit Trail Storage 6.2.1.4 FAU_STG_EXT.1 Protected Audit Event Storage 	
	6.2.1.4 FAU_STG_EXT.1 Protected Audit Event Storage	
	6.2.1.5 FAU_STO_EXT.5 Display waiting for Local Storage Space	
	6.2.2 Cryptographic Operations (FCS)	
	6.2.2.1 FCS_CKM.1 Cryptographic Key Generation	
	6.2.2.3 FCS_CKM.2 Cryptographic Key Establishment	
	6.2.2.4 FCS COP.1(1) Cryptographic operation (AES Data Encryption/Decryption)	

 6.2.2.6 FCS COP.1(3) Cryptographic operation (Hash Operation)	33 33 34 34 35 36 36 36 37 38 38 38 38 38 38 39 39 39 39 39 39 39
 6.2.2.8 FCS_HTTPS EXT.1 HTTPS Protocol	33 34 34 35 35 36 36 37 38 38 38 38 38 38 39 39 39 39 39 39 39 39 39 39 39 39 39 39 39 39 39 30
 6.2.2.9 FCS_RBG_EXT.1 Random Bit Generation	34 35 35 36 36 36 38 38 38 38 38 39 39 39 39 39 39
 6.2.2.10 FCS_SSHS_EXT.1 SSH Server Protocol 6.2.2.11 FCS_TLSC_EXT.2[1] TLS Client Protocol with authentication (TLS 1.1). 6.2.2.12 FCS_TLSS_EXT.1[2] TLS Client Protocol with authentication (TLS 1.2). 6.2.2.13 FCS_TLSS_EXT.1[1] TLS Server Protocol (Data Plane Server - TLS 1.1). 6.2.2.14 FCS_TLSS_EXT.1[2] TLS Server Protocol (Data Plane Server - TLS 1.1). 6.2.2.15 FCS_TLSS_EXT.1[3] TLS Server Protocol (Control Plane Server - TLS 1.1). 6.2.2.16 FCS_TLSS_EXT.1[4] TLS Server Protocol (Control Plane Server - TLS 1.2). 6.2.3 Identification and Authentication (FIA). 6.2.3 FIA_UIA_EXT.1 Vass Word Management 6.2.3.4 FIA_UIA_EXT.1 Vass Vard-based Authentication Mechanism. 6.2.3.5 FIA_UAU_EXT.2 Password-based Authentication Mechanism. 6.2.3.6 FIA_X509_EXT.1 X.509 Certificate Validation. 6.2.3.7 FIA_UAU_EXT.3 X.509 Certificate Validation. 6.2.3.7 FIA_X509_EXT.1 X.509 Certificate Requests. 6.2.4 Security Management (FMT). 6.2.4.1 FMT_MOF.1(1)/AdminAct Management of security functions behavior. 6.2.4.2 FMT_MOF.1(1)/AdminAct Management of security functions behavior. 6.2.4.4 FMT_MOF.1(1)/AdminAct Management of Security functions behavior. 6.2.4.5 FMT_SMR.2 Restrictions on security roles. 6.2.5 Protection of TSF (FPT). 6.2.5 FPT_SKP_EXT.1 Protection of Administrator Passwords. 6.2.5 FPT_SKP_EXT.1 Protection of TSF Data. 6.2.5 FPT_SKP_EXT.1 Protection of TSF Data (for reading of all symmetric keys). 6.2.5 FPT_SKP_EXT.1 Protection of TSF Data (for reading of all symmetric keys). 6.2.5 FPT_SKP_EXT.1 Protection of TSF Data (for reading of all symmetric keys). 6.2.5 FPT_SKP_EXT.1 Protection of TSF Data (for reading of all symmetric keys). 6.2.5 FPT_TUD_EXT.1 Protection of TSF Data (for reading of all symmetric keys). 6.2.5 FPT_SKP_EXT.1 (2) TSF resting (Extended/) on demand. 6	34 35 36 36 36 37 38 38 38 38 39 39 39 39 39 39 39
 6.2.2.11 FCS_TLSC_EXT 2[1] TLS Client Protocol with authentication (TLS 1.1)	35 36 36 36 37 38 38 38 38 38 39 39 39 39 39 39
 6.2.12 FCS_TLSC_EXT.2[2] TLS Client Protocol with authentication (TLS 1.2)	35 36 36 37 38 38 38 38 38 39 39 39 39 39 39
 6.2.2.13 FCS_TLSS_EXT.1[1] TLS Server Protocol (Data Plane Server - TLS 1.1)	36 36 37 38 38 38 38 38 39 39 39 39 40
 6.2.2.14 FCS_TLSS_EXT.1[2] TLS Server Protocol (Data Plane Server - TLS 1.2)	36 37 38 38 38 38 38 39 39 39 39 39
 6.2.15 FCS_TLSS_EXT.1[3] TLS Server Protocol (Control Plane Server - TLS 1.1)	37 38 38 38 38 39 39 39 39 39 39
 6.2.16 FCS_TLSS_EXT.1[4] TLS Server Protocol (Control Plane Server - TLS 1.2)	38 38 38 38 39 39 39 39 39
 6.2.3 Identification and Authentication (FIA)	38 38 39 39 39 39 40
 6.2.3.1 FIA_PMG_EXT.1 Password Management	38 38 39 39 39 40
 6.2.3.2 FIA_UIA_EXT.1 User Identification and Authentication. 6.2.3.3 FIA_UAU_EXT.2 Password-based Authentication Mechanism	38 39 39 39 40
 6.2.3.3 FIA_UAU_EXT.2 Password-based Authentication Mechanism 6.2.3.4 FIA_UAU.7 Protected Authentication Feedback 6.2.3.5 FIA_X509_EXT.1 X 509 Certificate Validation 6.2.3.6 FIA_X509_EXT.2 X.509 Certificate Authentication 6.2.3.7 FIA_X509_EXT.3 X.509 Certificate Requests 6.2.4 Security Management (FMT) 6.2.4.1 FMT_MOF.1(1)/AdminAct Management of security functions behavior 6.2.4.2 FMT_MOF.1(2)/ AdminAct Management of security functions behavior 6.2.4.3 FMT_MOF.1(1)/TrustedUpdate Management of security functions behavior 6.2.4.4 FMT_MTD.1 Management of TSF Data 6.2.4.5 FMT_MTD.1/AdminAct Management of TSF Data 6.2.4.6 FMT_SMF.1 Specification of Management Functions 6.2.4.7 FMT_SMR.2 Restrictions on security roles 6.2.5 Protection of TSF (FPT) 6.2.5.1 FPT_SKP_EXT.1 Protection of TSF Data (for reading of all symmetric keys) 6.2.5 FPT_TST_EXT.1(1) TSF Testing (Extended)/power-on 6.2.5.4 FPT_TST_EXT.1(2) TSF Testing (Extended)/on demand 6.2.5.6 FPT_STM.1 Reliable Time Stamps 	39 39 39 40
 6.2.3.4 FIA_UAU.7 Protected Authentication Feedback 6.2.3.5 FIA_X509_EXT.1 X.509 Certificate Validation 6.2.3.6 FIA_X509_EXT.2 X.509 Certificate Authentication 6.2.3.7 FIA_X509_EXT.3 X.509 Certificate Requests 6.2.4 Security Management (FMT) 6.2.4.1 FMT_MOF.1(1)/AdminAct Management of security functions behavior 6.2.4.2 FMT_MOF.1(2)/ AdminAct Management of security functions behavior 6.2.4.3 FMT_MOF.1(1)/TrustedUpdate Management of security functions behavior 6.2.4.4 FMT_MOF.1(1)/TrustedUpdate Management of security functions behavior 6.2.4.5 FMT_MTD.1/AdminAct Management of TSF Data 6.2.4.6 FMT_SMF.1 Specification of Management functions 6.2.4.7 FMT_SMR.2 Restrictions on security roles 6.2.5 Protection of TSF (FPT) 6.2.5.1 FPT_APW_EXT.1 Protection of Administrator Passwords 6.2.5.2 FPT_SKP_EXT.1 Protection of TSF Data (for reading of all symmetric keys) 6.2.5.3 FPT_TST_EXT.1(2) TSF Testing (Extended)/power-on 6.2.5.4 FPT_TST_EXT.1(2) TSF Testing (Extended)/on demand. 6.2.5.6 FPT_STM.1 Reliable Time Stamps 	39 39 40
 6.2.3.6 FIA_X509_EXT.2 X.509 Certificate Authentication 6.2.3.7 FIA_X509_EXT.3 X.509 Certificate Requests 6.2.4 Security Management (FMT) 6.2.4.1 FMT_MOF.1(1)/AdminAct Management of security functions behavior 6.2.4.2 FMT_MOF.1(2)/ AdminAct Management of security functions behavior 6.2.4.3 FMT_MOF.1(1)/TrustedUpdate Management of security functions behavior 6.2.4.4 FMT_MTD.1 Management of TSF Data 6.2.4.5 FMT_MTD.1/AdminAct Management of TSF Data 6.2.4.6 FMT_SMF.1 Specification of Management Functions 6.2.4.7 FMT_SMR.2 Restrictions on security roles 6.2.5 Protection of TSF (FPT) 6.2.5.1 FPT_APW_EXT.1 Protection of Administrator Passwords 6.2.5.2 FPT_SKP_EXT.1 Protection of TSF Data (for reading of all symmetric keys) 6.2.5.3 FPT_TST_EXT.1(1) TSF Testing (Extended)/power-on 6.2.5.4 FPT_TST_EXT.1(2) TSF Testing (Extended)/on demand 6.2.5.5 FPT_TUD_EXT.1 Trusted Update 6.2.5.6 FPT_STM.1 Reliable Time Stamps 	40
 6.2.3.7 FIA_X509_EXT.3 X.509 Certificate Requests	
 6.2.4 Security Management (FMT)	10
 6.2.4.1 FMT_MOF.1(1)/AdminAct Management of security functions behavior 6.2.4.2 FMT_MOF.1(2)/ AdminAct Management of security functions behavior 6.2.4.3 FMT_MOF.1(1)/TrustedUpdate Management of security functions behavior 6.2.4.4 FMT_MTD.1 Management of TSF Data. 6.2.4.5 FMT_MTD.1/AdminAct Management of TSF Data. 6.2.4.6 FMT_SMF.1 Specification of Management Functions 6.2.4.7 FMT_SMR.2 Restrictions on security roles 6.2.5 Protection of TSF (FPT) 6.2.5.1 FPT_APW_EXT.1 Protection of Administrator Passwords 6.2.5.2 FPT_SKP_EXT.1 Protection of TSF Data (for reading of all symmetric keys) 6.2.5.3 FPT_TST_EXT.1(1) TSF Testing (Extended)/power-on 6.2.5.4 FPT_TST_EXT.1(2) TSF Testing (Extended)/on demand 6.2.5.5 FPT_TUD_EXT.1 Trusted Update 6.2.5.6 FPT_STM.1 Reliable Time Stamps 	
 6.2.4.2 FMT_MOF.1(2)/ AdminAct Management of security functions behavior 6.2.4.3 FMT_MOF.1(1)/TrustedUpdate Management of security functions behavior 6.2.4.4 FMT_MTD.1 Management of TSF Data. 6.2.4.5 FMT_MTD.1/AdminAct Management of TSF Data. 6.2.4.6 FMT_SMF.1 Specification of Management Functions 6.2.4.7 FMT_SMR.2 Restrictions on security roles 6.2.5 Protection of TSF (FPT) 6.2.5.1 FPT_APW_EXT.1 Protection of Administrator Passwords 6.2.5.2 FPT_SKP_EXT.1 Protection of TSF Data (for reading of all symmetric keys) 6.2.5.3 FPT_TST_EXT.1(1) TSF Testing (Extended)/power-on 6.2.5.4 FPT_TST_EXT.1(2) TSF Testing (Extended)/on demand 6.2.5.5 FPT_TUD_EXT.1 Trusted Update 6.2.5.6 FPT_STM.1 Reliable Time Stamps 	40
 6.2.4.3 FMT_MOF.1(1)/TrustedUpdate Management of security functions behavior	
 6.2.4.4 FMT_MTD.1 Management of TSF Data	
 6.2.4.5 FMT_MTD.1/AdminAct Management of TSF Data	
 6.2.4.6 FMT_SMF.1 Specification of Management Functions 6.2.4.7 FMT_SMR.2 Restrictions on security roles 6.2.5 Protection of TSF (FPT) 6.2.5.1 FPT_APW_EXT.1 Protection of Administrator Passwords 6.2.5.2 FPT_SKP_EXT.1 Protection of TSF Data (for reading of all symmetric keys) 6.2.5.3 FPT_TST_EXT.1(1) TSF Testing (Extended)/power-on 6.2.5.4 FPT_TST_EXT.1(2) TSF Testing (Extended)/on demand 6.2.5.5 FPT_TUD_EXT.1 Trusted Update 6.2.5.6 FPT_STM.1 Reliable Time Stamps 	
 6.2.4.7 FMT_SMR.2 Restrictions on security roles	
 6.2.5 Protection of TSF (FPT) 6.2.5.1 FPT_APW_EXT.1 Protection of Administrator Passwords 6.2.5.2 FPT_SKP_EXT.1 Protection of TSF Data (for reading of all symmetric keys) 6.2.5.3 FPT_TST_EXT.1(1) TSF Testing (Extended)/power-on 6.2.5.4 FPT_TST_EXT.1(2) TSF Testing (Extended)/on demand 6.2.5.5 FPT_TUD_EXT.1 Trusted Update 6.2.5.6 FPT_STM.1 Reliable Time Stamps 	
 6.2.5.1 FPT_APW_EXT.1 Protection of Administrator Passwords	
 6.2.5.2 FPT_SKP_EXT.1 Protection of TSF Data (for reading of all symmetric keys)	
 6.2.5.3 FPT_TST_EXT.1(1) TSF Testing (Extended)/power-on	
 6.2.5.4 FPT_TST_EXT.1(2) TSF Testing (Extended)/on demand 6.2.5.5 FPT_TUD_EXT.1 Trusted Update 6.2.5.6 FPT_STM.1 Reliable Time Stamps 	
6.2.5.5 FPT_TUD_EXT.1 Trusted Update 6.2.5.6 FPT_STM.1 Reliable Time Stamps	
6.2.5.6 FPT_STM.1 Reliable Time Stamps	
6.2.6 TOE Access (FTA)	
6.2.6.1 FTA SSL EXT.1 TSF-initiated Session Locking	
6.2.6.2 FTA SSL3 TSF-initiated Termination	
6.2.6.3 FTA SSL.4 User-initiated Termination	42
6.2.6.4 FTA TAB.1 Default TOE Access Banners	42
6.2.7 Trusted path/channels (FTP)	42
6.2.7.1 FTP ITC.1 Inter-TSF trusted channel (Refined)	
6.2.7.2 FTP_TRP.1 Trusted Path (Refinement)	43
6.3 TOE SECURITY ASSURANCE REQUIREMENTS	43
6.4 SECURITY REQUIREMENTS RATIONALE	44
6.4.1 Security Functional Requirement Dependencies	44
TOE SUMMARY SPECIFICATION	
7.1 Security Audit	
7.2 CRYPTOGRAPHIC SUPPORT	
7.2.1 Key Generation and Establishment	
7.2.2 Zeroization of Critical Security Parameters	
7.2.3 Cryptographic operations in the TOE	
7.2.4 Random Number Generation	
7.2.5 SSH	
7.2.6 TLS Protocol	
7.2.7 HTTPS Protocol	
7.3 IDENTIFICATION AND AUTHENTICATION	54
7.3.1 Password policy and user lockout	-
7.3.2 Certificate Validation	

7

7.4 Se	ECURITY FUNCTION MANAGEMENT	
7.4.1	Security Roles	
	ROTECTION OF THE TSF	
7.5.1	Protection of Sensitive Data	
	Self-tests	
	Update Verification	
	Time Source	
7.6 TC	OE Access	61
7.7 Tr	rusted Path/Channels	61

List of Tables

3
.13
.28
.31
.44
.46
.47
.48
.49
.51
.53
.59

List of Figures

Figure 1: Schematic example of a BIG-IP network environment	7
Figure 2: BIG-IP Subsystems	8
Figure 3: Architectural aspects of BIG-IP	10

1 Introduction

This section identifies the Security Target, Target of Evaluation (TOE), conformance claims, ST organization, document conventions, and terminology. It also includes an overview of the evaluated product.

1.1 Security Target Identification

This section will provide information necessary to identify and control the Security Target and the TOE.

ST Title	F5 BIG-IP 12.1.3.4 for LTM+APM Security Target
Version:	1.3
Publication Date:	January 15, 2019
Sponsor:	F5 Networks, Inc.
Developer:	F5 Networks, Inc.
ST Author	Michelle Ruppel, Saffire Systems

1.2 TOE Identification

The TOE claiming conformance to this ST is identified as *BIG-IP Version 12.1.3.4 LTM+APM* Version 12.1.3.4 (build 2) with any of the following hardware appliances installed with the LTM+APM with application mode software:

ѕки	VCMP?	Part #	Model Series
F5-BIG-LTM-I5600 F5-ADD-BIG-AFM-I5XXX F5-ADD-BIG-MODE	N	200-0396-02	i5000
F5-BIG-LTM-I7600 F5-ADD-BIG-AFM-I7XXX F5-ADD-BIG-MODE	N	500-0003-03	i7000
F5-VPR-LTM-C2400-AC F5-VPR-LTM-B2250 F5-ADD-VPR-AFM-C2400 F5-ADD-BIG-MODE	Ν	400-0028-10 400-0039-03	C2400 B2250
F5-VPR-LTM-C4480-AC F5-VPR-LTM-B4450N F5-ADD-VPR-AFM-C4400 F5-ADD-BIG-MODE	N	400-0033-04 400-0053-10	C4480 B4450N

SKU	VCMP?	Part #	Model Series
F5-BIG-LTM-I5800 F5-ADD-BIG-AFM-I5XXX F5-ADD-BIG-MODE	Y	200-0396-02	i5000
F5-BIG-LTM-I7800 F5-ADD-BIG-AFM-I7XXX F5-ADD-BIG-MODE	Y	500-0003-03	i7000
F5-VPR-LTM-C2400-AC F5-VPR-LTM-B2250 F5-ADD-VPR-AFM-C2400 F5-ADD-BIG-MODE F5-ADD-VPR-VCMP-2400	Y	400-0028-10 400-0039-03	C2400 B2250
F5-VPR-LTM-C4480-AC F5-VPR-LTM-B4450N F5-ADD-VPR-AFM-C4400 F5-ADD-BIG-MODE F5-ADD-VPR-VCMP-4480	Y	400-0033-04 400-0053-10	C4480 B4450N
F5-BIG-LTM-10350V-F F5-ADD-BIG-AFM-10000 F5-ADD-BIG-MODE	Y	200-0398-00	10000 Series (FIPS)
F5-BIG-LTM-I5600 F5-ADD-BIG-APMI56XXB F5-ADD-BIG-MODE	N	200-0396-02	i5000
F5-BIG-LTM-I7600 F5-ADD-BIG-APMI76XXB F5-ADD-BIG-MODE	N	500-0003-03	i7000
F5-VPR-LTM-C2400-AC F5-VPR-LTM-B2250 F5-ADD-VPRAPM-C2400B F5-ADD-BIG-MODE	N	400-0028-10 400-0039-03	C2400 B2250
F5-VPR-LTM-C4480-AC F5-VPR-LTM-B4450N F5-ADD-VPRAPM-C4400B F5-ADD-BIG-MODE	N	400-0033-04 400-0053-10	C4480 B4450N

ѕки	VCMP?	Part #	Model Series
F5-BIG-LTM-I5800 F5-ADD-BIG-APMI58XXB F5-ADD-BIG-MODE	Y	200-0396-02	i5000
F5-BIG-LTM-I7800 F5-ADD-BIG-APMI78XXB F5-ADD-BIG-MODE	Y	500-0003-03	i7000
F5-VPR-LTM-C2400-AC F5-VPR-LTM-B2250 F5-ADD-VPRAPM-C2400B F5-ADD-BIG-MODE F5-ADD-VPR-VCMP-4800	Y	400-0028-10 400-0039-03	C2400 B2250
F5-VPR-LTM-C4480-AC F5-VPR-LTM-B4450N F5-ADD-VPRAPM-C4400B F5-ADD-BIG-MODE F5-ADD-VPR-VCMP-4480	Y	400-0033-04 400-0053-10	C4480 B4450N
F5-BIG-LTM-10350V-F F5-ADDBIGAPM10200V-B F5-ADD-BIG-MODE	Y	200-0398-00	10000 Series (FIPS)

Table 1: Supported Hardware Models

Each of the hardware platforms includes a third party proprietary cryptographic acceleration card. All hardware platforms, except the 2250 include the Intel Coleto Creek (8955). The 2250 model includes the Cavium Nitrox (CN3540-500-C20). Hardware acceleration cards are not included in the TOE.

1.3 Document Terminology

Please refer to CC Part 1 Section 2.3 for definitions of commonly used CC terms.

1.3.1 ST Specific Terminology

This section contains definitions of technical terms that are used with a meaning specific to this document. Terms defined in the CC Part 2 are not reiterated here, unless stated otherwise.

Administrators

Administrators are administrative users of the TOE, i.e. those users defined in the TOE to be authorized to access the configuration interfaces of the TOE. Different roles can be assigned to administrators, including the Administrator role -- the name of the role is not to

be confused with the general reference to an administrator being an administrative user of the TOE in any role.

User

Humans or machines interacting with the TOE via the provided user and programmatic interfaces. The TOE deals with different types of users -- administrators in charge of configuring and operating the TOE, traffic users who are subject to the TOE's networking capabilities. User interactions with the TOE are transparent to the user, and in most cases the users are not aware of the existence of the TOE.

1.3.2 Acronyms

ADC	Application Delivery Controller
CC	Common Criteria
CMI	Central Management Infrastructure
CRL	Certificate Revocation List
CRLDP	Certificate Revocation List Distribution Point
DTLS	Datagram Transport Layer Security
EAL2	Evaluation Assurance Level 2
FPGA	Field-Programmable Gate Array
GUI	Graphical User Interface
HSB	High-Speed Bridge
HSL	High-Speed Logging
LTM	Local Traffic Manager
OSP	Organisational Security Policy
PP	Protection Profile
SFP	Security Function Policy
SFR	Security Functional Requirement
SOAP	Simple Object Access Protocol
SOF	Strength of Function
TLS	Transport Layer Security
TMM	Traffic Management Microkernel
TMOS	Traffic Management Operating System
TOE	Target of Evaluation
TSC	TSF Scope of Control
TSF	TOE Security Functions

TSP TOE Security Policy

vCMP Virtual Clustered Multi-Processing

1.4 TOE Type

The TOE type is a Networking Device. The TOE is the base configuration of a product from the BIG-IP family, called Application Delivery Controllers, that contains the core security functionality. The BIG-IP product family is compliant with the collaborative Protection Profile for Network Devices(NDcPP).

1.5 TOE Overview

The BIG-IP products subject to this evaluation represent Application Delivery Controllers based on F5's Traffic Management Operating System (TMOS). In particular,

• Application Delivery Controller, which includes the Local Traffic Manager (LTM) and Access Policy Manager (APM) modules, provides network traffic management capabilities.

BIG-IP products run on appliance hardware provided by F5. In addition, BIG-IP running as a guest instance on F5 appliances that support F5's Virtual Clustered Multiprocessing (vCMP) environment is included. (vCMP implements a purpose-built hypervisor that allows organizations to run multiple virtual instances of BIG-IP on the same hardware.)

The TOE's Traffic Management Microkernel (TMM), along with additional software, provides basic networking functionality, with the TOE operating as a network switch and reverse proxy. This includes the following security functions:

- Security Audit: BIG-IP implements syslog capabilities to generate audit records for securityrelevant events. In addition, the BIG-IP protects the audit trail from unauthorized modifications and loss of audit data due to insufficient space.
- **Cryptographic Support:** In BIG-IP, cryptographic functionality is provided by the OpenSSL cryptographic module. The BIG-IP provides a secure shell (SSH) to allow administrators to connect over a dedicated network interface. BIG-IP also implements the TLS protocol to allow administrators to remotely manage the TOE. BIG-IP implements a TLS client for interactions with other TLS servers. These cryptographic implementations utilize the cryptographic module which provides random number generation, key generation, key establishment, key storage, key destruction, hash operations, encryption/decryption operations, and digital signature operations.
- Identification and Authentication: An internal password-based repository is implemented for authentication of management users. BIG-IP enforces a strong password policy and disabling user accounts after a configured number of failed authentication attempts.
- Security Function Management: A command line interface (available via the traffic management shell "tmsh"), web-based GUI ("Configuration utility"), a SOAP-based API ("iControl API"), and a REST-based API ("iControl REST API") are offered to administrators for all relevant configuration of security functionality. The TOE manages configuration objects in a partition which includes users, server pools, etc. This includes the authentication of administrators by user name and password, as well as access control based on pre-defined roles

and, optionally, groups of objects ("Profiles"). "Profiles" can be defined for individual servers and classes of servers that the TOE forwards traffic from clients to, and for traffic that matches certain characteristics, determining the kind of treatment applicable to that traffic. Management capabilities offered by the TOE include the definition of templates for certain configuration options. The management functionality also implements roles for separation of duties.

- **Protection of the TSF:** BIG-IP implements many capabilities to protect the integrity and management of its own security functionality. These capabilities include the protection of sensitive data, such as passwords and keys, self-tests, product update verification, and reliable time stamping.
- **TOE Access:** Prior to interactive user authentication, the BIG-IP can display an administrativedefined banner. BIG-IP terminates interactive sessions after an administrator-defined period of inactivity and allows users to terminate their own authenticated session.
- **Trusted Path** / **Channels:** The TOE protects remote connections to its management interfaces with TLS and SSH. The TOE also protects communication channels with audit servers using TLS.

1.6 TOE Description

1.6.1 Introduction

Figure 1 provides a schematic example of the TOE's role and location in a networking environment. The F5 hardware hosting BIG-IP is depicted by the two redundant network devices in the diagram. In this example:

- Internet connections (dark red network connection) are mediated by BIG-IP to provide access to certain resources located in an organization's internal server pool (yellow network connection), for example to a web-based e-commerce system presenting a storefront to consumers
- Users in the organization's Intranet (orange network connection) also access resources in the server pools to interact with the internal server pool. Although not included in the TOE, BIG-IP provides server termination of traffic flowing to a backend server by implementing a TLS client protocol.
- Network administrators connect to BIG-IP via a dedicated network interface (dark green network connection) to administer the TOE
- The TOE is set up in a redundant failover configuration, with heartbeat monitoring and reporting via a data link between the two instances (light green connections)

When deployed as two redundant systems configured in an active/standby failover configuration, the two systems can synchronize their configuration data and provide state and persistence monitoring. The TOE will fail over to the redundant system while maintaining a secure configuration if failures the active device sends a request to the standby device or if the standby device detects missing heartbeats from the active device. The new active device will continue to enforce security policies for new (and possibly active) connections mediated by the TOE. BIG-IP uses CMI (Central Management Infrastructure), a proprietary protocol, for the incremental exchange of configuration data and failover status between TOE instances; CMI is encapsulated in TLS to provide integrity and confidentiality protections. In this

configuration a physical network port will be dedicated on each device for the exchange of synchronization data and failover monitoring with the standby device. Failover / redundancy is not in the scope of the evaluated configuration.

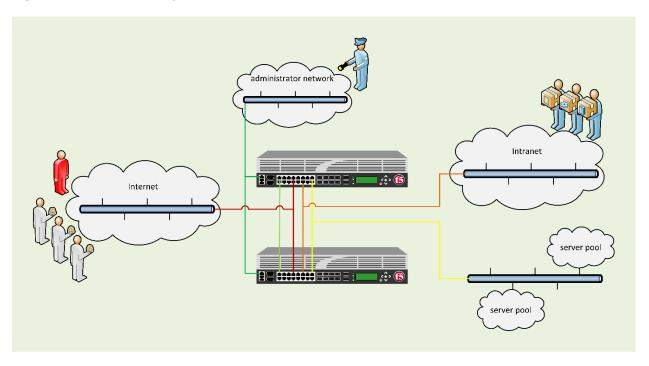


Figure 1: Schematic example of a BIG-IP network environment

The APM terminates TLS-based VPN connections from remote clients. Internal server resources are made available to these remote users by offering web-based access for remote users, forwarding certain application protocols (such as remote desktop protocol (RDP)), and providing transparent VPN tunneling. The APM subsystem relies upon the Active Directory and/or LDAP external authentication providers to provide authentication decisions; local authentication is not performed for APM.

1.6.2 Architecture Description

The TOE is separated into two (2) distinct planes, the control plane and the data plane. The control plane validates, stores, and passes configuration data to all necessary systems. It also provides all administrative access to the TOE. The data plane passes user traffic through the TOE.

The TOE implements and supports the following network protocols: TLS (client and server), SSH, HTTPS, NTP, FTP. The TOE protects remote connections to its management interfaces with TLS and SSH. The TOE also protects communication channels with audit servers using TLS (TLSv1.1 and TLSv1.2). The cryptographic functionality implemented in the TOE is provided by OpenSSL.

The TOE is divided into five (5) subsystems: Appliance (hardware or virtual), Traffic Management Operating System (TMOS), Traffic Management Micro-kernel (TMM), Local Traffic Manager (LTM), and Access Policy Manager (APM). F5's TMOS is a Linux-based operating system customized for performance and to execute on the TOE appliance hardware or in the TOE Virtual Clustered Multiprocessing (vCMP) environment. The vCMP is a hypervisor that allows multiple instances of the TOE to execute on the same underlying hardware. The TMM is the data plane of the product and all data plane traffic passes through the TMM. The LTM controls network traffic coming into or exiting the local area network (LAN) and provides the ability to intercept and redirect incoming network traffic. The APM module terminates TLS-based VPN connections from remote clients although these features are not included in the evaluated configuration.

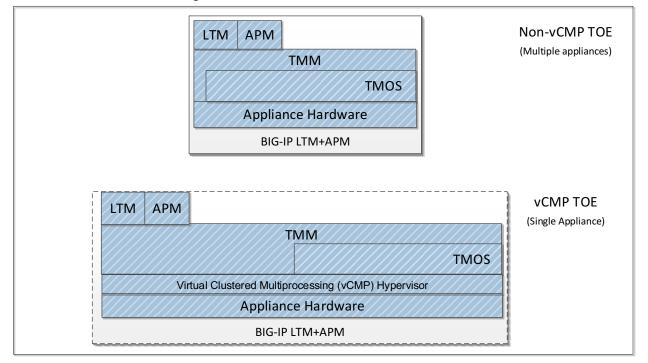


Figure 2: BIG-IP Subsystems

TMOS is a Linux operating system that runs directly on appliance hardware or in a vCMP environment. TMOS is a modified version of the RedHat Linux kernel 2.6.32-431.56.1.e16. In addition to providing the standard operating system features (such as process management, file management, etc), the TMOS provides the following security features for the TOE:

- Auditing functionality, using the host system's syslog capabilities. (In addition, a concept called "high-speed logging" (HSL) allows TMM instances to send certain log traffic directly to external audit servers.)
- Time stamping, using NTP servers to obtain accurate time stamps and maintain the system clock
- Management functionality, presented to consumers via a dedicated shell providing a command line interface (traffic management shell, "tmsh") that can be reached by administrators via SSH (OpenSSH_5.3p1); and via a web GUI ("Configuration Utility"), a SOAP protocol interface ("iControl API"), or REST interface ("iControl REST API") that can be reached through a network interface via HTTPS. Those management interfaces are implemented in the background by a central management control program daemon (mcpd) that provides configuration information to individual TOE parts and coordinates its persistent storage.
- Authentication functionality is enforced on all administrative interfaces. Administrative interfaces implement an internal password-based repository for authentication of administrative users.
- Cryptographic algorithms provided by OpenSSL (OpenSSL1.0.11-fips 15 Jan 2015).

• Individual daemons introduced by BIG-IP packages, such as the modules implementing the LTM and APM logic.

At the core of BIG-IP is a concept referred to as Traffic Management Microkernel (TMM), representing the data plane of the product when compared to traditional network device architectures. It is implemented by a daemon running with root privileges, performing its own memory management, and having direct access to the network hardware. TMM implements a number of sequential filters both for the "client-side" and "server-side" network interfaces served by BIG-IP. The filters implemented in TMM include a TCP, TLS, compression, and HTTP filter, amongst others. If the hardware provides more than one CPU, TMM runs multi-threaded (one thread per CPU). In this case, disaggregators implemented in hardware or, depending on the underlying appliance, firmware, are responsible for de-multiplexing and multiplexing network traffic for handling by an individual TMM thread. In addition to the actual switch hardware, F5 appliance hardware also contains a High-Speed Bridge (HSB, implemented by means of an FPGA) that performs basic traffic filtering functionality as instructed by TMM.

Additional plug-in filters can be added to this queue by individual product packages. These plug-ins typically have a filter component in TMM, with additional and more complex logic in a counter-part implemented in a Linux-based daemon (module). The plug-in modules relevant to this evaluation shown in Figure 3 include:

- Local Traffic Manager (LTM): authentication of HTTP (based on Apache 2.2.15) traffic and advanced traffic forwarding directives
- Access Policy Manager (APM): TLS-based client connectivity.

A diagram depicting aspects of the TOE's architecture and the boundaries of the TOE are provided in Figure 3.

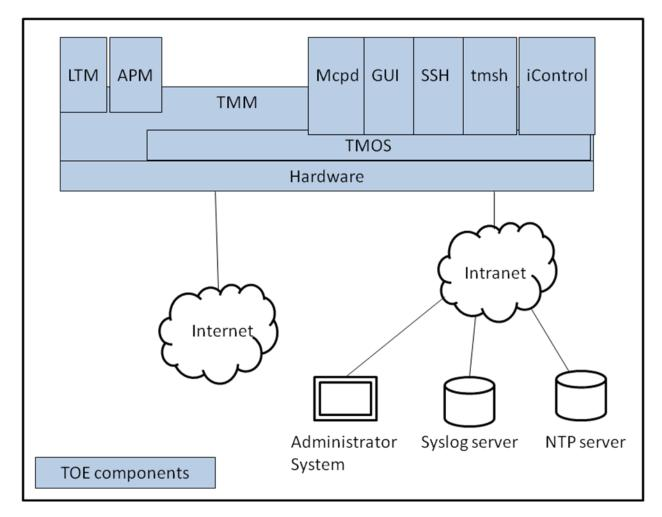


Figure 3: Architectural aspects of BIG-IP

1.6.3 Physical Boundaries

This section lists the hardware and software components of the product and denotes which are in the TOE and which are in the environment.

1.6.3.1 Physical boundaries

The TOE includes the hardware and software components as identified in Section 1.2.

The evaluated configuration of *BIG-IP Version 12.1.3.4 LTM+APM* represents a licensing option with the following F5 modules present and operational.

- Traffic Management Operating System (TMOS),
- Traffic Management Microkernel (TMM),
- Local Traffic Manager (LTM), and
- Access Policy Manager (APM).

The following required components can be found in the operating environment of the TOE on systems other than those hosting the TOE:

- NTP servers
- audit servers.

Client software (e.g., the BIG-IP Client for TLS VPN connections, endpoint inspection software executed on clients) are optional components that are not part of the TOE.

1.6.3.2 Guidance Documentation

Relevant guidance documents for the secure operation of BIG-IP that are part of the TOE are:

- BIG-IP Common Criteria Evaluation Configuration Guide BIG-IP LTM+AFM and BIG-IP LTM+APM Release 12.1.3.4
- K80595439: Common Criteria Certification for BIG-IP 12.1.3.4
- BIG-IP Digital Certificates: Administration
- BIG-IP Local Traffic Manager: Implementations
- BIG-IP Local Traffic Manager: Monitors Reference
- BIG-IP Local Traffic Manager: Profiles Reference
- BIG-IP System: Essentials
- BIG-IP System: SSL Administration
- BIG-IP System: User Account Administration
- BIG-IP Systems: Getting Started Guide
- BIG-IP TMOS: Implementations
- BIG-IP TMOS: Routing Administration
- External Monitoring of BIG-IP Systems: Implementations
- iControl SDK
- iControl REST SDK
- K12042624: Restricting access to the configuration utility using client certificates (12.x 13.x)
- K13092: Overview of securing access the the BIG-IP system
- K13302: Configuring the BIG-IP system to use an SSL chain certificate (11.x 13.x)
- K13454: Configuring SSH host-based authentication on BIP-IP systems (11.x 12.x)
- K14620: Managing SSL Certificates for BIG-IP systems using the Configuration utility
- *K*14783: Overview of the Client SSL profile (11.x 13.x)
- *K14806: Overview of the Server SSL profile (11.x 13.x)*
- K15497: Configuring a secure password policy for the BIG-IP system (11.x 12.x)
- *K*15664: Overview of BIG-IP device certificates (11.x 13.x)
- K42531434: Replacing the Configuration utility's self-signed SSL certificate with a CA-signed SSL certificate
- K5532: Configuring the level of information logged for TMM-specific events
- K7752: Licensing the BIG-IP system
- K80425458: Modifying the list of ciphers and MAC algorithms used by the SSH service on the BIG-IP system or BIG-IQ system
- Platform Guide: 10000 Series
- Platform Guide: i5000/i7000/i10000 Series
- Platform Guide: VIPRION® 2200

- Platform Guide: VIPRION[®] 4400 Series
- Traffic Management Shell (tmsh) Reference

1.6.4 Logical Boundaries

The following security functions provided by the TOE are described in more detail in the subsections below:

- Security Audit
- Cryptographic Support
- Identification and Authentication
- Security Management
- Protection of the TSF
- TOE Access
- Trusted Path/Channels

The following configuration specifics apply to the evaluated configuration of the TOE:

- Appliance mode is licensed. This results in root access to the TOE operating system and bash shell being disabled.
- Certificate validation is performed using CRLs.
- Disabled interfaces:
 - All command shells other than tmsh are disabled. For example, bash and other userserviceable shells are excluded.
 - Management of the TOE via SNMP is disabled.
 - Management of the TOE via the appliance's LCD display is disabled.
 - Remote (i.e., SSH) access to the Lights Out / Always On Management¹ capabilities of the system is disabled.
 - Serial port console (disabled by policy after the initial power on and communications setup of the hardware)
 - SSH client

¹ Lights Out / Always On Management is an add-on module providing a management system for non-security related features not required for operation of the TOE.

1.6.4.1 Security Audit

BIG-IP implements auditing functionality based on standard syslog functionality. This includes the support of remote audit servers for capturing of audit records. Audit records are generated for all security-relevant events, such as the use of configuration interfaces by administrators, the authentication of traffic, and the application of network traffic rules.

While the TOE can store audit records locally for cases when an external log server becomes unavailable, in the evaluated configuration an external log server is used as the primary means of archiving audit records.

In the evaluated configuration, BIG-IP logs a warning to notify the administrator when the local audit storage exceeds a configurable maximum size. Once the configurable maximum size is reached, BIG-IP overwrites the oldest audit records.

1.6.4.2 Cryptographic Support

All cryptographic operations, including algorithms and key generation used by the TOE are provided by the F5 cryptographic module (OpenSSL) within the TMOS.

Various security functions in BIG-IP rely on cryptographic mechanisms for their effective implementation. Trusted paths for the TOE administrator are provided by SSH for the tmsh administrative interface and by TLS for the Configuration utility, iControl API and iControl REST API. For administrative sessions, the TOE always acts as a server. For traffic sessions, the TOE may act as a TLS client or server. Trusted channels between the TOE and external entities, such as a syslog server, are provided by TLS connections.

For TLS sessions, the TOE implements certificate validation using the OpenSSL crypto library.

The TOE utilizes cryptographic algorithms that have been validated using the FIPS-approved and NIST-recommended algorithms.

Cryptographic Algorithm	CAVP Certificate Numbers
AES	#4565, #4566, #4567, #4568, #4569, #4570, #4571, #4572, #4573, #4574,
	#4575, #4576
SHA	#3742, #3743, #3744, #3745, #3746, #3747, #3748, #3749, #3750,
	#3751,#3752, #3753
DRBG	#1512, #1513, #1514, #1515, #1516, #1517, #1518, #1519, #1520,
	#1521,#1522, #1523
HMAC	#3016, #3017, #3018, #3019, #3020, #3021, #3022, #3023, #3024,
	#3025,#3026, #3027
RSA	#2490, #2491, #2492, #2493, #2494, #2495
ECC / ECDSA	#1115, #1116, #1117, #1118, #1119, #1120
KAS ECC CVL	#1247, #1248, #1249, #1250, #1251, #1252

Table 2: Cryptographic Algorithm Certificate Numbers

The underlying hardware platforms of the TOE include a third party proprietary cryptographic acceleration card that is used to provide sufficient entropy to support random number generation (RNG).

In the evaluated configuration, the cryptographic acceleration cards are not used for acceleration or key storage. These capabilities that are present on the accelerator cards are disabled in the evaluated configuration.

1.6.4.2.1 Key Generation

The TOE can generate asymmetric keys using RSA schemes and ECC schemes. The underlying hardware platforms of the TOE include a third party proprietary cryptographic acceleration card that is used to provide sufficient entropy to support RNG. The TOE provides a total of four entropy sources. The TOE can generate keys (and certificates) for a number of uses, including:

- Keypairs for the SSH server functionality
- TLS server and client certificates for the administrative sessions
- Session keys for SSH and TLS sessions

1.6.4.3 Identification and Authentication

1.6.4.3.1 Administrators

The TOE identifies individual administrative users by user name and authenticates them by passwords stored in a local configuration database; the TOE can enforce a password policy based on overall minimum length and number of characters of different types required. BIG-IP obscures passwords entered by users.

Authentication of administrators is enforced at all configuration interfaces, i.e. at the shell (tmsh, via SSH), the Configuration utility (web-based GUI), iControl API, and iControl REST API.

1.6.4.4 Security Management

The TOE allows administrators to configure all relevant aspects of security functionality implemented by the TSF. For this purpose, BIG-IP offers multiple interfaces to administrators:

- Configuration utility The Configuration utility presents a web-based GUI available to administrators via HTTPS that allows administration of most aspects of the TSF.
- traffic management shell (tmsh) tmsh is a shell providing a command line interface that is available via SSH. It allows administration of all aspects of the TSF.
- iControl API The iControl API is a SOAP based protocol interface that allows programmatic access to the TSF configuration via HTTPS.
- iControl REST API The iControl REST API is effectively a front-end to tmsh and is built on the Representational State Transfer (REST), which allows programmatic access to the TSF via HTTPS.

The TOE provides the ability to administer the TOE both locally and remotely using any of the four

administrative interfaces. Local administration is performed via a device directly connected to the management port on the BIG-IP via an Ethernet cable. By default and in the evaluated configuration, remote access to the management interfaces is only made available on the dedicated management network port of a BIG-IP system.

BIG-IP implements a hierarchy of roles that are pre-defined to grant administrators varying degrees of control over the basic configuration of the TOE, and additional roles are introduced for module-specific tasks. These roles can be assigned to users by authorized administrators.

In addition to roles, the TOE allows the definition of partitions. Configuration objects, such as server pools or service profiles, can be assigned to individual partitions, as can administrative users. This allows administrative access of individual administrators to be restricted to configuration objects that belong to the partition that has been assigned to the user.

1.6.4.5 Protection of the TSF

The TOE is designed to protect critical security data, including keys and passwords. In addition, the TOE includes self-tests that monitor continue operation of the TOE to ensure that it is operating correctly. The TOE also provides a mechanism to provide trusted updates to the TOE firmware or software and reliable timestamps in order to support TOE functions, including accurate audit recording.

1.6.4.6 **TOE** access

The TOE implements session inactivity time-outs for Configuration utility and tmsh sessions and displays a warning banner before establishing an interactive session between a human user and the TOE.

1.6.4.7 Trusted Path/Channels

This chapter summarizes the security functionality provided by the TOE in order to protect the confidentiality and integrity of network connections described below.

1.6.4.7.1 Generic network traffic

BIG-IP Version 12.1.3.4 LTM+APM's LTM allows the termination of data plane TLS connections on behalf of internal servers or server pools. External clients can thus connect via TLS to the TOE, which acts as a TLS server and decrypts the traffic and then forwards it to internal servers for processing of the content. It is also possible to (re-) encrypt traffic from the TOE to servers in the organization with TLS, with the TOE acting as a TLS client.

1.6.4.7.2 Administrative traffic

The TOE secures administrative traffic (i.e., administrators connecting to the TOE in order to configure and maintain it) as follows:

- Remote access to the traffic management shell (tmsh) is secured via SSH.
- Remote access to the web-based Configuration utility, iControl REST API, and iControl API is secured via TLS.

1.6.4.7.3 OpenSSH

The TOE SSH implementation is based on OpenSSH Version OpenSSH_5.3p1; however, the TOE OpenSSH configuration sets the implementation via the sshd config as follows:

- Supports two types of authentication, RSA public-key and password-based
- Packets greater than (256*1024) bytes are dropped
- The transport encryption algorithms are limited to AES-CBC-128 and AES-CBC-256
- The transport mechanism is limited to SSH_RSA public key authentication
- The transport data integrity algorithm is limited to HMAC-SHA1 and HMAC-SHA2-256
- The SSH protocol key exchange mechanism is limited to ecdh-sha2-nistp256 and ecdh-sha2-nistp384

1.6.4.7.4 Remote logging

The TOE offers the establishment of TLS sessions with external log hosts in the operational environment for protection of audit records in transfer.

2 Conformance Claims

2.1 CC Conformance Claims

This ST was developed to Common Criteria (CC) for Information Technology Security Evaluation – April 2017 Version 3.1, Revision 5, CCMB-2017-04-001

The ST claims to be:

CC Version 3.1 Part 2 extended

CC Version 3.1 Part 3 conformant

2.2 PP and Package Claims

The ST is claims conformance to the following Protection Profiles:

• collaborative Protection Profile for Network Devices (NDcPP), Version 1.0, 27 February 2015 conformant

The ST is compliant with the following NDcPP technical decision:

NIAP TD	Applicability
0291 – NIT Technical Decision for DH14 and FCS_CKM.1	Not Applicable. The TOE does not include DH group 14.
0290 – NIT Technical Decision for physical interruption of trusted/path channel	Applicable
0289 – NIT Technical Decision for FCS_TLSC_EXT.x.1 Test 5e	Applicable
0281 – NIT Technical Decision for Testing both thresholds for SSH rekey	Applicable
0262 – NIT Technical Decision for TLS server testing – Empty Certificate Authorities list	Not Applicable. The TOE does not include FCS_TLSS_EXT.2.
0257 – NIT Technical Decision for Updating FCS_DTLSC_EXT.x.2/FCS_TLSC_EXT.x.2 Tests 1-4	Applicable
0256 – NIT Technical Decision for Handling of TLS connections with and without mututal authentication	Applicable
0255 – NIT Technical Decision for TLS Server Tests – Issue 3: Verification of application of encryption	Applicable
0235 – NIT Technical Decision adding DH group 14 to the selection in FCS_CKM.2	Not Applicable. The TOE does not include DH group 14.
0228 – NIT Technical Decision for CA certificates - basicConstraints validation	Applicable
0227 – NIT Technical Decision for TOE acting as a TLS Client and RSA key generation	Applicable

NIAP TD	Applicability
0226 – NIT Technical Decision for TLS Encryption Algorithms	Applicable
0225 – NIT Technical Decision for Make CBC cipher suites optional in IPsec	Not Applicable. The TOE does not include IPSEC.
0224 – NIT Technical Decision Making DH Group 14 optional in FCS_IPSEC_EXT.1.11	Not Applicable. The TOE does not include IPSEC.
0223 – NIT Technical Decision for "Expected" vs "unexpected" DNs for IPsec Communications	Not Applicable. The TOE does not include IPSEC.
0201 – NIT Technical Decision for Use of intermediate CA certificates and certificate hierarchy depth	Applicable
0200 – NIT Technical Decision for Password authentication for SSH clients	Not Applicable. The TOE does not include FCS_SSHC_EXT.1.
0199 – NIT Technical Decision for Elliptic Curves for Signatures	Applicable
0195 – NIT Technical Decision Making DH Group 14 optional in FCS_IPSEC_EXT.1.11	Not Applicable. The TOE does not include IPSEC.
0191 – NIT Technical Decision for Using secp521r1 for TLS communication	Not Applicable. The TOE does not include secp521r1.
0189 – NIT Technical Decision for SSH Server Encryption Algorithms	Applicable
0188 – NIT Technical Decision for Optional use of X.509 certificates for digital signatures	Applicable
0187 – NIT Technical Decision for Clarifying FIA_X509_EXT.1 test 1	Applicable
0186 – NIT Technical Decision for Applicability of X.509 certificate testing to IPsec	Not Applicable. The TOE does not include IPSEC.
0185 – NIT Technical Decision for Channel for Secure Update.	Applicable
0184 – NIT Technical Decision for Mandatory use of X.509 certificates	Applicable
0183 – NIT Technical Decision for Use of the Supporting Document	Applicable
0182 – NIT Technical Decision for Handling of X.509 certificates related to ssh-rsa and remote comms.	Applicable
0181 – NIT Technical Decision for Self-testing of integrity of firmware and software.	Applicable
0170 – NIT Technical Decision for SNMPv3 Support	Not Applicable. The TOE does not include SNMPv3 support.
0169 – NIT Technical Decision for Compliance to RFC5759 and RFC5280 for using CRLs	Applicable

NIAP TD	Applicability
0168 – NIT Technical Decision for Mandatory requirement for CSR generation	Applicable
0167 – NIT Technical Decision for Testing SSH 2 ²⁸ packets	Applicable
0165 – NIT Technical Decision for Sending the ServerKeyExchange message when using RSA	Applicable
0164 – NIT Technical Decision for Negative testing for additional ciphers for SSH	Applicable
0160 – NIT Technical Decision for Transport mode and tunnel mode in IPSEC communications	Not Applicable. The TOE does not include IPSEC.
0156 – NIT Technical Decision for SSL/TLS Version Testing in the NDcPP v1.0 and FW cPP v1.0	Applicable
0155 – NIT Technical Decision for TLSS tests using ECDHE in the NDcPP v1.0.	Applicable
0154 – NIT Technical Decision for Versions of TOE Software in the NDcPP v1.0 and FW cPP v1.0	Applicable
0153 – NIT Technical Decision for Auditing of NTP Time Changes in the NDcPP v1.0 and FW cPP v1.0	Applicable
0152 – NIT Technical Decision for Reference identifiers for TLS in the NDcPP v1.0 and FW cPP v1.0	Applicable
0151 – NIT Technical Decision for FCS_TLSS_EXT Testing - Issue 1 in NDcPP v1.0.	Applicable
0150 – NIT Technical Decision for Removal of SSH re-key audit events in the NDcPP v1.0 and FW cPP v1.0	Applicable
0143 – NIT Technical Decision for Failure testing for TLS session establishment in NDcPP and FWcPP	Applicable
0130 – NIT Technical Decision for Requirements for Destruction of Cryptographic Keys	Applicable
0126 – NIT Technical Decision for TLS Mutual Authentication	Applicable
0125 – NIT Technical Decision for Checking validity of peer certificates for HTTPS servers	Applicable
0117 – NIT Technical Decision for FIA_X509_EXT.1.1 Requirement in NDcPP	Applicable
0116 – NIT Technical Decision for a Typo in reference to RSASSA-PKCS1v1_5 in NDcPP and FWcPP	Applicable
0115 – NIT Technical Decision for Transport mode and tunnel mode in IPsec communication in NDcPP and FWcPP	Not Applicable. The TOE does not include IPSEC.
0114 – NIT Technical Decision for Re-Use of FIPS test results in NDcPP and FWcPP	Applicable

NIAP TD	Applicability
0113 – NIT Technical Decision for testing and trusted updates in the NDcPP v1.0 and FW cPP v1.0	Not Applicable. BIG-IP uses digital signatures for update verification.
0112 – NIT Technical Decision for TLS testing in the NDcPP v1.0 and FW cPP v1.0.	Applicable
0111 – NIT Technical Decision for third party libraries and FCS_CKM.1 in NDcPP and FWcPP	Applicable
0096 – NIT Technical Interpretation regarding Virtualization	Applicable
0095 – NIT Technical Interpretations regarding audit, random bit generation, and entropy in NDcPP	Applicable
0094 – NIT Technical Decision for validating a published hash in NDcPP	Applicable
0093 – NIT Technical Decision for FIA_X509_EXT.1.1 Requirement in NDcPP	Applicable
0090 – NIT Technical Decision for FMT_SMF.1.1 Requirement in NDcPP	Applicable

The ST was also evaluated against the individual evaluation activities

• Evaluation Activities for Network Device cPP, Version 1.0, 27 February 2015

2.3 Conformance Rationale

The ST is exactly conformant to the NDcPP.

3 Security Problem Definition

A network device has a network infrastructure role it is designed to provide. In doing so, the network device communicates with other network devices and other network entities (an entity not defined as a network device) over the network. At the same time, it must provide a minimal set of common security functionality expected by all network devices. The security problem to be addressed by a compliant network device is defined as this set of common security functionality that addresses the threats that are common to network devices, as opposed to those that might be targeting the specific functionality of a specific type of network device. The set of common security functionality addresses communication with the network device, both authorized and unauthorized, the ability to perform valid or secure updates, the ability to audit device activity, the ability to securely store and utilize device and administrator credentials and data, and the ability to self-test critical device components for failures.

The TOE is intended to be used either in environments in which, at most, sensitive but unclassified information is processed, or the sensitivity level of information in both the internal and external networks is equivalent.

This security target includes a restatement of the Security Problem Definition (threats, organizational security policies, and assumptions) from NDcPP. The threats, organizational security policies and assumptions are repeated here for the convenience of the reader. Refer to the NDcPP for additional detail.

3.1 Threat Environment

This section describes the threat model for the TOE and identifies the individual threats that are assumed to exist in the operational environment of the TOE. Figure 1 supports the understanding of the attack scenarios discussed here.

The **assets** to be protected by the TOE are:

- Organizational data hosted on remote systems in physical and virtual network segments connected directly or indirectly to the TOE (depicted as "server pools" in Figure 1). (The TOE can be used to protect the assets on those systems from unauthorized exploitation by mediating network traffic from remote users before it reaches the systems or networks hosting those assets.)
- The TSF and TSF data

The **threat agents** having an interest in manipulating the TOE and TSF behavior to gain access to these assets can be categorized as:

- Unauthorized third parties ("attackers", such as malicious remote users, parties, or external IT entities) which are unknown to the TOE and its runtime environment. Attackers are traditionally located outside the organizational environment that the TOE is employed to protect, but may include organizational insiders, too.
- Authorized users of the TOE (i.e., administrators) who try to manipulate configuration data that they are not authorized to access. TOE administrators, as well as administrators of the operational environment, are assumed to be trustworthy, trained and to follow the instructions provided to them with respect to the secure configuration and operation of the systems under their responsibility. Hence, only inadvertent attempts to manipulate the safe operation of the TOE are expected from this community.

The motivation of threat agents is assumed to be commensurate with the assurance level pursued by this evaluation, i.e., the TOE intends to resist penetration by attackers with an Enhanced-Basic attack potential.

3.2 Threats

The threats identified in this section may be addressed by the TOE, TOE environment, or a combination of both. The threat agents are authorized persons/processes, unauthorized persons/processes, or external IT entities not authorized to use the TOE itself. The threats identified assume that the threat agent is a person with a low attack potential who possesses an average expertise, few resources, and low to moderate motivation.

T.UNAUTHORIZED_ADMINISTRATOR_ACCESS

Threat agents may attempt to gain administrator access to the network device by nefarious means such as masquerading as an administrator to the device, masquerading as the device to an administrator, replaying an administrative session (in its entirety, or selected portions), or performing man-in-the-middle attacks, which would provide access to the administrative session, or sessions between network devices. Successfully gaining administrator access allows malicious actions that compromise the security functionality of the device and the network on which it resides.

T.WEAK_CRYPTOGRAPHY

Threat agents may exploit weak cryptographic algorithms or perform a cryptographic exhaust against the key space. Poorly chosen encryption algorithms, modes, and key sizes will allow attackers to compromise the algorithms, or brute force exhaust the key space and give them unauthorized access allowing them to read, manipulate and/or control the traffic with minimal effort.

T.UNTRUSTED_COMMUNICATION_CHANNELS

Threat agents may attempt to target network devices that do not use standardized secure tunneling protocols to protect the critical network traffic. Attackers may take advantage of poorly designed protocols or poor key management to successfully perform man-in-the-middle attacks, replay attacks, etc. Successful attacks will result in loss of confidentiality and integrity of the critical network traffic, and potentially could lead to a compromise of the network device itself.

T.WEAK_AUTHENTICATION_ENDPOINTS

Threat agents may take advantage of secure protocols that use weak methods to authenticate the endpoints - e.g., shared password that is guessable or transported as plaintext. The consequences are the same as a poorly designed protocol, the attacker could masquerade as the administrator or another device, and the attacker could insert themselves into the network stream and perform a man-in-the-middle attack. The result is the critical network traffic is exposed and there could be a loss of confidentiality and integrity, and potentially the network device itself could be compromised.

T.UPDATE_COMPROMISE

Threat agents may attempt to provide a compromised update of the software or firmware which undermines the security functionality of the device. Non-validated updates or updates validated using non-secure or weak cryptography leave the update firmware vulnerable to surreptitious alteration.

T.UNDETECTED_ACTIVITY

Threat agents may attempt to access, change, and/or modify the security functionality of the network device without administrator awareness. This could result in the attacker finding an avenue (e.g., misconfiguration, flaw in the product) to compromise the device and the administrator would have no knowledge that the device has been compromised.

T.SECURITY_FUNCTIONALITY_COMPROMISE

Threat agents may compromise credentials and device data enabling continued access to the network device and its critical data. The compromise of credentials include replacing existing credentials with an attacker's credentials, modifying existing credentials, or obtaining the administrator or device credentials for use by the attacker.

T.PASSWORD_CRACKING

Threat agents may be able to take advantage of weak administrative passwords to gain privileged access to the device. Having privileged access to the device provides the attacker unfettered access to the network traffic, and may allow them to take advantage of any trust relationships with other network devices.

T.SECURITY_FUNCTIONALITY_FAILURE

A component of the network device may fail during start-up or during operations causing a compromise or failure in the security functionality of the network device, leaving the device susceptible to attackers.

3.3 Organisational Security Policies

The TOE environment must include and comply with the following organizational security policies.

P.ACCESS_BANNER

The TOE shall display an initial banner describing restrictions of use, legal agreements, or any other appropriate information to which users consent by accessing the TOE.

3.4 Assumptions

The assumptions are ordered into three categories: personnel assumptions, physical environment assumptions, and operational assumptions.

A.PHYSICAL_PROTECTION

The network device is assumed to be physically protected in its operational environment and not subject to physical attacks that compromise the security and/or interfere with the device's physical interconnections and correct operation. This protection is assumed to be sufficient to protect the device and the data it contains. As a result, the cPP will not include any requirements on physical tamper protection or other physical attack mitigations. The cPP will not expect the product to defend against physical access to the device that allows unauthorized entities to extract data, bypass other controls, or otherwise manipulate the device.

A.LIMITED_FUNCTIONALITY

The device is assumed to provide networking and filtering functionality as its core function and not provide functionality/services that could be deemed as general purpose computing. For example the device should not provide computing platform for general purpose applications (unrelated to networking functionality).

A.NO_THRU_TRAFFIC_PROTECTION

The standard/generic network device does not provide any assurance regarding the protection of traffic that traverses it. The intent is for the network device to protect data that originates on or is destined to the device itself, to include administrative data and audit data. Traffic that is traversing the network device, destined for another network entity, is not covered by the NDcPP. It is assumed that this protection will be covered by cPPs for particular types of network devices (e.g., firewall).

A.TRUSTED_ADMINISTRATOR

The Security Administrator(s) for the network device are assumed to be trusted and to act in the best interest of security for the organization. This includes being appropriately trained, following policy, and adhering to guidance documentation. Administrators are trusted to ensure passwords/credentials have sufficient strength and entropy and to lack malicious intent when administering the device. The network device is not expected to be capable of defending against a malicious administrator that actively works to bypass or compromise the security of the device.

A.REGULAR_UPDATES

The network device firmware and software is assumed to be updated by an administrator on a regular basis in response to the release of product updates due to known vulnerabilities.

A.ADMIN_CREDENTIALS_SECURE

The administrator's credentials (private key) used to access the network device are protected by the platform on which they reside.

4 Security Objectives

This chapter describes the security objectives for the TOE's operating environment (i.e., security objectives addressed by the IT domain or by non-technical or procedural means).

4.1 Security Objectives For The Environment

The security objectives for the environment are listed below.

OE.PHYSICAL

Physical security, commensurate with the value of the TOE and the data it contains, is provided by the environment.

OE.NO_GENERAL_PURPOSE

There are no general-purpose computing capabilities (e.g., compilers or user applications) available on the TOE, other than those services necessary for the operation, administration and support of the TOE.

OE.NO_THRU_TRAFFIC_PROTECTION

The TOE does not provide any protection of traffic that traverses it. It is assumed that protection of this traffic will be covered by other security and assurance measures in the operational environment.

OE.TRUSTED_ADMIN

TOE Administrators are trusted to follow and apply all guidance documentation in a trusted manner.

OE.UPDATES

The TOE firmware and software is updated by an administrator on a regular basis in response to the release of product updates due to known vulnerabilities.

OE.ADMIN_CREDENTIALS_SECURE

The administrator's credentials (private key) used to access the TOE must be protected on any other platform on which they reside.

5 Extended Components Definition

All of the extended components used in this ST are taken from the NDcPP.

TheNDcPP defines the following extended security functional requirements (SFRs). Refer to the NDcPP for the definition of these extended SFRs since they are not redefined in this ST.

Security Audit (FAU)

FAU_STG_EXT.1

FAU_STG_EXT.3

Cryptographic Support (FCS)

FCS_HTTPS_EXT.1

FCS_RBG_EXT.1

FCS_SSHS_EXT.1

FCS_TLSC_EXT.2

FCS_TLSS_EXT.1

Identification and Authentication (FIA)

FIA_PMG_EXT.1

FIA_UIA_EXT.1

FIA_UAU_EXT.2

FIA X509 EXT.1

FIA_X509_EXT.2

FIA_X509_EXT.3

Protection of the TSF (FPT)

FPT_SKP_EXT.1

FPT_APW_EXT.1

FPT_TST_EXT.1

FPT_TUD_EXT.1

TOE Access (FTA)

FTA_SSL_EXT.1

6 Security Requirements

The security requirements that are levied on the TOE are specified in this section of the ST. Each of them are drawn from the NDcPP.

TOE Security	y Functional Requirements	Required	Optional	Selection-
(from CC Part 2)				Based
FAU_GEN.1	Audit Data Generation			
FAU_GEN.2	User Identity Association			
FAU_STG.1	Protected Audit Trail Storage			
FCS_CKM.1	Cryptographic Key Generation			
FCS_CKM.2	Cryptographic Key Establishment			
FCS_CKM.4	Cryptographic Key Destruction			
FCS_COP.1(1)	Cryptographic Operation (AES Data			
	Encryption/Decryption)			
FCS_COP.1(2)	Cryptographic Operation (Signature			
	Generation and Verification)			
FCS_COP.1(3)	Cryptographic Operation (Hash			
	Algorithm)			
FCS_COP.1(4)	Cryptographic Operation (Keyed Hash			
	Algorithm)			
FIA_UAU.7	Protected Authentication Feedback			
FMT_MOF.1(1)/	Management of Security Functions		\checkmark	
AdminAct	Behaviour/AdminAct			
FMT_MOF.1(2)/	Management of Security Functions		\checkmark	
AdminAct	Behaviour/AdminAct			
FMT_MOF.1(1)/	Management of Security Functions			
TrustedUpdate	Behaviour/TrustedUpdate			
FMT_MTD.1	Management of TSF Data		,	
FMT_MTD.1/AdminAct	Management of TSF Data/AdminAct		\checkmark	
FMT_SMF.1	Specification of Management Functions			
FMT_SMR.2	Restrictions on Security Roles			
FPT_STM.1	Reliable Time Stamps			
FTA_SSL.3	TSF-initiated Termination			
FTA_SSL.4	User-initiated Termination			
FTA_TAB.1	Default TOE Access Banners			
FTP_ITC.1	Inter-TSF Trusted Channel	\checkmark		
FTP_TRP.1	Trusted Path	\checkmark		

Extended Security Functional Requirements		Require d	Option al	Selection -Based
FAU_STG_EXT.1	Protected Audit Event Storage			
FAU_STG_EXT.3	Display Warning for Local Storage Space			
FCS_HTTPS_EXT.1	HTTPS Protocol			\checkmark
FCS_RBG_EXT.1	Random Bit Generation	\checkmark		
FCS_SSHS_EXT.1	SSH Server Protocol			
FCS_TLSC_EXT.2[1]-	TLS Client Protocol with authentication			
[2]				
FCS_TLSS_EXT.1[1]-	TLS Server Protocol			
[4]				
FIA_PMG_EXT.1	Password Management			
FIA_UIA_EXT.1	User Identification and Authentication			
FIA_UAU_EXT.2	Password-based Authentication Mechanism			
FIA_X509_EXT.1	X.509 Certificate Validation			
FIA_X509_EXT.2	X.509 Certificate Authentication	\checkmark		
FIA_X509_EXT.3	X.509 Certificate Requests	\checkmark		
FPT_SKP_EXT.1	Protection of TSF Data (for reading of all	\checkmark		
	symmetric keys)			
FPT_APW_EXT.1	Protection of Administrator Passwords	\checkmark		
FPT_TST_EXT.1	TSF Testing	\checkmark		
FPT_TUD_EXT.1	Trusted Update	\checkmark		
FTA_SSL_EXT.1	TSF-initiated Session Locking	\checkmark		

Table 3: Security Functional Requirements

6.1 Conventions

The CC defines four operations on security functional requirements. The conventions below define the conventions used in this ST to identify the operations completed in the PP and the operations completed in this ST by the ST author. Some of the operations completed in this ST by the ST author of selections of assignments relevant to on the PP. All operations completed in the ST are surrounded by square brackets ([operation]).

Assignment made in PP:	indicated with <i>italics text</i>
Selection made in PP:	indicated with underlined text
Refinement made in PP:	additions indicated with bold text
	deletions indicated with strikethrough text
Iteration made in PP:	indicated with typical CC requirement naming followed by iteration number in parenthesis, e.g., (1), (2), (3) and/or by adding a string starting with "/"
[Assignment made in ST]:	indicated with [italics text within brackets]

[Selection made in ST]: indicated with [underlined text within brackets]

[Refinement made in ST]: additions indicated with [bold text within brackets]

deletions indicated with [strikethrough bold text within brackets]

Iteration made in ST: indicated with typical CC requirement naming followed by an iteration number in brackets, e.g., [1], [2], [3].

6.2 Security Functional Requirements

6.2.1 Security Audit (FAU)

6.2.1.1 FAU_GEN.1 Audit Data Generation

FAU_GEN.1.1 The TSF shall be able to generate an audit record of the following auditable events:

a) Start-up and shut-down of the audit functions;

b) All auditable events for the not specified level of audit; and

c) All administrative actions comprising:

- Administrative login and logout (name of user account shall be logged if individual user accounts are required for administrators).
- Security related configuration changes (in addition to the information that a change occurred it shall be logged what has been changed).
- Generating/import of, changing, or deleting of cryptographic keys (in addition to the action itself a unique key name or key reference shall be logged).
- Resetting passwords (name of related user account shall be logged).
- Starting and stopping services (if applicable)
- [no other actions];

d) Specifically defined auditable events listed in [Table 4].

FAU_GEN.1.2 The TSF shall record within each audit record at least the following information:

a) Date and time of the event, type of event, subject identity, and the outcome (success or failure) of the event; and

b) For each audit event type, based on the auditable event definitions of the functional components included in the PP/ST, *information specified in column three of* **[Table 4]**.

Requirement	Auditable Events	Additional Audit Record	
		Contents	
FAU_GEN.1	None.	None.	
FAU_GEN.2	None.	None.	

Requirement	Auditable Events	Additional Audit Record Contents
FAU STG.1	None.	None.
FAU STG EXT.1	None.	None.
FAU_STG_EXT.3	Warning about low storage space for audit events.	None.
FCS CKM.1	None.	None.
FCS CKM.2	None.	None.
FCS CKM.4	None.	None.
FCS COP.1(1)	None.	None.
FCS COP.1(2)	None.	None.
FCS COP.1(3)	None.	None.
FCS COP.1(4)	None.	None.
FCS_HTTPS_EXT.1	Failure to establish a HTTPS Session	Reason for failure.
FCS RBG EXT.1	None.	None.
FCS_SSHS_EXT.1	Failure to establish an SSH Session	Reason for failure.
FCS_TLSC_EXT.2[1]-[2]	Failure to establish a TLS Session	Reason for failure.
FCS_TLSS_EXT.1[1]-[4]	Failure to establish a TLS Session	Reason for failure.
FIA PMG EXT.1	None.	None.
FIA_UIA_EXT.1	All use of identification and authentication mechanism.	Provided user identity, origin of the attempt (e.g., IP address).
FIA_UAU_EXT.2	All use of identification and authentication mechanism.	Origin of the attempt (e.g., IP address).
FIA_UAU.7	None.	None.
FIA_X509_EXT.1	Unsuccessful attempt to validate a certificate	Reason for failure
FIA X509 EXT.2	None	None
FIA X509 EXT.3	None.	None.
FMT_MOF.1(1)/AdminAct	Modification of the behavior of the TSF.	None.
FMT_MOF.1(2)/AdminAct	Starting and stopping of services.	None.
FMT_MOF.1(1)/TrustedUpdate	Any attempt to initiate a manual update	None.
FMT_MTD.1	All management activities of TSF data.	None.
FMT_MTD.1/AdminAct	Modification, deletion, generation/import of cryptographic keys	None.
FMT_SMF.1	None.	None.
FMT_SMR.2	None.	None.
FPT_SKP_EXT.1	None.	None.
FPT_APW_EXT.1	None.	None.
FPT_TST_EXT.1	None.	None.

Requirement	Auditable Events	Additional Audit Record Contents
FPT_TUD_EXT.1	Initiation of update; result of the update attempt (success or failure)	No additional information.
FPT_STM.1	Changes to time.	The old and new values for the time. Origin of the attempt to change time for success and failure (e.g., IP address).
FTA_SSL_EXT.1	Any attempts at unlocking of an interactive session.	None.
FTA_SSL.3	The termination of a remote session by the session locking mechanism.	None.
FTA_SSL.4	The termination of an interactive session.	None.
FTA_TAB.1	None.	None.
FTP_ITC.1	Initiation of the trusted channel. Termination of the trusted channel. Failure of the trusted channel functions	Identification of the initiator and target of failed trusted channels establishment attempt.
FTP_TRP.1	Initiation of the trusted path. Termination of the trusted path. Failure of the trusted path functions.	Identification of the claimed user identity.

 Table 4: Security Functional Requirements and Auditable Events

6.2.1.2 FAU GEN.2 User Identity Association

FAU_GEN.2.1 For audit events resulting from actions of identified users, the TSF shall be able to associate each auditable event with the identity of the user that caused the event.

6.2.1.3 FAU_STG.1 Protected Audit Trail Storage

- **FAU_STG.1.1** The TSF shall protect the stored audit records in the audit trail from unauthorised deletion.
- **FAU_STG.1.2** The TSF shall be able to <u>prevent</u> unauthorised modifications to the stored audit records in the audit trail.

6.2.1.4 FAU_STG_EXT.1 Protected Audit Event Storage

- **FAU_STG_EXT.1.1** The TSF shall be able to transmit the generated audit data to an external IT entity using a trusted channel according to FTP_ITC.1.
- FAU_STG_EXT.1.2 The TSF shall be able to store generated audit data on the TOE itself.

FAU_STG_EXT.1.3 The TSF shall [overwrite previous audit records according to the following rule: [log files are numbered and the oldest log file is deleted]] when the local storage

space for audit data is full.

6.2.1.5 FAU STG EXT.3 Display Warning for Local Storage Space

FAU_STG_EXT.3.1 The TSF shall generate a warning to inform the user before the local space to store audit data is used up and/or the TOE will lose audit data due to insufficient local space.

6.2.2 Cryptographic Operations (FCS)

6.2.2.1 FCS_CKM.1 Cryptographic Key Generation

- FCS_CKM.1.1 The TSF shall generate **asymmetric** cryptographic keys in accordance with a specified cryptographic key generation algorithm: [
 - <u>RSA schemes using cryptographic key sizes of 2048-bit or greater that meet the</u> following: FIPS PUB 186-4, "Digital Signature Standard (DSS)", Appendix B.3;
 - <u>ECC schemes using "NIST curves" [P-256, P-384] that meet the following: FIPS</u> <u>PUB 186-4, "Digital Signature Standard (DSS)", Appendix B.4;</u>

] and specified cryptographic key sizes [assignment: cryptographic key sizes] that meet the following: [assignment: list of standards].

6.2.2.2 FCS_CKM.2 Cryptographic Key Establishment

- **FCS_CKM.2.1** The TSF shall **perform** cryptographic **keys** key establishment in accordance with a specified cryptographic key **distribution** establishment method:
 - <u>RSA-based key establishment schemes that meets the following: NIST Special</u> <u>Publication 800-56B, "Recommendation for Pair-Wise Key Establishment</u> <u>Schemes Using Integer Factorization Cryptography";</u>
 - <u>Elliptic curve-based key establishment schemes that meets the following: NIST</u> <u>Special Publication 800-56A, "Recommendation for Pair-Wise Key</u> <u>Establishment Schemes Using Discrete Logarithm Cryptography";</u>

] that meets the following: [assignment: *list of standards*].

6.2.2.3 FCS_CKM.4 Cryptographic Key Destruction

- FCS_CKM.4.1 The TSF shall destroy cryptographic keys in accordance with a specified cryptographic key destruction method
 - For plaintext keys in volatile storage, the destruction shall be executed by a [single direct overwrite consisting of [zeroes]];
 - For plaintext keys in non-volatile storage, the destruction shall be executed by the invocation of an interface provided by a part of the TSF that [
 - <u>logically addresses the storage location of the key and performs a [single]</u> <u>overwrite consisting of [zeroes]</u>]

that meets the following: No Standard.

6.2.2.4 FCS_COP.1(1) Cryptographic operation (AES Data Encryption/Decryption)

FCS_COP.1.1(1) The TSF shall perform *encryption/decryption* in accordance with a specified cryptographic algorithm *AES used in [CBC, GCM] mode* and cryptographic key sizes [128 bits, 192 bits, 256 bits] that meet the following: *AES as specified in ISO 18033-3, [CBC as specified in ISO 10116, GCM as specified in ISO 19772]*.

6.2.2.5 FCS_COP.1(2) Cryptographic operation (Signature Generation and Verification)

- **FCS_COP.1.1(2)** The TSF shall perform *cryptographic signature services (generation and verification)* in accordance with a specified cryptographic algorithm [
 - <u>RSA Digital Signature Algorithm and cryptographic key sizes (modulus) [2048</u> <u>bits or greater]</u>,
 - <u>Elliptic Curve Digital Signature Algorithm and cryptographic key sizes [256 bits</u> <u>or greater]</u>
 - 1

that meet the following: [

• For RSA schemes: FIPS PUB 186-4, "Digital Signature Standard (DSS)", Section 5.5, using PKCS #1 v2.1 Signature Schemes RSASSA-PSS and/or RSASSA-PKCS1v1_5; ISO/IEC 9796-2, Digital signature scheme 2 or Digital Signature scheme 3,

• For ECDSA schemes: FIPS PUB 186-4, "Digital Signature Standard (DSS)", Section 6 and Appendix D, Implementing "NIST curves" [P-256, P-384]; ISO/IEC 14888-3, Section 6.4

].

6.2.2.6 FCS_COP.1(3) Cryptographic operation (Hash Operation)

FCS_COP.1.1(3) The TSF shall perform *cryptographic hashing services* in accordance with a specified cryptographic algorithm [*SHA-1, SHA-256, SHA-384*] and cryptographic key sizes [assignment: *cryptographic key sizes*] that meet the following: *ISO/IEC 10118-3:2004*.

6.2.2.7 FCS_COP.1(4) Cryptographic operation (Keyed Hash Algorithm)

FCS_COP.1.1(4) The TSF shall perform keyed-hash message authentication in accordance with a specified cryptographic algorithm [HMAC-SHA-1, HMAC-SHA-256, HMAC-SHA-384] and cryptographic key sizes [for SHA-1 the key size is ≥ 160 bits, for SHA-256 the key size is ≥ 256 bits, for SHA-384 the key size is ≥ 384 bits used in HMAC] and message digest sizes [160, 256, 384] bits that meet the following: ISO/IEC 9797-2:2011, Section 7 "MAC Algorithm 2".

6.2.2.8 FCS_HTTPS_EXT.1 HTTPS Protocol

FCS_HTTPS_EXT.1.1 The TSF shall implement the HTTPS protocol that complies with RFC 2818.

FCS_HTTPS_EXT.1.2 The TSF shall implement HTTPS using TLS.

FCS_HTTPS_EXT.1.3 The TSF shall establish the connection only if [[when the TOE is acting as a client] the peer presents a valid certificate during handshake, [or when the TOE is acting as a server] the peer initiates handshake].

6.2.2.9 FCS RBG EXT.1 Random Bit Generation

- FCS_RBG_EXT.1.1 The TSF shall perform all deterministic random bit generation services in accordance with ISO/IEC 18031:2011 using [CTR_DRBG (AES)].
- FCS_RBG_EXT.1.2 The deterministic RBG shall be seeded by at least one entropy source that accumulates entropy from [[two] software-based noise source, [two] hardware-based noise source [for the non-virtualization platforms except 10000 series], [one] hardware-based noise source [for the vcmP guest platforms]] with a minimum of [256 bits] of entropy at least equal to the greatest security strength, according to ISO/IEC 18031:2011 Table C.1 "Security Strength Table for Hash Functions", of the keys and hashes that it will generate.

6.2.2.10 FCS SSHS EXT.1 SSH Server Protocol

- FCS_SSHS_EXT.1.1 The TSF shall implement the SSH protocol that complies with RFCs 4251, 4252, 4253, 4254, and [5656, 6668].
- FCS_SSHS_EXT.1.2 The TSF shall ensure that the SSH protocol implementation supports the following authentication methods as described in RFC 4252: public key-based, password-based.
- FCS_SSHS_EXT.1.3 The TSF shall ensure that, as described in RFC 4253, packets greater than [256*1024] bytes in an SSH transport connection are dropped.
- FCS_SSHS_EXT.1.4 The TSF shall ensure that the SSH transport implementation uses the following encryption algorithms and rejects all other encryption algorithms: [aes128-cbc, aes256-cbc].
- FCS_SSHS_EXT.1.5 The TSF shall ensure that the SSH transport implementation uses [ssh-rsa] and [no other public key algorithms] as its public key algorithm(s) and rejects all other public key algorithms.
- FCS_SSHS_EXT.1.6 The TSF shall ensure that the SSH transport implementation uses [<u>hmac-sha1</u>, <u>hmac-sha2-256</u>] and [<u>no other MAC algorithms</u>] as its MAC algorithm(s) and rejects all other MAC algorithm(s).
- FCS_SSHS_EXT.1.7 The TSF shall ensure that [ecdh-sha2-nistp256] and [ecdh-sha2-nistp384] are the only allowed key exchange methods used for the SSH protocol.
- FCS_SSHS_EXT.1.8 The TSF shall ensure that within SSH connections the same keys are used for a threshold of no longer than one hour, and no more than one gigabyte of transmitted data. After either of the thresholds are reached a rekey needs to be performed.

6.2.2.11 FCS TLSC EXT.2[1] TLS Client Protocol with authentication (TLS 1.1)

FCS_TLSC_EXT.2.1[1] The **[data plane of the]** TSF shall implement [*TLS 1.1 (RFC 4346)*] supporting the following ciphersuites: [

<u>• TLS_RSA_WITH_AES_128_CBC_SHA as defined in RFC 3268</u>
<u>• TLS_RSA_WITH_AES_256_CBC_SHA as defined in RFC 3268</u>
<u>• TLS_ECDHE_RSA_WITH_AES_128_CBC_SHA as defined in RFC 4492</u>
<u>• TLS_ECDHE_ECDSA_WITH_AES_128_CBC_SHA as defined in RFC 4492</u>
<u>• TLS_ECDHE_ECDSA_WITH_AES_128_CBC_SHA as defined in RFC 4492</u>
<u>• TLS_ECDHE_ECDSA_WITH_AES_256_CBC_SHA as defined in RFC 4492</u>
<u>• TLS_ECDHE_ECDSA_WITH_AES_256_CBC_SHA as defined in RFC 4492</u>
<u>• TLS_ECDHE_ECDSA_WITH_AES_256_CBC_SHA as defined in RFC 4492</u>

FCS_TLSC_EXT.2.2[1] The [data plane of the] TSF shall verify that the presented identifier matches the reference identifier according to RFC 6125.

- FCS_TLSC_EXT.2.3[1] The [data plane of the] TSF shall only establish a trusted channel if the peer certificate is valid.
- FCS_TLSC_EXT.2.4[1]
 The [data plane of the] TSF shall present the Supported Elliptic Curves

 Extension in the Client Hello with the following NIST curves: [secp256r1, secp384r1] and no other curves.
- FCS_TLSC_EXT.2.5[1] The [data plane of the] TSF shall support mutual authentication using X.509v3 certificates.

6.2.2.12 FCS TLSC EXT.2[2] TLS Client Protocol with authentication (TLS 1.2)

FCS_TLSC_EXT.2.1[2] The [data plane of the] TSF shall implement [*TLS 1.2 (RFC 5246)*] supporting the following ciphersuites: [

TLS_RSA_WITH_AES_128_CBC_SHA as defined in RFC 3268
TLS_RSA_WITH_AES_256_CBC_SHA as defined in RFC 3268
TLS_ECDHE_RSA_WITH_AES_128_CBC_SHA as defined in RFC 4492
TLS_ECDHE_RSA_WITH_AES_256_CBC_SHA as defined in RFC 4492
TLS_ECDHE_ECDSA_WITH_AES_128_CBC_SHA as defined in RFC 4492
TLS_ECDHE_ECDSA_WITH_AES_256_CBC_SHA as defined in RFC 4492
TLS_RSA_WITH_AES_128_CBC_SHA256 as defined in RFC 4492
TLS_RSA_WITH_AES_256_CBC_SHA256 as defined in RFC 5246
TLS_ECDHE_ECDSA_WITH_AES_128_CBC_SHA256 as defined in RFC 5246
TLS_ECDHE_ECDSA_WITH_AES_128_CBC_SHA256 as defined in RFC 5246
TLS_ECDHE_ECDSA_WITH_AES_128_CBC_SHA256 as defined in RFC 5289
TLS_ECDHE_ECDSA_WITH_AES_256_CBC_SHA384 as defined in RFC 5289
TLS_ECDHE_ECDSA_WITH_AES_128_GCM_SHA256 as defined in RFC

<u>5289</u>
<u>TLS_ECDHE_ECDSA_WITH_AES_256_GCM_SHA384 as defined in RFC</u>
<u>5289</u>
<u>TLS_ECDHE_RSA_WITH_AES_128_GCM_SHA256 as defined in RFC</u>
<u>5289</u>
<u>TLS_ECDHE_RSA_WITH_AES_256_GCM_SHA384 as defined in RFC</u>
<u>5289</u>
<u>1.</u>

- FCS_TLSC_EXT.2.2[2] The [data plane of the] TSF shall verify that the presented identifier matches the reference identifier according to RFC 6125.
- FCS_TLSC_EXT.2.3[2] The [data plane of the] TSF shall only establish a trusted channel if the peer certificate is valid.
- FCS_TLSC_EXT.2.4[2]
 The [data plane of the] TSF shall present the Supported Elliptic Curves

 Extension in the Client Hello with the following NIST curves: [secp256r1, secp384r1] and no other curves.
- FCS_TLSC_EXT.2.5[2] The [data plane of the] TSF shall support mutual authentication using X.509v3 certificates.

6.2.2.13 FCS TLSS EXT.1/1/ TLS Server Protocol (Data Plane Server - TLS 1.1)

- **FCS_TLSS_EXT.1.1[1]** The **[data plane of the]** TSF shall implement [*TLS 1.1 (RFC 4346)*] supporting the following ciphersuites: [
 - o TLS RSA WITH AES 128 CBC SHA as defined in RFC 3268
 - TLS RSA WITH AES 256 CBC SHA as defined in RFC 3268
 - TLS ECDHE RSA WITH AES 128 CBC SHA as defined in RFC 4492
 - TLS_ECDHE_RSA_WITH_AES_256_CBC_SHA as defined in RFC 4492

• TLS ECDHE ECDSA WITH AES 128 CBC SHA as defined in RFC 4492

• TLS ECDHE ECDSA WITH AES 256 CBC SHA as defined in RFC 4492

<u>• no other ciphersuite].</u>

FCS_TLSS_EXT.1.2[1] The [data plane of the] TSF shall deny connections from clients requesting SSL 2.0, SSL 3.0, TLS 1.0, and [*none*].

 FCS_TLSS_EXT.1.3[1]
 The [data plane of the] TSF shall [perform RSA key establishment with key size [2048 bits, 3072 bits]; generate EC Diffie-Hellman parameters over NIST curves [secp256r1 and secp384r1] and no other curves].

6.2.2.14 FCS_TLSS_EXT.1[2] TLS Server Protocol (Data Plane Server - TLS 1.2)

FCS_TLSS_EXT.1.1[2] The **[data plane of the]** TSF shall implement [*TLS 1.2 (RFC 5246)*] supporting the following ciphersuites: [

• TLS RSA WITH AES 128 CBC SHA as defined in RFC 3268 • TLS RSA WITH AES 256 CBC SHA as defined in RFC 3268 • TLS ECDHE RSA WITH AES 128 CBC SHA as defined in RFC 4492 • TLS ECDHE RSA WITH AES 256 CBC SHA as defined in RFC 4492 • TLS ECDHE ECDSA WITH AES 128 CBC SHA as defined in RFC 4492 • TLS ECDHE ECDSA WITH AES 256 CBC SHA as defined in RFC 4492 • TLS RSA WITH AES 128 CBC SHA256 as defined in RFC 5246 • TLS RSA WITH AES 256 CBC SHA256 as defined in RFC 5246 • TLS ECDHE ECDSA WITH AES 128 CBC SHA256 as defined in RFC 5289 • TLS ECDHE ECDSA WITH AES 256 CBC SHA384 as defined in RFC 5289 • TLS ECDHE ECDSA WITH AES 128 GCM SHA256 as defined in RFC 5289 • TLS ECDHE ECDSA WITH AES 256 GCM SHA384 as defined in RFC 5289 • TLS ECDHE RSA WITH AES 128 GCM SHA256 as defined in RFC 5289 • TLS ECDHE RSA WITH AES 256 GCM SHA384 as defined in RFC 5289 \circ no other ciphersuite].

- FCS_TLSS_EXT.1.2[2] The [data plane of the] TSF shall deny connections from clients requesting SSL 2.0, SSL 3.0, TLS 1.0, and [*none*].
- FCS_TLSS_EXT.1.3[2] The [data plane of the] TSF shall [perform RSA key establishment with key size [2048 bits, 3072 bits]; generate EC Diffie-Hellman parameters over NIST curves [secp256r1 and secp384r1] and no other curves].

6.2.2.15 FCS_TLSS_EXT.1[3] TLS Server Protocol (Control Plane Server - TLS 1.1)

FCS_TLSS_EXT.1.1[3] The [control plane of the] TSF shall implement [*TLS 1.1 (RFC 4346)*] supporting the following ciphersuites: [

o TLS_RSA_WITH_AES_128_CBC_SHA as defined in RFC 3268

<u>• TLS_RSA_WITH_AES_256_CBC_SHA as defined in RFC 3268</u>

<u>• TLS_ECDHE_RSA_WITH_AES_128_CBC_SHA as defined in RFC 4492</u>

<u>• TLS_ECDHE_RSA_WITH_AES_256_CBC_SHA as defined in RFC 4492</u>

<u>o no other ciphersuite]</u>.

FCS_TLSS_EXT.1.2[3] The [control plane of the] TSF shall deny connections from clients requesting SSL 2.0, SSL 3.0, TLS 1.0, and [*none*].

FCS_TLSS_EXT.1.3[3] The [control plane of the] TSF shall [perform RSA key establishment with key size [2048 bits, 3072 bits]; generate EC Diffie-Hellman parameters over NIST curves [secp256r1 and secp384r1] and no other curves].

6.2.2.16 FCS_TLSS_EXT.1[4] TLS Server Protocol (Control Plane Server - TLS 1.2)

FCS_TLSS_EXT.1.1[4] The [control plane of the] TSF shall implement [*TLS 1.2 (RFC 5246)*] supporting the following ciphersuites: [

• TLS RSA WITH AES 128 CBC SHA as defined in RFC 3268

o TLS_RSA_WITH_AES_256_CBC_SHA as defined in RFC 3268

<u>• TLS_ECDHE_RSA_WITH_AES_128_CBC_SHA as defined in RFC 4492</u>

o TLS_ECDHE_RSA_WITH_AES_256_CBC_SHA as defined in RFC 4492

o TLS_RSA_WITH_AES_128_CBC_SHA256 as defined in RFC 5246

o TLS_RSA_WITH_AES_256_CBC_SHA256 as defined in RFC 5246

<u>• TLS_ECDHE_RSA_WITH_AES_128_GCM_SHA256 as defined in RFC 5289</u>

• TLS ECDHE RSA WITH AES 256 GCM SHA384 as defined in RFC 5289

o no other ciphersuite].

 FCS_TLSS_EXT.1.2[4]
 The [control plane of the] TSF shall deny connections from clients requesting SSL 2.0, SSL 3.0, TLS 1.0, and [none].

FCS_TLSS_EXT.1.3[4] The [control plane of the] TSF shall [perform RSA key establishment with key size [2048 bits, 3072 bits]; generate EC Diffie-Hellman parameters over NIST curves [secp256r1 and secp384r1] and no other curves].

6.2.3 Identification and Authentication (FIA)

6.2.3.1 FIA_PMG_EXT.1 Password Management

FIA_PMG_EXT.1.1 The TSF shall provide the following password management capabilities for administrative passwords:

b) Minimum password length shall be settable by the Security Administrator, and shall support passwords of 15 characters or greater.

6.2.3.2 FIA_UIA_EXT.1 User Identification and Authentication

FIA_UIA_EXT.1.1 The TSF shall allow the following actions prior to requiring the non-TOE entity to initiate the identification and authentication process:

- Display the warning banner in accordance with FTA_TAB.1;
- [no other actions]
- **FIA_UIA_EXT.1.2** The TSF shall require each administrative user to be successfully identified and authenticated before allowing any other TSF-mediated actions on behalf of that administrative user.

6.2.3.3 FIA UAU EXT.2 Password-based Authentication Mechanism

FIA_UAU_EXT.2.1 The TSF shall provide a local password-based authentication mechanism, [none] to perform administrative user authentication.

6.2.3.4 FIA UAU.7 Protected Authentication Feedback

FIA_UAU.7.1 The TSF shall provide only *obscured feedback* to the administrative user while the authentication is in progress at the local console.

6.2.3.5 FIA_X509_EXT.1 X.509 Certificate Validation

FIA_X509_EXT.1.1 The TSF shall validate certificates in accordance with the following rules:

- RFC 5280 certificate validation and certificate path validation.
- The certificate path must terminate with a trusted CA certificate.

• The TSF shall validate a certificate path by ensuring the presence of the basicConstraints extension and that the CA flag is set to TRUE for all CA certificates.

• The TSF shall validate the revocation status of the certificate using [a Certificate Revocation list (CRL) as specified in RFC 5759 Section 5].

• The TSF shall validate the extendedKeyUsage field according to the following rules:

• Certificates used for trusted updates and executable code integrity verification shall have the Code Signing purpose (id-kp 3 with OID 1.3.6.1.5.5.7.3.3) in the extendedKeyUsage field.

• Server certificates presented for TLS shall have the Server Authentication purpose (id-kp 1 with OID 1.3.6.1.5.5.7.3.1) in the extendedKeyUsage field.

• Client certificates presented for TLS shall have the Client Authentication purpose (id-kp 2 with OID 1.3.6.1.5.5.7.3.2) in the extendedKeyUsage field.

• OCSP certificates presented for OCSP responses shall have the OCSP Signing purpose (id-kp 9 with OID 1.3.6.1.5.5.7.3.9) in the extendedKeyUsage field.

FIA_X509_EXT.1.2 The TSF shall only treat a certificate as a CA certificate if the basicConstraints extension is present and the CA flag is set to TRUE.

6.2.3.6 FIA_X509_EXT.2 X.509 Certificate Authentication

- **FIA_X509_EXT.2.1** The TSF shall use X.509v3 certificates as defined by RFC 5280 to support authentication for [<u>TLS, HTTPS</u>], and [<u>no additional uses</u>].
- **FIA_X509_EXT.2.2** When the TSF cannot establish a connection to determine the validity of a certificate, the TSF shall [allow the administrator to choose whether to accept the certificate in these cases].

6.2.3.7 FIA_X509_EXT.3 X.509 Certificate Requests

- FIA_X509_EXT.3.1 The TSF shall generate a Certificate Request Message as specified by RFC 2986 and be able to provide the following information in the request: public key and [Common Name, Organization, Organizational Unit, Country, Locality, State / Province, Country, E-mail Address, Subject Alternative Name].
- FIA_X509_EXT.3.2 The TSF shall validate the chain of certificates from the Root CA upon receiving the CA Certificate Response.

6.2.4 Security Management (FMT)

6.2.4.1 FMT MOF.1(1)/AdminAct Management of security functions behavior

FMT_MOF.1.1(1)/AdminAct The TSF shall restrict the ability to <u>modify the behavior of</u> the functions *TOE Security Functions* to *Security Administrators*.

6.2.4.2 FMT_MOF.1(2)/ AdminAct Management of security functions behavior

FMT_MOF.1.1(2)/AdminAct The TSF shall restrict the ability to <u>enable</u>, <u>disable</u> the functions *services* to *Security Administrators*.

6.2.4.3 FMT_MOF.1(1)/TrustedUpdate Management of security functions behavior

FMT_MOF.1.1(1)/TrustedUpdate The TSF shall restrict the ability to <u>enable</u> the functions *to perform manual update* to *Security Administrators*.

6.2.4.4 FMT_MTD.1 Management of TSF Data

FMT_MTD.1.1 The TSF shall restrict the ability to *manage* the *TSF data* to *Security Administrators*.

6.2.4.5 FMT_MTD.1/AdminAct Management of TSF Data

FMT_MTD.1.1/AdminAct The TSF shall restrict the ability to <u>modify</u>, <u>delete</u>, <u>generate/import</u> the *cryptographic keys* to *Security Administrators*.

6.2.4.6 FMT_SMF.1 Specification of Management Functions

FMT_SMF.1.1 The TSF shall be capable of performing the following management functions:

- Ability to administer the TOE locally and remotely;
- Ability to configure the access banner;

• Ability to configure the session inactivity time before session termination or locking;

• *Ability to update the TOE, and to verify the updates using* [digital signature] capability prior to installing those updates;

•[

Ability to configure audit behavior;

o Ability to configure the cryptographic functionality.]

6.2.4.7 FMT_SMR.2 Restrictions on security roles

FMT_SMR.2.1 The TSF shall maintain the roles:

• Security Administrator.

- **FMT_SMR.2.2** The TSF shall be able to associate users with roles.
- FMT_SMR.2.3 The TSF shall ensure that the conditions
 - The Security Administrator role shall be able to administer the TOE locally;
 - *The Security Administrator role shall be able to administer the TOE remotely* are satisfied.

6.2.5 Protection of TSF (FPT)

6.2.5.1 FPT_APW_EXT.1 Protection of Administrator Passwords

FPT_APW_EXT.1.1 The TSF shall store passwords in non-plaintext form.

FPT_APW_EXT.1.2 The TSF shall prevent the reading of plaintext passwords.

6.2.5.2 FPT SKP EXT.1 Protection of TSF Data (for reading of all symmetric keys)

FPT_SKP_EXT.1.1 The TSF shall prevent reading of all pre-shared keys, symmetric keys, and private keys.

6.2.5.3 FPT_TST_EXT.1(1) TSF Testing (Extended)/power-on

FPT_TST_EXT.1.1 (1) The TSF shall run a suite of the following self-tests [during initial start-up (on power on), at the conditions reboot] to demonstrate the correct operation of the TSF: [BIOS Power On at power on only, OpenSSL integrity at power on and reboot, software integrity at power on and reboot, , cryptographic algorithm at power on and reboot].

6.2.5.4 FPT_TST_EXT.1(2) TSF Testing (Extended)/on demand

FPT_TST_EXT.1.1 (2) The TSF shall run a suite of the following self-tests [at the request of the authorised user] to demonstrate the correct operation of the TSF: [software integrity].

6.2.5.5 FPT_TUD_EXT.1 Trusted Update

- **FPT_TUD_EXT.1.1** The TSF shall provide *Security Administrators* the ability to query the currently executing version of the TOE firmware/software and [the most recently installed version of the TOE firmware/software].
- **FPT_TUD_EXT.1.2** The TSF shall provide *Security Administrators* the ability to manually initiate updates to TOE firmware/software and [no other update mechanism].
- **FPT_TUD_EXT.1.3** The TSF shall provide means to authenticate firmware/software updates to the TOE using a [digital signature mechanism] prior to installing those updates.

6.2.5.6 FPT STM.1 Reliable Time Stamps

FPT_STM.1.1 The TSF shall be able to provide reliable time stamps.

6.2.6 TOE Access (FTA)

6.2.6.1 FTA_SSL_EXT.1 TSF-initiated Session Locking

FTA_SSL_EXT.1.1 The TSF shall, for local interactive sessions, [terminate the session] after a Security Administrator-specified time period of inactivity.

6.2.6.2 FTA_SSL.3 TSF-initiated Termination

FTA_SSL.3.1 Refinement: The TSF shall terminate **a remote** interactive session after a *Security Administrator-configurable time interval of session inactivity.*

6.2.6.3 FTA_SSL.4 User-initiated Termination

FTA_SSL.4.1 Refinement: The TSF shall allow **Administrator**-initiated termination of the **Administrator**'s own interactive session.

6.2.6.4 FTA_TAB.1 Default TOE Access Banners

FTA_TAB.1.1 Refinement: Before establishing **an administrative user** session the TSF shall display **a Security Administrator-specified** advisory **notice and consent** warning message regarding use of the TOE.

6.2.7 Trusted path/channels (FTP)

6.2.7.1 FTP ITC.1 Inter-TSF trusted channel (Refined)

FTP_ITC.1.1 The TSF shall be **capable of using** [<u>TLS</u>] **to** provide a trusted communication channel between itself and **authorized IT entities supporting the following**

capabilities: audit server, [*no other capabilities*] that is logically distinct from other communication channels and provides assured identification of its end points and protection of the channel data from disclosure and detection of modification of the channel data.

- **FTP_ITC.1.2** The TSF shall permit <u>the TSF</u>, or the authorized IT entities to initiate communication via the trusted channel.
- **FTP_ITC.1.3** The TSF shall initiate communication via the trusted channel for [*transmission of syslog records to syslog audit servers*,].

6.2.7.2 FTP_TRP.1 Trusted Path (Refinement)

- FTP_TRP.1.1The TSF shall be capable of using [SSH, TLS, HTTPS] to provide a communication
path between itself and <u>authorized remote administrators</u> users that is logically
distinct from other communication paths and provides assured identification of its
end points and protection of the communicated data from <u>disclosure and provides</u>
detection of modification of the channel data.
- **FTP_TRP.1.2** The TSF shall permit <u>remote administrators</u> to initiate communication via the trusted path.
- **FTP_TRP.1.3** The TSF shall require the use of the trusted path for *initial administrator authentication and all remote administration actions*.

6.3 TOE Security Assurance Requirements

The security assurance requirements (SARs) provide grounds for confidence that the TOE meets its security objectives (for example, configuration management, testing, and vulnerability assessment). The table below identifies the security assurance requirements drawn from CC Part 3: Security Assurance Requirements that are required by the NDcPP.

Assurance Class Assurance Component ID		Assurance Component Name
ADV: Development	ADV_FSP.1	Basic functional specification
AGD: Guidance	AGD_OPE.1	Operational user guidance
documents	AGD_PRE.1	Preparative procedures
	ALC_CMC.1	Labeling of the TOE
ALC: Life-cycle support	ALC_CMS.1	TOE CM coverage
	ASE_CCL.1	Conformance claims
ASE: Security Target	ASE_ECD.1	Extended components definition
evaluation	ASE_INT.1	ST introduction
	ASE_OBJ.1	Security objectives for the operational environment

Assurance Class Assurance Component		Assurance Component Name
	ASE_REQ.1	Stated security requirements
	ASE_SPD.1	Security problem definition
ASE_TSS.1		TOE summary specification
ATE: Tests	ATE_IND.1	Independent testing – sample
AVA: Vulnerability assessment	AVA_VAN.1	Vulnerability survey

Table 5: Security Assurance Requirements

In addition, the TOE will provide the evidence necessary for the evaluators to perform the evaluation activities defined in the Evaluation Activities for Network Device cPP document.

6.4 Security Requirements Rationale

This Security Target makes no modifications or additions to the NDcPP security problem definition, security objectives, or security assurance requirements. The security functionality requirements claimed in this ST include all of the required SFRs from the NDcPP, selected optional SFRs from the NDcPP, and the mandatory selection-based SFRs from the NDcPP. There are no additional SFRs or SARS included in this ST. Operations performed on the SFRs comply the corresponding Application Notes in the NDcPP.

6.4.1 Security Functional Requirement Dependencies

All of the security functional requirements claimed in this Security Target are taken directly from the NDcPP version 1.0, and all operations on the SFRs have been completed correctly. Therefore, the dependency rationale used by the NDcPP version 1.0 is considered applicable and acceptable since the NDcPP has been validated and approved.

7 TOE Summary Specification

This section presents a description of how the TOE SFRs are satisfied.

7.1 Security Audit

BIG-IP uses syslog functionality to generate audit records, including the start-up and shut-down of the audit functions themselves.

BIG-IP systems generate different log types that capture different types of audit records. This audit records includes:

- audit events events related to the security and administrative functionality implemented by the TOE; this type of audit log captures most of the events specified in this ST
- system events events related to the TOE operating system as well as status of TOE components, such as the syslog-ng daemon
- packet filter events events related to packet filtering applied by the TOE
- local traffic events events related to network traffic handled by the system, including some events related to packet filtering

The TOE provides the ability to configure syslog levels per daemon that generates the respective audit records. The Configuration utility GUI and tmsh provide interfaces to set those log levels.

Depending upon the exact audit record, the outcome is included in the description and / or the status code.

Table 6 shows the information included in the different types of audit logs.

Log content		Log type				
		System	Packet Filter	Local Traffic	Audit (mcp)	Audit (other)
Description	The description of the event that caused the system to log the message.	х	Х	Х	Х	Х
Event	A description of the configuration change that caused the system to log the message.				Х	
Host name	The host name of the system that logged the event message.	Х	Х	Х		Х
Service	The service that generated the event.	Х	Х	Х		Х
Session ID	The ID associated with the user session.					

Log content		Log type				
		System	Packet Filter	Local Traffic	Audit (mcp)	Audit (other)
Status code	The status code associated with the event.		Х		Х	
Timestamp	The time and date that the system logged the event message.	Х	Х	Х	Х	Х
Transaction ID	The identification number of the configuration change initiated by another recorded event. This number can be used to trace back to the initiating audit entry and the associated user name.				Х	
User Name	The name of the user who made the configuration change				Х	Х

Table 6: Audit Logs and Their Content

The TOE includes within each audit record the information required by FAU_GEN.1.2 and specified in Table 4. For changes to time (FPT_STM.1), the TOE records the origin of the change attempt as ntpd when the time is changed by NTP itself and the username when the change is attempted by an administrator.

This functionality implements FAU_GEN.1 and FAU_GEN.2.

BIG-IP supports (and the evaluated configuration mandates) logging to external syslog hosts. Audit records in transit to the remote host are protected by TLS channels.

The syslog mechanism provided by the underlying Linux system (which is the operating system of the TOE) is used for the creation and forwarding of audit records. In the evaluated configuration, all audit records are sent to both local and remote storage automatically. The audit records are sent to the remote storage immediately. In addition, BIG-IP implements a high-speed logging mechanism for data traffic (logging packet filter events and local traffic events) in TMM that is compatible with syslog. The TOE supports TLS channels to audit servers for the protection of audit records sent from the TOE to an external audit server.

For the case that the remote syslog host becomes unavailable, audit records are stored locally in syslog files managed, and protected against unauthorized access, by using file permission bits in the underlying Linux host. The TOE will attempt to periodically reestablish the connection with the remote syslog host indefinitely. The TOE retries within seconds of each connection failure. The TOE implements a buffer to store audit records collected during the period of time when the remote syslog host is unavailable. If the connection is reestablished before the buffers overflow, no audit records are lost. If the connection is reestablished after the buffers overflow, audit records are lost. Locally stored audit records are also available for review through the administrative interfaces of the TOE. Only users in the Administrator role can modify those records. The TOE does not support deletion of audit records by authorized users.

BIG-IP logs a warning if the local space for syslog files on the box exceeds a configurable maximum size. The TOE implements a local syslog file rotation scheme that numbers the locally archived syslog files. The TOE will delete the oldest syslog file once the maximum size for local syslog file space is exceeded. A cron job runs every two minutes to check the audit trail storage partition in order to accomplish this.

The evaluated configuration requires allocation of 7 GB of audit storage, and a warning to be logged when 90 % of the storage space are exhausted. The administrator receives the warnings when reviewing the log files as instructed the CC guidance document.

This functionality implements FAU_STG.1, FAU_STG_EXT.1, and FAU_STG_EXT.3.

7.2 Cryptographic Support

The TOE utilitizes cryptographic algorithms that have been validated using the FIPS-approved and NIST-recommended algorithms. Refer to Table 7: SFR Mapping to CAVS Certificate Numbers for additional detail.

Higher-level protocol stacks can use the F5 cryptographic module (OpenSSL) in order to implement trusted traffic communications:

- Management GUI (browser client to TOE)
- SSH session for tmsh (SSH client to SSH server on TOE)
- Remote logging via syslog (TOE to syslog server)

The TLS stack in TMM uses the host-provided library to implement the remaining, traffic-related TLS functionality use cases described above (also referred to as "traffic TLS").

Replay detection (and rejection) is inherent to the protocols used by BIG-IP to establish communications of a trusted nature, i.e. TLS/HTTPS and SSH.

SFR	Cryptographic Algorithm	CAVS Certificate Numbers
FCS_COP.1(1)	AES (128 bits, 192 bits, 256 bits)	#4565, #4566, #4567, #4568, #4569, #4570, #4571, #4572, #4573, #4574, #4575, #4576
FCS_COP.1(3)	SHA-1, SHA-256, SHA-384	#3742, #3743, #3744, #3745, #3746, #3747, #3748, #3749, #3750, #3751,#3752, #3753
FCS_RBG_EXT.1	DRBG (256 bits)	#1512, #1513, #1514, #1515, #1516, #1517, #1518, #1519, #1520, #1521,#1522, #1523
FCS_COP.1(4)	HMAC-SHA-1, HMAC-SHA-256, HMAC-SHA-384	#3016, #3017, #3018, #3019, #3020, #3021, #3022, #3023, #3024, #3025,#3026, #3027
FCS_CKM.1	RSA (2048 bits, 3072 bits)	#2490, #2491, #2492, #2493, #2494, #2495
FCS_CKM.2 FCS_COP.1(2)	ECC / ECDSA (curves P-256, P-384)	#1115, #1116, #1117, #1118, #1119, #1120
FCS_CKM.2	KAS ECC CVL (curves P-256, P-384)	#1247, #1248, #1249, #1250, #1251, #1252

 Table 7: SFR Mapping to CAVS Certificate Numbers

7.2.1 Key Generation and Establishment

The session keys are generated upon the request of an administrator by a Key Generator process that invokes the OpenSSL library on the Linux host.

The TOE generates asymmetric cryptographic keys that are compliant with FIPS PUB 186-4 and meet the	
following:	

Key Generation Scheme	Key Establishment Scheme	Key sizes / NIST curves	Usage
RSA	RSA NIST SP 800-56B	Key sizes: 2048, 3072	TLS certificate TLS ephemeral session keys
			SSH key pair
			The TLS static keys are created once, imported to the TOE, and stored on disk until the Administrator creates a new key. The SSH key pair is crated on first boot.
			The TOE can act as a receiver or both sender and receiver depending upon the deployment.
			When acting as a receiver, decryption errors are handled in a side channel resistant method and reported as MAC errors.
ECC	ECC NIST SP 800-56A	NIST curves: P-256, P-384	For ECDHE and ECDSA in TLS. The TOE can act as a receiver or both sender and receiver depending upon the deployment.

Table 8: Key generation in the TOE

The TOE also generates TLS session keys and SSH session keys.

The TOE offers administrative interfaces for creating a private key and certificate signing request (CSR). See Section 7.3.2 for more information on CSRs.

This implements FCS_CKM.1 and FCS_CKM.2.

7.2.2 Zeroization of Critical Security Parameters

"Cryptographic Critical Security Parameters" are defined in FIPS 140-2 as "security-related information (e.g., secret and private cryptographic keys, and authentication data such as passwords and PINs) whose disclosure or modification can compromise the security of a cryptographic module." Only the TLS and SSH session keys are stored in plaintext form. The rest of the keys are stored in encrypted format.

Note: The acceleration cards are used to provide sufficient entropy only. In the evaluated configuration, the cryptographic acceleration cards are not used for acceleration or key storage so zeroization on the acceleration cards is not described.

The following table discusses how the F5 cryptographic module (i.e. OpenSSL used by both data plane and control plane) zeroize critical security parameters that are not needed for operation of the TSF anymore. OPEN_SSL_cleanse() is used to zeroize data, and this routine has been updated to overwrite with zeros, not with pseudo-random data. This also includes key material used by the TSF that is stored outside of the F5 cryptographic module. Keys in volatile and non-volatile storage are destroyed by performing a single overwrite consisting of zeroes.

Application	Key type	Storage Location	Zeroized when?	Description
Key generation	seeds, prime numbers	Stack/heap	After each key has been generated.	These are zeroized in OpenSSL by calling OPENSSL_cleanse(), which overwrites the memory upon release
TLS	Session keys	Stack/heap	After session has ended	The TLS session keys are created within OpenSSL during session initiation.
				These are zeroized in OpenSSL by calling OPENSSL_cleanse(), which overwrites the memory upon release
TLS	private keys in TLS certificates	On the disk	Upon deletion by administrator.	Private keys are zeroized when they are deleted by the administrator. Zeroization is done by overwriting the file once with zeroes and deleting the file.
SSH	Session keys	Stack/heap	After session has ended	The SSH session keys are created within OpenSSL during session initiation.
				These are zeroized in OpenSSL by calling OPENSSL_cleanse(), which overwrites the memory upon release
SSH	SSH keys	On the disk	Upon deletion by administrator.	SSH keys are zeroized when using the key-swap utility. Zeroization is done by overwriting the file once with zeroes and deleting the file.

Table 9: Zeroization of Critical Security Parameters

This implements FCS_CKM.4.

7.2.3 Cryptographic operations in the TOE

The following table summarizes the implementation of cryptographic operations in the TOE:

Algorithm Key length (b)	ts) Purpose	Reference	SFR	
--------------------------	-------------	-----------	-----	--

Algorithm	Key length (bits)	Purpose	Reference	SFR
AES (CBC, GCM modes)	128 192	payload encryption	AES as specified by ISO 18033-3	FCS_COP.1(1)
	256		CBC as specified in ISO 10116	
			GCM as specified in ISO 19772	
RSA	Modulus of 2048 or greater	certificate-based authentication, key exchange	FIPS PUB 186-4 Section 5.5 using RSASSA- PKCS1v1_5, ISO/IEC 9796-2	FCS_COP.1(2)
ECDSA	256 bits or greater NIST curves: P-256,	certificate-based authentication, key exchange	FIPS PUB 186-4 Section 6 and Appendix D	FCS_COP.1(2)
	P-384, and no other		ISO/IEC 14888-3 Section 6.4	
SHA-1 SHA-256 SHA-384	none	certificate-based authentication / digital signature verification	ISO/IEC 10118- 3:2004	FCS_COP.1(3)
HMAC-SHA-1	Key sizes: \geq 160 bits	message	ISO/IEC 9797-	FCS_COP.1(4)
	Hash Function: SHA-1	integrity	2:2011, Section 7	
	Message digest sizes: 160 bits			
	Block size: 512 bits			
	Output MAC length: 160 bits			
HMAC-SHA-	Key sizes: ≥ 256 bits	message	ISO/IEC 9797-	FCS_COP.1(4)
256	Hash Function: SHA-256	integrity	2:2011, Section 7	
	Message digest sizes: 256 bits			
	Block size: 512 bits			
	Output MAC length: 256 bits			

Algorithm	Key length (bits)	Purpose	Reference	SFR
HMAC-SHA- 384	Key sizes: ≥ 384 bits Hash Function: SHA-384 Message digest sizes: 384 bits Block size: 1024 bits Output MAC length: 384 bits	message integrity	ISO/IEC 9797- 2:2011, Section 7	FCS_COP.1(4)
Random Bit Generation	none	key generation	ISO/IEC 18031:2011 using CTR DRBG (AES)	FCS_RBG_EXT.1

Table 10: Cryptographic primitives in the TOE

7.2.4 Random Number Generation

The TOE transfers one or more random bit-streams from the defined entropy sources to the Linux operating system's entropy pool. The entropy pool is used as a seed source for a digital random number generator (DRNG) via the /dev/random and /dev/urandom special file interfaces. The bit-stream will be transferred as necessary during system operation. The defined sources will be specific to the hardware available on each platform but will include one or more of the following: the jitterentropy-engine, Cavium Nitrox III hardware, Intel QAT hardware, and the Intel rdrand instruction.

The random bit stream from the entropy source will be fed to the Linux DRNG on demand, such that if the entropy in the Linux DRNG runs low (and thus the threshold that causes /dev/random to block will reached soon), fresh entropy is inserted and the entropy estimate in the Linux RNG is increased. This will attempt to ensure that sufficient entropy is available in the Linux DRNG to avoid blocking applications that read from /dev/random, or will release any applications that have become blocked. Since the /dev/urandom interface also draws from the Linux kernel entropy pool input of the random bit stream will also ensure that /dev/urandom is initialized and reseeded. The increase in the entropy estimate caused by the transfer of the random bit stream is not equal to the number of bits transferred, rather it scaled by a factor which is dependent on the entropy source.

This implements FCS_RBG_EXT.1.

7.2.5 SSH

The TOE implements a SSH v2 server and a SSH v2 client. The SSH client is not used for communication with trusted external IT entities and will be disabled in the TOE. Administrators can connect to the TOE remotely using SSH via a dedicated network interface. Administrators are authenticated locally by user name and password; remote authentication (via LDAP or AD) is not supported by the TOE.

The SSH implementation is compliant with RFCs <u>4251</u>, <u>4252</u>, <u>4253</u>, <u>4254</u>, <u>5656</u>, <u>6668</u>.

SSH connections to the TOE's command line interface are protected using SSH version 2, using transport encryption algorithm AES CBC mode with 128 and 256 bit-sizes keys, transport data integrity protection

hashing algorithm HMAC-SHA1 and HMAC-SHA2-256, and public key authentication algorithm sshrsa. The SSH implementation monitors packet size on all channels and limits packet size as suggested in <u>RFC 4253</u> Section 6.1; the maximum packet size is (256*1024) bytes with larger packets being silently dropped. Additionally, the SSH implementation has hard-coded ecdh-sha2-nistp256 and ecdh-sha2nistp384 key exchange; diffie-hellman-group1-sha1 key exchange is intentionally disabled.

The SSH connection session key will be renegotiated after either of two thresholds has been reached. SSH connection session keys will be renegotiated after one hour of use. In addition, the SSH connection session key will be renegotiated after an administrator-configured maximum amount of data, the RekeyLimit, is transmitted over the connection. The administrative guidance will instruct the user to not set the RekeyLimit to a value greater that 1 GB.

This functionality implements FCS_SSHS_EXT.1.

7.2.6 TLS Protocol

The TOE implements both the TLS server and TLS client protocol.

Administrators remotely connect to the TOE via an HTTPS server implementing TLS over a dedicated network interface used to administer the TOE. Administrators are authenticated locally by user name and password; remote authentication (via LDAP or AD) is not supported by the TOE. Administrator sessions that use the web-based Configuration utility, SOAP protocol (iControl API), or the REST API (iControl REST API) are protected by TLS. TLS sessions are limited to TLS versions 1.2 and 1.1, using the cipher suites identified in Table 11. The TLS server implementation in the TOE will deny SSL 1.0, SSL 2.0, SSL 3.0, and TLS 1.0 session requests.

The TOE implementation of TLS client is capable of presenting a certificate to a TLS server for TLS mutual authentication. The TLS client implemented by the TOE is used to communicate with the external audit server.

Cipher	Data Plane Client	Data Plane Server	Control Plane Server
TLS_RSA_WITH_AES_128_CBC_SHA	TLS v1.1	TLS v1.1	TLS v1.1
	TLS v1.2	TLS v1.2	TLS v1.2
TLS_RSA_WITH_AES_256_CBC_SHA	TLS v1.1	TLS v1.1	TLS v1.1
	TLS v1.2	TLS v1.2	TLS v1.2
TLS_ECDHE_RSA_WITH_AES_128_CBC_SHA	TLS v1.1	TLS v1.1	TLS v1.1
	TLS v1.2	TLS v1.2	TLS v1.2
TLS_ECDHE_RSA_WITH_AES_256_CBC_SHA	TLS v1.1	TLS v1.1	TLS v1.1
	TLS v1.2	TLS v1.2	TLS v1.2

The following table summarizes the cipher suites supported by the evaluated configuration for TLS connections. All other proposed cipher suites are rejected.

Cipher	Data Plane Client	Data Plane Server	Control Plane Server
TLS_ECDHE_ECDSA_WITH_AES_128_CBC_SHA	TLS v1.1	TLS v1.1	N/A
	TLS v1.2	TLS v1.2	
TLS_ECDHE_ECDSA_WITH_AES_256_CBC_SHA	TLS v1.1	TLS v1.1	N/A
	TLS v1.2	TLS v1.2	
TLS_RSA_WITH_AES_128_CBC_SHA256	TLS v1.2	TLS v1.2	TLS v1.2
TLS_RSA_WITH_AES_256_CBC_SHA256	TLS v1.2	TLS v1.2	TLS v1.2
TLS_ECDHE_ECDSA_WITH_AES_128_CBC_SHA256	TLS v1.2	TLS v1.2	N/A
TLS_ECDHE_ECDSA_WITH_AES_256_CBC_SHA384	TLS v1.2	TLS v1.2	N/A
TLS_ECDHE_ECDSA_WITH_AES_128_GCM_SHA256	TLS v1.2	TLS v1.2	N/A
TLS_ECDHE_ECDSA_WITH_AES_256_GCM_SHA384	TLS v1.2	TLS v1.2	N/A
TLS_ECDHE_RSA_WITH_AES_128_GCM_SHA256	TLS v1.2	TLS v1.2	TLS v1.2
TLS_ECDHE_RSA_WITH_AES_256_GCM_SHA384	TLS v1.2	TLS v1.2	TLS v1.2

Table 11: Cipher suites

When acting as a TLS server, BIG-IP does not operate on or process reference identifier fields in the BIG-IP certificate. It's up to an Administrator to load the desired X.509 certificate and up to TLS clients to verify it.

The BIG-IP TLS server only checks the Common Name (CN) and DNS name in SAN when BIG-IP performs client authentication. For BIG-IP acting as TLS client, the TOE checks Common Name (CN) and DNS name. The BIG-IP TLS client supports ECDH in the Client Hello by default. This can optionally be disabled by removing the corresponding cipher suites, although individual curves cannot be configured. The DN or SAN in the certificate is compared by requiring an exact match.

Use of wildcards for reference identifiers constructed by the TOE and certificate pinning for TLS client connections are not supported by the TOE.

When acting as a TLS server, BIG-IP generates key establishment parameters using RSA with key size 2048 and 3072 bits and over NIST curves seep256r1 and seep384r1. The TLS server key exchange message parameters (ECDH) are as defined / required by the RFC 5246 Section 7.4.3 for TLS 1.2, RFC 4346 Section 7.4.3 for TLS 1.1, and RFC 4492. For example, its classic ECDH using named curves with predefined parameters. The TOE does not support DHE_RSA cipher suites, so server key exchange messages are not sent.

This functionality implements FCS_TLSC_EXT.2[1]-[2], FCS_TLSS_EXT.1[1]-[4].

7.2.7 HTTPS Protocol

The BIG-IP provides three interfaces for remote administrators that communicate over HTTPS:

Configuration Utility, iControl API, and iControl REST API. HTTP over TLS (HTTPS) is an applicationlevel protocol for distributed, collaborative, hypermedia information systems transmitted over a TLS connection. The TOE implements HTTPS per <u>RFC 2818</u>, HTTP over TLS. Checking the validity of peer certificates is described in Section 7.3.2.

This functionality implements FCS_HTTPS_EXT.1.

7.3 Identification and Authentication

Administrative users (i.e., all users authorized to access the TOE's administrative interfaces) are identified by a user name and authenticated by an individual password associated with that user's account. This is true regardless of how the administrative user interfaces with the TOE. If the supplied user name and password match the user name and password pair maintained by the TOE, the administrative session is successfully established. Otherwise, the user receives an error and the session is not established. In addition, the TOE displays warning banners for interactive sessions as described in Section 7.6.

This functionality implements FIA_UIA_EXT.1, FIA_UAU_EXT.2.

For interactive user authentication at the web-based Configuration utility via HTTPS and the command line tmsh via SSH, BIG-IP obscures passwords entered by users.

This functionality implements FIA_UAU.7.

7.3.1 Password policy and user lockout

The TOE can enforce a password policy for all user accounts managed locally, other than those in the Administrator role. This includes the definition of a minimum password length and required character types (numeric, uppercase, lowercase, others). The minimum password length default value is 6; the valid range is from 6 to 255. This policy is enforced when users change their own passwords.

Other aspects of the authentication policy include the minimum and maximum lengths of time that passwords can be in effect, and the number of previous passwords that BIG-IP should store to prevent users from re-using former passwords.

- The minimum duration specifies the minimum number of days before which users cannot change their passwords; the default is 0 and the valid range is from 0 to 255.
- The maximum duration specifies the maximum number of days a password is valid; users must change their passwords before the maximum duration is reached, the default is 99999 days.
 - User accounts whose password has expired, based on the administrator-defined maximum password duration, are locked and require an administrator to reset them.
- Password memory specifies that the system records the specified number of passwords that the user has used in the past. Users cannot reuse a password that is in the list. The default is 0 and the valid range is from 0 to 127.

Access to the TOE for individual users can be disabled ("locked") after a configured number of failed authentication attempts; which, in the evaluated configuration, the default is 3 with a valid range from 1 to 10. Administrators and User Managers have to manually unlock accounts that have been locked by the TOE.

This functionality implements FIA_PMG_EXT.1.

7.3.2 Certificate Validation

For TLS and HTTPS sessions, the TOE implements certificate validation using the OpenSSL crypto library.

The TOE supports validation of X.509 digital using a certificate revocation list (CRL) as specified in [RFC5280] Section 5. Administrators create profiles which are used to define the parameters used to communicate with an external entity. These parameters include the ability to require the use of TLS and peer or mutual authentication and a definition of the certificate to use for authentication. This capability is used to create a mutually authenticated connection with the external audit server. The external audit server provides a certificate to the TOE during establishment of the TLS connection in order to authenticate the external audit server.

The TOE offers administrative interfaces for creating a private key and certificate signing request (CSR). The CSR may include the following information: public key, common name, organization, organizational unit, country, locality, state / province, country, e-mail address, subject alternative name. After the CRS is created, the administrator must export the CSR outside the TOE. Outside the scope of the TOE, the administrator provides the CSR to the CA and then the CA returns the certificate to the administrator. Using the administrative interface, the administrator can then import the certificate into the TOE.

The only method supported by the TOE for obtaining a CA certificate is for the administrator to save a certificate to a text file and import it into the TOE. The certificates are stored in a text file. The TOE is capable of importing X.509v3 certificates and certificates in the PKCS12 format. The TOE is also capable of creating and using a self-signed certificate.

The TOE checks the validity of the certificates when the profile using the certificate is loaded and when the certificate is used by the TOE, including during authentication. If the certificates are modified, the digital signature verification would detect that the certificate had been tampered with and the certificate would be invalid. Administrators can ensure that the certificates presented have not been revoked by importing a certificate revocation list (CRL) into the TOE.

A certificate chain includes the root CA certificate, certificates of intermediate CAs, and the end entity certificate. The certificate chain consists of all the certificates necessary to validate the end certificate. Administrators can upload trusted device certificates (root CA certificates) into the TOE to identify which certificates are trusted. The TOE performs full certificate chain checking using Public Key Infrastructure X.509, verifies the expiration of the certificate (assuming a reliable time provided by the NTP server), and verifies its revocation using CRLs.

When the validity of a certificate cannot be established, the TOE will allow the administrator to choose whether or not to accept the certificate.

This implements FIA_X509_EXT.1, FIA_X509_EXT.2, FIA_X509_EXT.3.

7.4 Security Function Management

The TOE provides the ability to administer the TOE both locally and remotely. Local administration is performed via a device directly connected to the management port on the BIG-IP via an Ethernet cable. Remote access to the management interfaces is only made available on the dedicated management network port of a BIG-IP system.

The TOE offers administrators four different methods to configure and manage the TSF. They are:

• Configuration Utility (Web-based GUI) - browser-based GUI interface with normal GUI panels and selections. The client browser talks to the Apache HTTP server over HTTPS; then the request passes through tomcat and to the BIG-IP.

- tmsh shell commands provide a command line interface, accessible through an SSH client
- iControl API SOAP-based programming interface over HTTPS.
- iControl REST API REST-based programming interface over HTTPS.

The first three interfaces are independent. The tmsh interface is the most complete; though none of the three are proper subsets of each other. iControl REST APIs utilize tmsh shell command(s) to perform the desired operation, so it is basically a front-end to the tmsh shell commands. As such, the functions provided by the iControl REST API are a proper subset of the set of tmsh commands.

These four administrative interfaces require users to identify and authenticate themselves prior to performing any administrative functions.

The TOE comes with a pre-defined "admin" user with the Administrator role assigned that cannot be deleted. A password is assigned to the "admin" user during setup of the TOE. Local user accounts are managed by administrators in the Administrator or User Manager role and stored in the TOE's local user database. Management includes creating and deleting users, as well as changing another user's password (every user can change their own password), role, or partition the user has access to, and enabling or disabling terminal access for the user. However, User Managers that have access to only one partition cannot change the partition access of other users, and cannot change their own partition access or role. (More on roles can be found in Section 7.4.1.)

Some general configuration options include the definition of an administrative IP address for the TOE's management network interface, configuration of remote logging, configuration of auditing, configuration of TOE security functions, enable/disable services, manage TSF data, configure the login access banner, configure session inactivity timeout, configure cryptographic functionality, configure the RekeyLimit which defines how much data can be transmitted within an SSH connection before rekeying, and the configuration of trusted updates.

BIG-IP uses the concept of virtual servers to define destinations that BIG-IP accepts (client) traffic for. Virtual servers are represented by an IP address and service (such as HTTP). The actual resources that BIG-IP forwards the traffic to are referred to as nodes, represented by their IP address. Nodes can be grouped into pools, for example for the purpose of load balancing. (A client sends an HTTP request to BIG-IP's virtual server address, and BIG-IP will then select a node from the pool associated with the virtual server to forward the request to.) Virtual servers are a management tool used to simplify the configuration of filtering and processing incoming network requests.

In order to determine the treatment of different types of traffic, such as requiring client authentication or inspection of HTTP code at the application layer, administrators can assign profiles to virtual servers. Profiles contain detailed instructions on how the different traffic management-related security functions of the TOE are applied to matching traffic.

This functionality implements FMT_SMF.1.

7.4.1 Security Roles

Access of individual users to the web-based Configuration utility, tmsh, iControl API, and iControl REST API is restricted based on pre-defined roles. These roles define which type of objects a user has access to and which type of tasks he or she can perform. The role definitions cannot be changed by TOE administrators. Table 12 contains the definition of user roles.

The TOE allows security administrators to define the type of terminal access that individual users have, i.e. whether they have access to the tmsh via SSH or not. The TOE can be administered either locally or remotely. Administering the TOE locally entails connecting a device to the management port on the BIG-IP via an Ethernet cable

The tasks that users can perform on objects, depending on their role, are grouped into hierarchical access levels:

- write: create, modify, enable and disable, and delete an object
- update: modify, enable, and disable an object
- enable/disable: enable and disable an object
- read: view an object

In addition to roles, the TOE implements the concept of partitions for restricting access to objects. Configuration objects that deal with the individual traffic management functions offered by the TOE are stored in partitions (either the Common partition, or administrator-defined partitions. Objects (including users, server pools, etc.) can be created in different partitions by administrators, and users can be assigned a partition they have access to ("partition access"). As a result, users will only have the type of access defined by their assigned role to objects in the partition that is defined by their partition access. (With certain exceptions documented in the tables below.) It is possible to assign a user access to "all" partitions, in which case the user will have access to objects in all partitions as defined by their role (referred to in the guidance documentation as "universal access").

Note: The fact that a user account is created in a specific partition does not mean that the user will automatically have access to other objects in that partition.

The TOE comes with a pre-defined "Common" partition, which cannot be deleted. New objects created by users are either placed in the user's partition, or - if the user has access to all partitions - are placed in the Common partition unless the user explicitly chooses otherwise. The pre-defined "admin" user with the Administrator role is located in the Common partition.

Even users who are located in a partition other than Common have certain access to objects in the Common partition, as follows:

- Administrator always has access to all objects defined in the TOE.
- User Managers have write access to user account objects in the Common partition, except those with the Administrator role assigned to them.
- Resource Administrators, Managers, Certificate Managers, Application Editors, Operators, and Guests have read access to all objects in the Common partition.

Role	Associated rights
Administrator	This role grants users <u>complete</u> access to all partitioned and non-partitioned objects on the system, manage remote user accounts and change their own passwords. This includes trusted updates and the management of all security functions and TSF data.
Resource Administrator	This role grants users complete access to all partitioned and non-partitioned objects on the system, except user account objects. Additionally, users with this role can change their own passwords. This includes management of all security functions and TSF data, including remote users, remote roles, but not other user management functions.
User Manager	Users with the User Manager role that have access to all partitions can create,

Role	Associated rights
	modify, delete, and view all user accounts except those that are assigned the Administrator role, or the User Manager role with different partition access. However, User Managers cannot manage user roles for remote user accounts. Users with the User Manager role that have access only to a single partition can create, modify, delete, and view only those user accounts that are in that partition and that have access to that partition only.
	User accounts with the User Manager role can change their own passwords.
Manager	This role grants users permission to create, modify, and delete virtual servers, nodes, pools, pool members, custom profiles, and custom monitors. Users in this role can view all objects on the system and change their own passwords.
Certificate Manager	This role grants users permission to manage device certificates and keys, as well as perform Federal Information Processing Standard (FIPS) operations.
Application Editor	This role grants users permission to modify nodes, pools, pool members, monitors and change their own passwords. These users can view all objects on the system.
	In addition, the Application Editor has full access to the APM-related configuration objects in BIG-IP. In particular, this includes the following authorizations with regard to management capabilities offered by the Configuration utility:
	Config Utility (basic network and licensing configuration) - No access
	Traffic Summary - Read-only
	Reports (reporting on TOE users) - No access
	Performance - Read-only
	Statistics - Read-only
	Local Traffic feature - Read-only access for Virtual Servers, Profiles, iRules, SNATs, and SSL Certificates; Modification (but not creation or deletion) of Nodes, Pools, Pool Members, and Monitors; Enabling/Disabling Nodes and Monitors
	Access Profiles - Modification (but not Creation/Deletion) and activation of access policies with the exception of the "Max Concurrent Users" field
	AAA Servers - Full access
	ACLs - Full access
	VLAN Based Routing - Read-only access for VLAN, Self-IP, and VLAN Gateways; Creation/Modification/Deletion of VLAN Selection Agents
	Client IP Allocation - Full access
	Network Access Resources - Full access
	Customization - Full access
	Advanced Customization - No access

Role	Associated rights
	Session Variable Management - Creation/Modification/Deletion of Variable Assignment Agent; Creation/Modification (but not Deletion) of session variables
	End User Security - Full access
	Network features - No access to ARP configuration; Read-only access to all other features
	System features - Read-only access; can change password for users in Application Editor role
Operator	This role grants users permission to enable or disable nodes and pool members. These users can view all objects.
Auditor	This role grants users permission to view all configuration data on the system, including logs and archives. Users with this role cannot create, modify, or delete any data, nor can they view TLS keys or user passwords.
Guest	This role grants users permission to view all objects on the system in their partition and Common partition.
No Access	This role prevents users from accessing the system.

Table 12: BIG-IP User Roles

The Security Administrator role as defined in FMT_SMR.2 is considered to include each of the roles defined in Table 12, except for the Guest and No Access roles.

This functionality implements FMT_MOF.1(1)/AdminAct, FMT_MOF.1(2)/AdminAct, FMT_MOF.1(1)/TrustedUpdate, FMT_MTD.1, FMT_MTD.1/AdminAct, FMT_SMF.1, FMT_SMR.2.

7.5 **Protection of the TSF**

7.5.1 Protection of Sensitive Data

The TOE protects passwords used for the authentication of administrative users as follows:

- In storage for local user authentication, the TOE's administrative interfaces do not offer any interface to retrieve user passwords or configuration files.
- In transit between remote users and the TOE, the TOE implements SSH and TLS to protect the communication.

Pre-shared keys (such as credentials for remote servers), symmetric keys, and private keys are stored in the TOE's configuration files. The TOE does not offer an interface to retrieve the contents of its configuration files. Passwords are stored in a salted hashed format.

This functionality implements FPT_APW_EXT.1 and FPT_SKP_EXT.1.

7.5.2 Self-tests

The following self-tests are implemented by the TOE:

- The BIOS Power-On Self-Test POST test is only run at power on
- The OpenSSL integrity tests are run at power on and reboot (during OpenSSL initialization) for OpenSSL.
- The software integrity check (i.e., sys-icheck utility) is run at power on and reboot to check the integrity of the RPMs. This self-test can be run at any time.
- The cryptographic algorithm self-tests provided by OpenSSL are run at power on and.

The BIOS POST is a diagnostic program that checks the basic components required for the hardware to operate, tests the memory, and checks the disk controller, the attached disks, and the network controllers. The BIOS POST tests cannot be run on demand.

The fipscheck utility is a standard Open Source utility for verifying the integrity of OpenSSL during initialization.

The sys-icheck utility provides software integrity testing by comparing the current state of files in the system to a database created at install time and modified only through authorized system update mechanisms. When a discrepancy is detected, the utility reports that discrepancy. The utility can be run at any time during system operation, and will just report errors. However, once the system is placed into the Common Criteria configuration it is enabled to run at each boot, and will halt the boot if errors are found.

The TOE will execute self-tests at power-on to test the cryptographic algorithms and random number generation using known answer tests for each of the algorithms. If a power-on test fails, the boot process will halt.

The self-tests implemented by the TOE which are described in this section cover all aspects of the TSF are therefore and are sufficient for demonstrating that the TSF is operating correctly in the intended environment.

This functionality implements FPT_TST_EXT.1(1) and FPT_TST_EXT.1(2).

7.5.3 Update Verification

While the evaluated configuration of the TOE is limited to the specific version and patch level of BIG-IP covered in this ST, the TOE nevertheless provides functionality that supports administrators in verifying the integrity and authenticity of updates provided by F5. The Configuration Utility or tmsh can be used to query the TOE version.

The TOE is able to validate digital signatures of updates provided by F5; F5 places the ISO files (updates) and signature files on their website. The administrative guidance instructs the customer to:

- Download the ISO and digital signature file
- Verify the ISO using that file
- Install the update

A signature file exists for each software update provided by F5. The content of the signature file is a digital signature of a SHA256 digest of the ISO image file. The private and public keys are generated using the OpenSSL utility. The signing key is a 2048 bit RSA private key that is stored at F5 CM and only available for official F5 builds. The public key is included in the TMOS filesystem and is available

on the F5 official site adjacent to the software archives. Note: The update verification implementation does not utilize certificates; only digital signatures.

The BIG-IP verifies the SHA256 hash of software archives, using 2048-bit RSA digital signature algorithm. If the signature is verified, the software update is installed. If the signature does not verify, the software update installation fails / aborts. The administrative guidance will instruct the customer to download the update again or contact F5 support.

This functionality implements FPT_TUD_EXT.1.

7.5.4 Time Source

The TOE provides reliable time stamps for its own use, in particular in audit records and other timesensitive security functionality. The TOE is an appliance that includes a hardware-based clock and the TOE's operating system makes the real-time clock available through a mcpd-maintained time stamp. The TOE uses NTP to set and synchronize the hardware-based clock.

The security functions that rely on this time stamp in the evaluated configuration include:

- generation of audit records
- session locking for administrative users
- timeouts for remote sessions
- certificate validation / revocation

This functionality implements FPT_STM.1.

7.6 TOE Access

For interactive user authentication at the web-based Configuration utility via HTTPS and the command line tmsh via SSH, BIG-IP implements the display of administrator-defined banners to users before they authenticate.

This functionality implements FTA_TAB.1.

The TOE terminates remote administrative user (Configuration Utility or tmsh) sessions after an administrator-defined period of inactivity. Users can also actively terminate their sessions (log out).

This functionality implements FTA SSL EXT.1, FTA SSL.3.

Lastly, administrators are able to actively terminate these sessions (i.e., to log out and therefore close an authenticated session).

This functionality implements FTA_SSL.4.

7.7 Trusted Path/Channels

The TOE acts as the TLS client when communicating with audit servers for the protection of audit records sent from the TOE to an external audit server. As described in Section 7.3.2, the TOE is configured to require a mutually authenticated connection with the external audit server. The external audit server provides a certificate to the TOE during establishment of the TLS connection in order to authenticate the external audit server.

This functionality implements FTP_ITC.1.

Network administrators connect to the TOE remotely via a dedicated network interface to administer the TOE. Administrators are authenticated locally by user name and password; remote authentication (via LDAP or AD) is not supported by the TOE. The TOE implements the following trusted paths, which are logically distinct from other communication paths and provide assured identification of both end points, as well as protecting the transmitted data from disclosure and providing detection of modification of the transmitted data:

- TLS Connections to the TOE via the web-based Configuration utility, iControl API and the iControl REST API are protected by TLS. TLS sessions are limited to TLS versions 1.1 and 1.2, using the cipher suites identified in FCS_TLSS_EXT.1[3]-[4].
- SSH Connections to the TOE's command line interface are protected using SSH version 2 as defined in FCS_SSHS_EXT.1. Additionally, the SSH implementation has hard-coded ecdh-sha2-nistp256 and ecdh-sha2-nistp384 key exchange; diffie-hellman-group1-sha1 key exchange is intentionally disabled.

This functionality implements FTP_TRP.1.