

Samsung CLX-9252 CLX-9352 CLX-9258 CLX-9358 CLX-9821 CLX-9822 SCX-8230 SCX-8240 SCX-8238 SCX-8248 SCX-8821 SCX-8822 Multi-Function Printers

Security Target

Version 1.5

SAMSUNG ELECTRONICS Co., Ltd.

@

This is proprietary information of SAMSUNG ELECTRONICS Co., Ltd. No part of the information contained in this document may be reproduced without the prior consent of SAMSUNG ELECTRONICS Co., Ltd.

Document History

VERSION	DATE	DESCRIPTION OF CHANGE	SECTIONS AFFECTED	REVISED BY
1.0	2012-05-20	- Initial version	ALL	Kwangwoo Lee
1.1	2013-02-05	- Change the TOE name	ALL	Kwangwoo Lee
1.2	2013-06-10	- EOR-01 revision	ALL	Kwangwoo Lee
1.3	2014-02-07	- EOR-01 revision	ALL	Kwangwoo Lee
1.4	2014-04-04	- Change SFR and TOE version	ALL	Kwangwoo Lee
1.5	2014-04-08	- Change SFR Operation	ALL	Kwangwoo Lee
		-		

CONTENTS

1	Introd	uction	7
	1.1	SECURITY TARGET REFERENCES	
	1.2	TOE REFERENCES	7
	1.3	TOE OVERVIEW	
	1.3.1	TOE Type, Usage and Security features	
	1.4	TOE DESCRIPTION	
	1.4.1	TOE Description	
	1.4.2	Non-TOE Hardware/Software required by the TOE	
	1.4.3	Physical Scope	
	1.4.4	Logical Scope	
	1.5	CONVENTIONS	
	1.6	TERMS AND DEFINITIONS	
	1.7	ACRONYMS	
	1.8	ORGANIZATION	
	1.0	ORGANIZATION	
2	Confo	rmance Claims	24
	2.1	CONFORMANCE TO COMMON CRITERIA	24
	2.2	CONFORMANCE TO PROTECTION PROFILES	24
	2.3	CONFORMANCE TO PACKAGES	25
	2.4	CONFORMANCE CLAIM RATIONALE	
-	2.4.1	Security Problem Definition Related Conformance Claim Rationale	
	2.4.2	Security Objectives Related Conformance Claim Rationale	
	2.4.3	Security Functional Requirements related Conformance Claim Rationale	
	2.4.4	Security Assurance Requirements related Conformance Claim Rationale	
	2.4.5	TOE type related Conformance Claim Rationale	30
•	g .	4 D 11 D 6: '4'	21
3		ty Problem Definition	
•	3.1	THREATS AGENTS	
	3.1.1	Threats to TOE Assets	
	3.2	ORGANIZATIONAL SECURITY POLICIES	
•	3.3	ASSUMPTIONS	
	3.3.1	Assumptions for the TOE	32
4	Securi	ty Objectives	34
	4 1	SECURITY OBJECTIVES FOR THE TOE	
	4.1.1	Security Objectives for the TOE	
	4.1.2	Security Objectives for the TOE (Additional)	
	4.2	SECURITY OBJECTIVES FOR OPERATIONAL ENVIRONMENT	
	4.2.1	Security Objectives for Operational Environment	
,	4.3	SECURITY OBJECTIVES RATIONALE	
			,,,,,,,,,,,,,,,,,,,,,,,,,,,,,,,,,,,,,,,
5	Extend	led Component Definition	
	5.1	FPT_FDI_EXP RESTRICTED FORWARDING OF DATA TO EXTERNAL INTERFA	
6	C	ty Doguiromenta	42
6	Securi 6.1	ty Requirements	
,	6.1.1	Class FAU: Security Audit	
	6.1.2	Class FCS: Cryptographic support	
	6.1.3	Class FDP: User data protection	
	6.1.4	Class FIA: Identification and authentication	

6.1.5	Class FMT: Security management	<i>58</i>
6.1.6	Class FPT: Protection of the TSF	
6.1.7	Class FTA: TOE access	64
6.1.8	Class FTP: Trusted path/channels	64
6.2	SECURITY ASSURANCE REQUIREMENTS	65
6.2.1	Class ASE: Security Target evaluation	67
6.2.2	Class ADV: Development	71
6.2.3	Class AGD: Guidance documents	73
6.2.4	Class ALC: Life-cycle support	74
6.2.5	Class ATE: Tests	77
6.2.6	Class AVA: Vulnerability assessment	79
6.3	SECURITY REQUIREMENTS RATIONALE	81
6.3.1	Security Functional Requirements' Rationale	81
6.3.2	Security Assurance Requirements Rationale	
6.4	DEPENDENCY RATIONALE	
6.4.1	SFR Dependencies	86
6.4.2	•	
7 TOE S	Summary Specification	89
7.1	TOE SECURITY FUNCTIONS	
7.1.1	Identification & Authentication (TSF_FIA)	
7.1.2	Network Access Control (TSF_NAC)	90
7.1.3		
7.1.4	Security Audit (TSF_FAU)	
7.1.5	Image Overwrite (TSF_IOW)	
7.1.6	Data Encryption (TSF_NVE)	
7.1.7	Fax Data Control (TSF_FLW)9	
7.1.8	Self Testing (TSF_STE)	96
710	Secure Communication (TSF, SCO)	06

LIST OF FIGURES

Figure 1: Operational Environment of the TOE	g
Figure 2: Logical Scope	
Figure 3: The process of Image Overwrite	

LIST OF TABLES

Table 1: General Specification for TOE	10
Table 2: Non-TOE Hardware	11
Table 3: Non-TOE Software	11
Table 4: Notational Prefix Conventions	18
Table 5: Acronyms	22
Table 6: Security Problem Definition Related Conformance Claim Rationale - Threats	25
Table 7: Security Problems Definition Related Conformance Claim Rationale - Organizational Security Policies	26
Table 8: Security Problems Definition Related Conformance Claim Rationale - Assumptions	
Table 9: Security Objectives Related Conformance Claim Rationale – Security Objectives for the TOE	2 <i>6</i>
Table 10: Security Objectives related Conformance Claim Rationale – Security Objectives for the Operational	
Environment	27
Table 11: Security Functional Requirements related Conformance Claim Rationale	28
Table 12: Security Assurance Requirements related Conformance Claim Rationale	30
Table 13: TOE type related Conformance Claim Rationale	30
Table 14: Threats to User Data for the TOE	31
Table 15: Threats to TSF Data for the TOE	31
Table 16: Organizational Security Policies	32
Table 17: Assumptions for the TOE	
Table 18: Security Objectives for the TOE	34
Table 19: Security Objectives for the TOE (Additional)	
Table 20: Security Objectives for Operational Environment	35
Table 21: Completeness of Security Objectives	
Table 22: Sufficiency of Security Objectives	38
Table 23: Users	
Table 24: User Data	42
Table 25: TSF Data	43
Table 26: TSF Data	43
Table 27: Functions	44
Table 28: Attributes	45
Table 29: External Entities	45
Table 30: Security Functional Requirements	46
Table 31: Audit data	
Table 32: Common Access Control SFP	52
Table 33: TOE Function Access Control SFP	53
Table 34: Service (PRT, SCN, CPY, FAX) Access Control SFP	54
Table 35: Management of Security Attributes	59
Table 36: Management of TSF data	61
Table 37: Management Functions	
Table 38: Security Assurance Requirements (EAL3 augmented by ALC_FLR.2)	
Table 39: Completeness of Security Objectives	82
Table 40: Security Requirements Rationale	
Table 41: Dependencies on the TOE Security Functional Components	86
Table 42: Management of Security Attributes	91
Table 43: Management of TSF data	
Table 44: Management Functions	
Table 45: Security Audit Event	93

1 Introduction

This document describes Security Target of Samsung CLX-9252 CLX-9352 CLX-9258 CLX-9358 CLX-9821 CLX-9822 SCX-8230 SCX-8240 SCX-8238 SCX-8248 SCX-8821 SCX-8822 Multi-Function Printers.

1.1 Security Target References

Security Target Title Samsung CLX-9252 CLX-9352 CLX-9258 CLX-9358 CLX-9821 CLX-

9822 SCX-8230 SCX-8240 SCX-8238 SCX-8248 SCX-8821 SCX-8822

Multi-Function Printers Security Target

Security Target Version V1.5

Publication Date April 8, 2014

Authors SAMSUNG ELECTRONICS Co., Ltd.

Certification body IT Security Certification Center (ITSCC)

CC Identification Common Criteria for Information Technology Security

(CC Version 3.1 Revision 4)

Keywords Samsung Electronics, Multifunction Peripheral, Security, IEEE Std

2600.1-2009

1.2 TOE References

Developer SAMSUNG ELECTRONICS Co., Ltd.

Name Samsung CLX-9252 CLX-9352 CLX-9358 CLX-9358 CLX-9821

CLX-9822 SCX-8230 SCX-8240 SCX-8238 SCX-8248 SCX-8821

SCX-8822 Multi-Function Printers

Version 01.CCC.81

Hardware (MFP Model) CLX-9252, CLX-9352, CLX-9258, CLX-9358, CLX-9821, CLX-9822,

SCX-8230, SCX-8240, SCX-8238, SCX-8248, SCX-8821, SCX-8822

1.3 TOE Overview

1.3.1 TOE Type, Usage and Security features

This TOE is MFPs (Multi-Function Peripherals) as an IT product. It controls the operation of the entire MFP, including copy, print, scan, and fax functions on the MFP controller.

This TOE can be used in a wide variety of environments such as home use by consumers, home or office use by small businesses, office use by medium or large organizations, self-service use by the public in retail copy shops, libraries, business centers, or educational institutions, and production use by commercial service providers. This TOE may contain or process valuable or sensitive assets that need to be protected from unauthorized disclosure and alteration. The utility of the device itself may be considered a valuable asset which also needs to be protected. There is also a need to ensure that the TOE cannot be misused in such a way that it causes harm to devices with which it shares network connections. This TOE is intended to conform the requirements of IEEE Std 2600.1TM-2009. IEEE Std 2600.1TM-2009 has defined Operational Environment A. Operational Environment A is generally characterized as a restrictive commercial information processing environment in which a relatively high level of document security, operational accountability, and information assurance are required. Typical information processed in this environment is trade secret, mission-critical, or subject to legal and regulatory considerations such as for privacy or governance.

The TOE provides the following security features:

• Identification & Authentication

The TOE receives U.USER's information (e.g. ID, password, domain, etc.) through either the LUI or the RUI, and performs identification & authentication functions using the acquired information. The TOE provides two types of user identification and authentication methods. If U.ADMINISTRATOR configures the local authentication, the MFP will authenticate the U.USER against an internal database. If U.ADMINISTRATOR selects the external authentication as an authentication method, then MFP will authenticate the U.USER using an external authentication server. The TOE authorizes U.USER according to the identification & authentication result.

Network Access Control

The TOE provides a network access control function to control ports and protocols used in network protocol services provided by the MFP. Through this function, U.ADMINISTRATOR can control access from network by enabling/disabling or altering port numbers of various protocols. The TOE also provides IP filtering /MAC filtering functions to control access from network.

• Security Management

The TOE provides a management function to manage security functions (e.g. security audit, image overwrite, etc.) provided by the TOE. Through this function, U.ADMINISTRATOR can enable/disable security functions, manage TSF data and the security attributes, and maintain security roles.

• Security Audit

The TOE stores and manages internal events occurring in the TOE. Audit logs are stored on the hard disk drive and can be reviewed or exported by U.ADMINISTRATOR through the remote user interface.

• Image Overwrite

The TOE provides an image overwrite function to securely delete temporary files and job files (e.g. printing, copying, scanning, and faxing jobs). This function is classified as two functions: automatic image overwriting and manual image overwriting. U.ADMINISTRATOR can execute the image overwriting function only through the local user interface.

• Data Encryption

The TOE provides a data encryption function to protect data (e.g. job information, configuration information, audit logs, etc.) stored on the hard disk drive from unauthorized access.

• Fax Data Control

The TOE provides a fax data control function to examine fax image data formats (MMR, MR, or MH of T.4 specification) received via the PSTN port and check whether received data is suitable.

• Self-testing

The TOE provides a self-testing function to verify the TSF's correct operation and the integrity of TSF data and executable code.

Secure Communication

The TOE provides a trusted channel between itself and another trusted IT product to protect user data or TSF data that are transmitted or received over network.

1.4 TOE Description

This section provides detailed information for the TOE evaluator and latent customer about TOE security functions. It includes descriptions of the physical scope and logical scope of the TOE.

1.4.1 TOE Operational Environment

In general, the TOE can be used in a wide variety of environments, which means each environment may place a different value on the assets, make different assumptions about security-relevant factors, face threats of differing approaches, and be subject to different policy requirements.

The TOE is operated in an internal network protected by a firewall. U.USER is connected to the TOE and may perform jobs that are allowed.

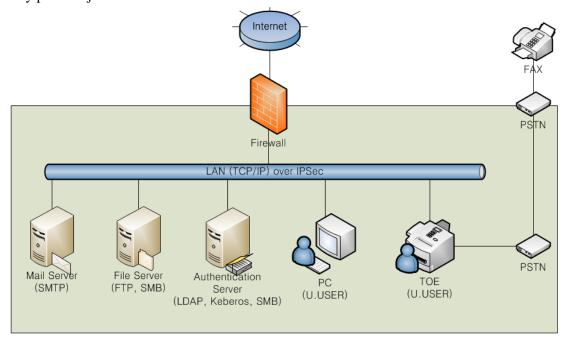


Figure 1: Operational Environment of the TOE

The TOE is intended to operate in a network environment that is protected by a firewall from external malicious attacks, and with reliable PCs and authenticated servers. U.USER is able to access the TOE by using local user interface (LUI) or remote user interface (RUI). The LUI is designed to be accessed by U.USER. The U.USER can operate copy, scan, and fax functions through the LUI. In the case of a scanning job, U.USER can operate the scanning job using the LUI and transfer the scanned data to a certain destination by email addresses and servers. U.USER can also use their PCs to print out documents or to access the TOE through the internal network. U.ADMINISTRATOR can

enable/disable Automatic Image Overwrite; start/stop Manual Image Overwrite, and change a Password via the LUI. U.ADMINISTRATOR can access TOE through the RUI using a web browser through IPSec protocol. If IPSec is not configured in the TOE, all of network connection would be blocked. From there, U.ADMINISTRATOR can add/change/delete user accounts, change the U.ADMINISTRATOR's ID and password, review the security audit service, and download the security audit report. The U.USER's account information that requires asking for internal authentication by TOE can be stored on the hard disk drive of the TOE. All of the information stored on the hard disk drive is protected by the TOE. In the case of external authentication using Kerberos, LDAP, SMB server, the external authentication servers will perform the user authentication using database of authentication server. The authentication server is assumed to be protected from external environmental space.

Mail server

The SMTP (Simple Mail Transfer Protocol) server is used for e-mail transmission.

• File server

The FTP server and SMB server is used for storage devices of received fax and scan data from the TOE.

• Authentication server

There are several external authentication servers: Kerberos, LDAP, and SMB servers. The authentication server identifies and authenticates the U.NORMAL if external authentication mode is enabled by U.ADMINISTRATOR.

PC

A computer for U.USER to access TOE if it is connected to the LAN and U.USER can remotely operate the TOE from the client computer. A web browser allows U.ADMINISTRATOR to connect to the TOE to use security management functions (e.g., audit log review, network access control, etc.) and allows U.NORMAL to use basic functions (e.g., print information, etc.). Note that U.USER shall set the IPSec configuration to connect the TOE. U.USER can install the printer driver to print out the documents.

1.4.1.1 General Specification for TOE

Table 1: General Specification for TOE

Model	CLX-9252 CLX-9258 CLX-9821	CLX-9352 CLX-9358 CLX-9822	SCX-8230 SCX-8238 SCX-8821	SCX-8240 SCX-8248 SCX-8822
Color/Mono	Color		Mono	
PPM	25ppm	35ppm	30ppm	40ppm
Interface	High-Speed USB 2.0 Host, High-Speed USB 2.0 Peripheral, Ethernet 10/100/1000 Base TX			
FAX	Option Kit, ITU-T G3, Super G3, 33.6 Kbps, MH/MR/MMR/JBIG (The dual fax card can be supported)			
Display	8.9" Color Touch-Panel LCD, 1024 x 600 (WSVGA)			
HDD	320 GB			

1.4.2 Non-TOE Hardware/Software required by the TOE

1.4.2.1 Non-TOE Hardware

Table 2: Non-TOE Hardware

Item	Objective
Mail server	The SMTP (Simple Mail Transfer Protocol) server is used for e-mail
	transmission. In the TOE, the mail server can be used for the following
	services; scan to email, received fax forward and email notification.
File server	The FTP server and SMB server is used for storage devices of received
	fax and scan data from the TOE.
Authentication	There are several authentication servers: Kerberos, LDAP, and SMB
server	servers. The authentication server identifies and authenticates
	U.NORMAL if external authentication mode is enabled by
	U.ADMINISTRATOR.
PC	A computer for U.USER to access TOE if it is connected to the LAN and
	U.USER can remotely operate the TOE from the client computer. A web
	browser allows U.ADMINISTRATOR to connect to the TOE to use
	security management functions (e.g., audit log review, network access
	control, etc.) and allows U.NORMAL to use basic functions (e.g., print
	information, etc.).
	Note that U.USER shall set the IPSec configuration to connect the MFP.
	U.USER can install the printer driver to print out the documents.

1.4.2.2 Non-TOE Software

Table 3: Non-TOE Software

Item	Objective	
Web browser	Web browser that serves communication between U.ADMINISTRATOR/U.NORMAL's PC and TOE.	
Printer driver	Printer driver application software for U.USER to install in their PC. U.USER can configure properties and start printing jobs through this printer driver.	

1.4.3 Physical Scope

This section describes physical scope of the TOE. The physical scope of the TOE is MFP itself. The TOE is consists of the following components; UI (Operational Panel), DADF Engine, Flatbed Engine, Fax Modem, Main Control Board, Power Unit, USB Port, Network Unit, Finisher, Optional Tray, and HDD.

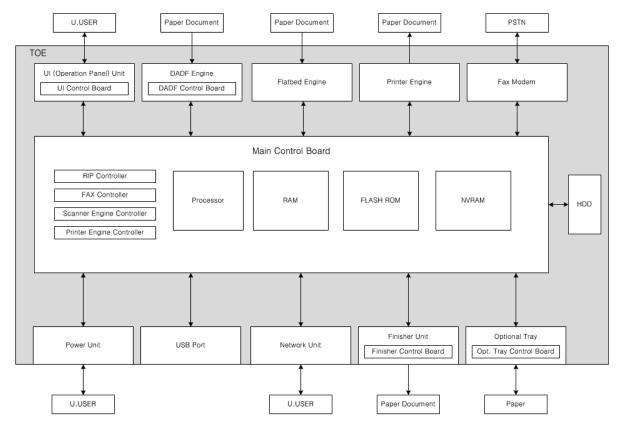


Figure 2: Physical Structure of MFP

• UI (Operation Panel)

The UI (Operational Panel) is a user interface installed on the TOE. UI is consists of various buttons, LED indicators, and a TFT LCD touch screen. U.USER can operate the MFP using LCD touch screen and buttons.

• DADF Engine

A DADF (Duplexing Automatic Document Feeder) Engine controls the DADF features. It scans both sides in one pass. The advantage of the DADF is faster speed for two-sided originals.

• Flatbed Engine

A Flatbed Engine controls the flatbed scanner components. A flatbed scanner is composed of a glass platen, fixed mirror, moving optical array in CCD (Cold Cathode Fluorescent) scanning.

• Fax Modem

Fax Modem controls the function for connection to a PSTN. It sends and receives the fax data.

Main Control Board

The Main Control Board consists of processor, RAM, Flash ROM, and NVRAM. It communicates the information with other part of TOE to control the MFP.

• Power Unit

A Power Unit provides the electric energy to operate the Engine Units and Control Boards.

USB Port

The USB port is an external interface to communicate with universal serial bus. U.USER can directly print/scan the documents using USB port.

Network Unit

The Network Unit is an external interface to an Ethernet.

Finisher

A Finisher performs post-printing actions, such as stapling, hole-punching, folding, or collating.

Optional Tray

The Optional Tray automatically takes paper.

HDD

The HDD is a hard disk drive that is a non-volatile memory. The HDD removal is prevented by the design of the system.

The physical scope of the TOE is as follows:

1) The physical scope of the TOE consists of all hardware and firmware of the MFP.

Firmware Version 01.CCC. 81

Hardware (MFP Model) CLX-9252, CLX-9352, CLX-9258, CLX-9358, CLX-9821, CLX-9822,

SCX-8230, SCX-8240, SCX-8238, SCX-8248, SCX-8821, SCX-8822

2) Instructions

- Samsung CLX-9252 CLX-9352 CLX-9258 CLX-9358 CLX-9821 CLX-9822 SCX-8230 SCX-8240 SCX-8238 SCX-8248 SCX-8821 SCX-8822 Multi-Function Printers Administrator's Guide V1.3
- Samsung CLX-9252 CLX-9352 CLX-9258 CLX-9358 CLX-9821 CLX-9822 SCX-8230 SCX-8240 SCX-8238 SCX-8248 SCX-8821 SCX-8822 Multi-Function Printers User's Guide V1.3
- Samsung CLX-9252 CLX-9352 CLX-9258 CLX-9358 CLX-9821 CLX-9822 SCX-8230 SCX-8240 SCX-8238 SCX-8248 SCX-8821 SCX-8822 Multi-Function Printers Installation Guide V1.3

1.4.4 Logical Scope

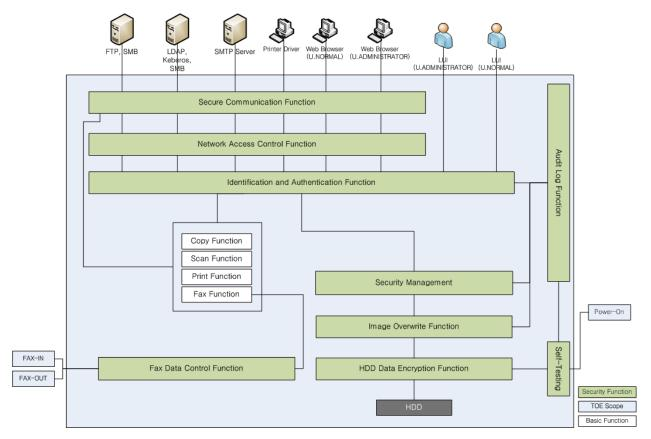


Figure 2: Logical Scope

1.4.4.1 MFP Basic Functions

Print Function: producing a hardcopy document from its electronic form

Scan Function: producing an electronic document from its hardcopy form

Copy Function: duplicating a hardcopy document

Fax Function: scanning documents in hardcopy form and transmitting them in electronic form over telephone lines and receiving documents in electronic form over telephone lines and printing them in hardcopy form

Shared-medium Interfaces: transmitting or receiving User Data or TSF Data between the MFP and external devices over communications media which, in conventional practice, is or can be simultaneously accessed by multiple users

1.4.4.2 TOE Security Functions

The following security functions are provided by the TOE:

Identification & Authentication (TSF_FIA)

The TOE provides two types of user identification and authentication methods. If U.ADMINISTRATOR configures the local authentication, the MFP will authenticate the U.USER against an internal database. If U.ADMINISTRATOR selects the external authentication as an authentication method, then MFP will authenticate the U.USER using an external authentication server.

U.USER should be identified and authenticated by entering both ID and Password to access to the TOE management functions. If U.USER fails to login specific times, the system blocks the session of the U.USER during predefined duration.

U. ADMINISTRATOR can configure Identification & Authentication Policy by using LUI or RUI.

U. ADMINISTRATOR can also give specific permission for U.USER to only use certain feature of the machine.

The TOE provides the Common Access Control & TOE Function Access Control based on the user role assigned to a user group ID by U.ADMINISTRATOR when U.NORMAL performs read/delete/modify operations on the data owned by U.NORMAL or when U.NORMAL accesses print/scan/copy/fax functions offered by the MFP.

The TOE shall terminate an interactive session after predefined time interval of user inactivity.

Network Access Control (TSF_NAC)

The MFP system has a network interface connected to a network. The MFP system can send/receive data and MFP configuration information and thus is able to configure MFP settings.

There are a couple of methods to access and communicate with the MFP from outside of the TOE through the network, and the TOE manages all incoming packets via a network interface.

1) Protocol and Port Control:

The TOE can only allow protocols and ports configured by U.ADMINISTRATOR.

U.ADMINISTRATOR can configure this information via the LUI or RUI.

2) IP and MAC address filtering:

U.ADMINISTRATOR can make filtering rules for IPv4/IPv6 addresses and MAC addresses.

After that, packets are only allowed as per the IP filtering rule registered by U.ADMINISTRATOR.

Packets via MAC addresses registered by U.ADMINISTRATOR are not allowed.

Security Management (TSF_FMT)

The TOE accomplishes security management for the security function, TSF data, and security attribute.

Only U.ADMINISTRATOR can manage the security functions: security functions can be start and stop by U.ADMINISTRATOR.

TSF data and their possible operations are specified by U.ADMINISTRATOR.

Security attributes can be operated by U.ADMINISTRATOR.

Security Audit Data (TSF_FAU)

The TOE creates an audit record security audit event including job log, security event log, and operation log. The audit data consist of the type of event, date and time of the event, success or failure, log out and access of log data.

Only U.ADMINISTRATOR is authorized to view (or export) the audit data but even U.ADMINISTRATOR shall not delete log data manually.

The TOE protects Security Audit Data stored on the hard disk drive. It prevents any unauthorized alteration to the Security Audit Data, and when each log events exceeds the maximum number, the TOE overwrites the oldest stored audit records and generates an audit record of overwriting.

Image Overwrite (TSF_IOW)

The TOE provides Image Overwrite functions that delete the stored file from the MFP's hard disk drive. The Image Overwrite function consists of Automatic Image Overwrite and Manual Image Overwrite. The TOE implements an Automatic Image Overwrite to overwrite temporary files created during the copying, printing, faxing and scanning (scan to e-mail, scan to FTP, scan to SMB task processes). The image overwrite security function can also be invoked manually only by U.ADMINISTRATOR through the LUI. Once invoked, the Manual Image Overwrite cancels all print and scan jobs, halts the printer interface (network), overwrites the hard disk according to the procedures set by U. ADMINISTRATOR. If there are any problems during overwriting, the Manual Image Overwrite job automatically restarts to overwrite the remaining area.

Data Encryption (TSF_NVE)

The TOE provides an encryption function during the data storage procedure and a decryption function in the process of accessing stored data from hard disk drive.

The TOE generates cryptographic keys when the TOE is initialized at the first setout the secret key (256 bits) is used for encrypting and decrypting user data and TSF data that is stored on the HDD. Access to this key is not allowed to any U.USER including U.ADMINISTRATOR.

The TSF shall destroy cryptographic keys in accordance with overwriting a used cryptographic key with a newly generated cryptographic key. Before storing temporary data, document data, and system data on the HDD of the MFP, the TOE encrypts the data using AES 256 algorithm and cryptographic key.

When accessing stored data, the TOE decrypts the data using the same algorithm and key.

Therefore, the TOE protects data from unauthorized reading and falsification even if the HDD is stolen.

Fax Data Control (TSF_FLW)

If the received fax data includes malicious content, it may threaten the TOE asset. To prevent this kind of threat, the TOE inspects whether the received fax image is standardized with MMR, MR, or MH of T.4 specification or not before forwarding the received fax image to email or SMB/FTP. U. ADMINISTRATOR can restrict this forwarding function. When non-standardized format data are discovered, the TOE destroys the fax image.

Self Testing (TSF_STE)

During initial start-up, the TOE performs self test. Self testing executes TSF function to verify the correct operation of the HDD encryption function. Also, the TOE verifies the integrity of the encryption key data and TSF executable code by the self testing.

Secure Communication (TSF_SCO)

The TOE also provides secure communication between the TOE and the other trusted IT product to protect communicated data from modification or disclosure by IPSec. The network which connected without IPSec shall not be allowed to communicate with MFP.

1.5 Conventions

This section describes the conventions used to denote Common Criteria (CC) operations on security functional components and to distinguish text with special meaning. The notation, formatting, and conventions used in this ST are largely consistent with those used in the CC. Four presentation choices are discussed here.

• Refinement

The refinement operation is used to add detail to a requirement, and, thus, further restricts a requirement. Refinement of security requirements is denoted by **bold text.**

Selection

The selection operation is used to select one or more options provided by the CC in stating a requirement. Selections are denoted by *underlined italicized text*.

Assignment

The assignment operation is used to assign a specific value to an unspecified parameter such as the length of a password. Showing the value in square brackets [assignment_value(s)] indicates an assignment.

Iteration

Iterated functional components are given unique identifiers by appending to the component name, short name, and functional element name from the CC an iteration number inside parenthesis, for example, FIA_AFL.1 (1) and FIA_AFL.1 (2).

The following is notational conventions used by the PP:

• The following prefixes in Table 4 are used to indicate different entity types:

Prefix Type of Entity U. User D. Data F. Function T. **Threat** P. Policy A. Assumption O. Objective OE. Environmental objective Security attribute

Table 4: Notational Prefix Conventions

The following is an additional convention used to denote this Security Target:

Application Note

Application note clarifies the definition of requirement. It also can be used when an additional statement except for the four presentations previously mentioned. Application notes are denoted by underlined text.

1.6 Terms and Definitions

Basically, this security target shall follow the terms and definitions specified in common criteria and the protection profile. They will not be additionally described in this document.

LUI, Local User Interface

Interface for general users or system administrators to access, use, or manage the MFP directly.

Secure printing

When a user stores files in an MFP from a remote client PC, the user must set secure printing configuration and assign a PIN to the file. Then the user can access to the file by entering the PIN through the LUI of the MFP.

Multi-Function Printer, MFP

MFP is a machine that incorporates the functionality of multiple devices (copy, print, scan, or fax) in one.

Manual Image Overwrite

The Manual Image Overwrite function overwrites all stored files, including image files and preserved files on the hard disk drive, and the function should only be manually performed by a U.ADMINISTRATOR through the LUI. The image data is completely overwritten 1 ~ 9 times by using DoD 5200.28-M, Australian ACSI 33, VSITR (German standard) standard, and Custom setting methods.

Scan-to-server

This is a function that transmits scanned data to a remote server from the LUI. Only authorized network scan service users can use this function.

Scan-to-email

This is a function that transmits scanned data to a remote email server from the LUI. Only authorized network scan service users can use this function.

U.ADMINISTRATOR

This is an authorized user who manages the TOE. System administrator manages the TOE through LUI and RUI. The main roles are to configure system information and check MFP status for general use. The other roles for security service are enable/disable Automatic Image Overwrite / Manual Image Overwrite for security, start/stop Manual Image Overwrite, change Password. The main roles are to create/change/delete the security property, manage/change user's ID and password, review the security audit log, and download security audit logs.

Image Overwrite

This is a function to delete all stored files on the hard disk drive. There are two kinds of image overwriting: Automatic Image Overwrite and Manual Image Overwrite.

Incoming Fax

This is a fax function which is receiving a fax data through a public switched telephone network.

RUI, Remote UI, Remote User Interface

Interface for U.NORMAL or U.ADMINISTRATOR to access, use, or manage the TOE through a web service.

Image file

Temporarily stored file that is created during scan, copy, or fax job processing.

Automatic Image Overwrite

The Automatic Image Overwrite automatically carries out overwriting operations on temporary image files at the end of each job such as copy, scan, scan-to-email, scan-to-FTP, or scan-to-SMB. Or the Automatic Image Overwrite overwrites the files on the hard disk drive when a user initiates a delete operation.

FAX

This is a function that transmits data scanned in the MFP through a fax line and receives fax data directly from a fax line on the MFP.

Fax image

The data received or transmitted through a fax line

DoD 5200.28-M

DoD 5200.28-M is an image overwriting standard that Department of Defense recommends. The image data in a storage device is completely overwritten three times with overwriting.

Australlian ACSI 33

The Australian Government Information and Communications Technology Security Manual (also known as ACSI 33) has been developed by the Defense Signals Directorate (DSD) to provide policies and guidance to Australian Government agencies on how to protect their Information Technology, and Communications systems. The Protective Security Manual, issued by the Attorney-General's Department, provides guidance on protective security policies, principles, standards, and procedures to be followed by all Australian Government agencies for the protection of official resources.

VSITR

The German Federal office for IT Security released the VSITR standard, which overwrites the hard drive with 7 passes.

T.4

Data compression specification for fax transmissions by ITU-T (International Telecommunication Union).

MH

Abbreviation of Modified Huffman coding. This is an encoding method to compress for storing TIFF type files. It is mainly used for fax transmission.

MR

Abbreviation of Modified Relative Element Address Designate MH coding.

MMR

Abbreviation of Modified Modified Relative Element Address Designate MH coding. More advanced type than MR coding.

1.7 Acronyms

This section defines the meanings of acronyms used throughout this Security Target (ST) document.

Table 5: Acronyms

	Definition	
CC	Common Criteria for Information Technology Security Evaluation	
CEM	Common Methodology for Information Technology Security Evaluation	
EAL	Evaluation Assurance Level	
HDD	Hard Disk Drive	
ISO	International Standards Organization	
IT	Information Technology	
LUI	Local User Interface	
MFP	Multi-Function Peripheral	
OSP	Organizational Security Policy	
PP	Protection Profile	
PPM	Pages Per Minute	
PSTN	Public Switched Telephone Network	
SAR	Security Assurance Requirement	
SFP	Security Function Policy	
SFR	Security Functional Requirement	
ST	Security Target	
TOE	Target of Evaluation	
TSF	TOE Security Functionality	
UI	User Interface	
RUI, Remote UI	Remote User Interface	
MMR	Modified Modified READ coding	
MR	Modified READ Coding	
MH	Modified Huffman coding	

1.8 Organization

Chapter 1 introduces the overview of Security Target, which includes references of Security Target, reference of the TOE, the TOE overview, and the TOE description.

Chapter 2 includes conformance claims on the Common Criteria, Protection Profile, package, and provides a rationale on the claims.

Chapter 3 defines security problems based on the TOE, security threats, security policies of the organization, and assumptions from the TOE or the TOE operational environment point of view.

Chapter 4 describes TOE security objectives for corresponding with recognized threats, performing the security policy of the organization, and supporting the assumptions. It also describes security objectives about the TOE operational environment.

Chapter 5 describes the extended component definition.

Chapter 6 describes security functional requirements and security assurance requirements that satisfy the security objectives.

Chapter 7 describes how the TOE satisfies the security functional requirements.

2 Conformance Claims

This chapter describes how the Security Target conforms to the Common Criteria, Protection Profile and Package.

2.1 Conformance to Common Criteria

This Security Target conforms to the following Common Criteria:

Common Criteria Identification

- Common Criteria for information Technology Security Evaluation, Part 1: Introduction and general model, version 3.1r4, 2012. 9, CCMB-2012-09-001
- Common Criteria for Information Technology Security Evaluation, Part 2: SFR (Security Functional Requirement), version 3.1r4, 2012. 9, CCMB-2012-09-002
- Common Criteria for Information Technology Security Evaluation, Part 3: SAR (Security Assurance Requirement), version 3.1r4, 2012. 9, CCMB-2012-09-003

Common Criteria Conformance

- Common Criteria for Information Technology Security Evaluation, Part 2 extended
- Common Criteria for Information Technology Security Evaluation, Part 3 conformant

2.2 Conformance to Protection Profiles

This Security Target conforms to the following Protection Profile:

Protection Profile Identification

- Title: 2600.1, Protection Profile for Hardcopy Devices, Operational Environment A
- Version: 1.0 dated June 2009

Protection Profile Conformance

- The PP to which this ST and TOE are demonstrable conformant is:
 - Title: 2600.1, Protection Profile for Hardcopy Devices, Operational Environment A
 - Version: 1.0 dated June 2009
- This ST is package-conformant to and package-augmented by the following SFR packages:
 - 2600.1-PRT conformant
 - 2600.1-SCN conformant
 - 2600.1-CPY conformant
 - 2600.1-FAX conformant
 - 2600.1-SMI conformant

2.3 Conformance to Packages

This Security Target conforms to the following Package.

- Assurance Package: EAL3 augmented by ALC_FLR.2
- 2600.1-PRT, SFR Package for Hardcopy Device Print Functions, Operational Environment A Package version: 1.0, dated June 2009
- 2600.1-SCN, SFR Package for Hardcopy Device Scan Functions, Operational Environment A Package version: 1.0, dated June 2009
- 2600.1-CPY, SFR Package for Hardcopy Device Copy Functions, Operational Environment A Package version: 1.0, dated June 2009
- 2600.1-FAX, SFR Package for Hardcopy Device Fax Functions, Operational Environment A Package version: 1.0, dated June 2009
- 2600.1-SMI, SFR Package for Hardcopy Device Shared-medium Interface Functions, Operational Environment A Package version: 1.0, dated June 2009

2.4 Conformance Claim Rationale

Protection Profile conformance method: "Demonstrable Conformance to the Security Problem Definition (APE_SPD), Security Objectives (APE_OBJ), Extended Components Definitions (APE_ECD), and the Common Security Functional Requirements (APE_REQ)"

[Note] This ST must provide adequate rationale to demonstrate that the ST is "equivalent or more restrictive" than the PP to which this ST is claiming conformance.

The PP conformance claim rationale is as follows:

2.4.1 Security Problem Definition Related Conformance Claim Rationale

The security problem related conformance claim rationale is as shown in Table 6, Table 7 and Table 8 below:

Table 6: Security Problem Definition Related Conformance Claim Rationale - Threats

Threat	Rationale
T.DOC.DIS	Equal to the PP: the threats in this ST are defined the same as the PP. Therefore, it satisfies the "demonstrable conformance".
T.DOC.ALT	11. Therefore, it satisfies the demonstratic comormance.
T.FUNC.ALT	
T.PROT.ALT	
T.CONF.DIS	

Threat	Rationale
T.CONF.ALT	

Table 7: Security Problems Definition Related Conformance Claim Rationale
- Organizational Security Policies

Organizational Security Policy	Rationale
P.USER.AUTHORIZATION	Equal to the PP: the security policies in this ST are defined the same as the PP. Therefore, it satisfies the "demonstrable"
P.SOFTWARE.VERIFICATION	conformance".
P.AUDIT.LOGGING	
P.INTERFACE.MANAGEMENT	

Table 8: Security Problems Definition Related Conformance Claim Rationale - Assumptions

Assumption	Rationale
A.ACCESS.MANAGED	Equal to the PP: the assumptions in this ST are defined the same as the PP. Therefore, it satisfies the "demonstrable
A.USER.TRAINING	conformance".
A.ADMIN.TRAINING	
A.ADMIN.TRUST	

2.4.2 Security Objectives Related Conformance Claim Rationale

The security objectives related conformance claim rationale is as shown in Table 9 and Table 10 below:

Table 9: Security Objectives Related Conformance Claim Rationale
- Security Objectives for the TOE

Security Objectives for TOE	Rationale
O.DOC.NO_DIS	Equal to the PP: the security objectives in this ST are defined the same as the PP. Therefore, it satisfies the "demonstrable"
O.DOC.NO_ALT	conformance".
O.FUNC.NO_ALT	
O.PROT.NO_ALT	

Security Objectives for TOE	Rationale
O.CONF.NO_DIS	
O.CONF.NO_ALT	
O.USER.AUTHORIZED	
O.INTERFACE.MANAGED	
O.SOFTWARE.VERIFIED	
O.AUDIT.LOGGED	
O.AUDIT_STORAGE.PROTECTED	Equal to the PP: the security objectives in this ST are defined the same as the PP. If the TOE provides an internal capability to
O.AUDIT_ACCESS.AUTHORIZED	provide access to audit records, then the ST Author should add these objectives. It is described APPLICATION NOTE 5 in the PP. Therefore, it satisfies the "demonstrable conformance"

Table 10: Security Objectives related Conformance Claim Rationale
- Security Objectives for the Operational Environment

Security Objectives for Operational Environment	Rationale
OE.PHYSICAL.MANAGED	Equal to the PP: the security objectives in this ST are defined the same as the PP. Therefore, it satisfies the "demonstrable"
OE.USER.AUTHORIZED	conformance".
OE.USER.TRAINED	
OE.ADMIN.TRAINED	
OE.ADMIN.TRUSTED	
OE.AUDIT.REVIEWED	
OE.AUDIT_STORAGE.PROTECTED	
OE.AUDIT_ACCESS.AUTHORIZED	
OE.INTERFACE.MANAGED	

2.4.3 Security Functional Requirements related Conformance Claim Rationale

The security functional requirements related conformance claim rationale is as shown in Table 11 below:

Table 11: Security Functional Requirements related Conformance Claim Rationale

Category	PP SFR	ST SFR	Rationale
Common	FAU_GEN.1	FAU_GEN.1	Equal to the PP: in this ST, the
Requirements from the PP	FAU_GEN.2	FAU_GEN.2	operations allowed in the PP on SFR were performed. It satisfies the "demonstrable conformance".
	FDP_ACC.1(a)	FDP_ACC.1(1)	the demonstrable comormance.
	FDP_ACC.1(b)	FDP_ACC.1(2)	
	FDP_ACF.1(a)	FDP_ACF.1(1)	
	FDP_ACF.1(b)	FDP_ACF.1(2)	
	FDP_RIP.1	FDP_RIP.1	
	FIA_ATD.1	FIA_ATD.1	
	FIA_UAU.1	FIA_UAU.1	
	FIA_UID.1	FIA_UID.1	
	FIA_USB.1	FIA_USB.1	
	FMT_MSA.1(a)(b)	FMT_MSA.1(1)(2)	
	FMT_MSA.3(a)(b)	FMT_MSA.3(1)(2)	
	FMT_MTD.1	FMT_MTD.1	
	FMT_SMF.1	FMT_SMF.1	
	FMT_SMR.1	FMT_SMR.1	
	FPT_TST.1	FPT_TST.1	
	FTA_SSL.3	FTA_SSL.3	
	FPT_STM.1	FPT_STM.1	
PRT Package	FDP_ACC.1	FDP_ACC.1(3)	Equal to the PP: in this ST, the
Requirements from the PP	FDP_ACF.1	FDP_ACF.1(3)	operations allowed in the PP on SFR were performed. It satisfies the "demonstrable conformance".
SCN Package	FDP_ACC.1	FDP_ACC.1(3)	the demonstrable comormance.
Requirements from the PP	FDP_ACF.1	FDP_ACF.1(3)	
CPY Package	FDP_ACC.1	FDP_ACC.1(3)	
Requirements from the PP	FDP_ACF.1	FDP_ACF.1(3)	
FAX	FDP_ACC.1	FDP_ACC.1(3)	

Category	PP SFR	ST SFR	Rationale
Package Requirements from the PP	FDP_ACF.1	FDP_ACF.1(3)	
SMI Package	FAU_GEN.1	FAU_GEN.1	
Requirements from the PP	FPT_FDI_EXP.1	FPT_FDI_EXP.1	
	FTP_ITC.1	FTP_ITC.1	
Addition	-	FAU_SAR.1	These SFRs are augmented
	-	FAU_SAR.2	according to PP APPLICATION NOTE 5 and 7 in order for the TOE to maintain and manage the
	-	FAU_STG.1	audit logs.
	-	FAU_STG.4	
	-	FIA_AFL.1	These SFR are augmented
	-	FIA_UAU.7	according to PP Application Note 36.
	-	FMT_MSA.1(3)	This SFR is augmented according to PP Application Note 78.
	-	FMT_MSA.3(3)	This SFR is augmented according to PP Application Note 78, 83, 89, 93, and 98
		FCS_CKM.1	These SFR are augmented to
	-	FCS_CKM.4	protect the User data and TSF data against unauthorized disclosure or alteration. These augmented SFRs
	-	FCS_COP.1	do not affect the PP SFR. Rather, it is more restrictive than the PP, Therefore, it satisfies the "demonstrable conformance"
	-	FMT_MSA.1(4)	
	-	FMT_MSA.3(4)	These SFRs are augmented to enforce the interface by requiring
		FDP_IFC.2	network access control and management. These augmented
		FDP_IFF.1	SFRs do not affect the PP SFR. Rather, it is more restrictive than the PP, Therefore, it satisfies the "demonstrable conformance"

2.4.4 Security Assurance Requirements related Conformance Claim Rationale

The security assurance requirements related conformance claim rationale is as shown in Table 12 below:

Table 12: Security Assurance Requirements related Conformance Claim Rationale

PP SAR	ST SAR	Rationale
Assurance Package: EAL3 augmented by ALC_FLR.2	Assurance Package: EAL3 augmented by ALC_FLR.2	Equal to the PP. Therefore, it satisfies the "demonstrable conformance".

2.4.5 TOE type related Conformance Claim Rationale

This section demonstrates that the TOE type is consistent with the TOE type in the PPs for which conformance is being claimed.

Table 13: TOE type related Conformance Claim Rationale

TOE Type [PP]	ТОЕ Туре	Rationale
The Hardcopy Devices (HCDs) considered in this Protection Profile are used for the purpose of converting hardcopy documents into digital form (scanning), converting digital documents into hardcopy form (printing), transmitting hardcopy documents over telephone lines (faxing), or duplicating hardcopy documents (copying). Hardcopy documents are commonly in paper form, but they can also take other forms, such as positive or negative transparencies or film.	The TOE is MFPs (Multi-Function Peripherals) as an IT product	The TOE controls the operation of the whole MFP including copy, print, scan, and fax jobs on the MFP controller. Therefore, the TOE type is consistent with the PP, and satisfies the "demonstrable conformance".

3 Security Problem Definition

This chapter defines assumptions, organizational security policies, and threats intended for the TOE and TOE operational environments to manage.

3.1 Threats agents

The threats agents are users that can adversely access the internal asset or harm the internal asset in an abnormal way. The threats have an attacker possessing a basic attack potential, standard equipment, and motive. The threats that are described in this chapter will be resolved by security objectives in chapter 4.

The following are the threat agents defined in this ST:

- Persons who are not permitted to use the TOE who may attempt to use the TOE.
- Persons who are authorized to use the TOE who may attempt to use TOE functions for which they are not authorized.
- Persons who are authorized to use the TOE who may attempt to access data in ways for which they are not authorized.
- Persons who unintentionally cause a software malfunction that may expose the TOE to unanticipated threats.

3.1.1 Threats to TOE Assets

The threats taken from the PP to which this Security Target conforms are as shown in Table 14 and Table 15 (Refer to chapter 6 about affected asset):

Table 14: Threats to User Data for the TOE

Threats	Affected Asset	Description
T.DOC.DIS	D.DOC	User Document Data may be disclosed to unauthorized persons
T.DOC.ALT	D.DOC	User Document Data may be altered by unauthorized persons
T.FUNC.ALT	D.FUNC	User Function Data may be altered by unauthorized persons

Table 15: Threats to TSF Data for the TOE

Threats	Affected Asset	Description
T.PROT.ALT	D.PROT	TSF Protected Data may be altered by unauthorized persons
T.CONF.DIS	D.CONF	TSF Confidential Data may be disclosed to unauthorized persons
T.CONF.ALT	D.CONF	TSF Confidential Data may be altered by unauthorized persons

3.2 Organizational Security Policies

This chapter describes the Organizational Security Policies (OSPs) that apply to the TOE. OSPs are used to provide a basis for Security Objectives that are commonly desired by TOE Owners in this operational environment but for which it is not practical to universally define the assets being protected or the threats to those assets.

This Security Target conforms to all organizational security policies mentioned in the PP. There are no additional organizational security policies in this Security Target.

Name **Definition** P.USER.AUTHORIZATION To preserve operational accountability and security, Users will be authorized to use the TOE only as permitted by the TOE Owner. P.SOFTWARE.VERIFICATION To detect corruption of the executable code in the TSF, procedures will exist to self-verify executable code in the TSF. P.AUDIT.LOGGING To preserve operational accountability and security, records that provide an audit trail of TOE use and security-relevant events will be created, maintained, and protected from unauthorized disclosure or alteration, and will be reviewed by authorized personnel. P.INTERFACE.MANAGEMENT To prevent unauthorized use of the external interfaces of the TOE, operation of those interfaces will be controlled by the TOE and its IT

Table 16: Organizational Security Policies

3.3 Assumptions

The following conditions are assumed to exist in the operational environment of the TOE.

environment.

This Security Target conforms to all assumptions in the PP.

3.3.1 Assumptions for the TOE

The assumptions taken from the PP to which this Security Target conforms are as shown in the following Table 17.

Table 17: Assumptions for the TOE

Assumption	Definition
A.ACCESS.MANAGED	The TOE is located in a restricted or monitored environment that provides protection from unmanaged access to the physical components and data interfaces of the TOE.
A.USER.TRAINING	TOE Users are aware of the security policies and procedures of their

Assumption	Definition
	organization and are trained and competent to follow those policies and procedures.
A.ADMIN.TRAINING	Administrators are aware of the security policies and procedures of their organization, are trained and competent to follow the manufacturer's guidance and documentation, and to correctly configure and operate the TOE in accordance with those policies and procedures.
A.ADMIN.TRUST	Administrators do not use their privileged access rights for malicious purposes.

4 Security Objectives

The security objectives are categorized into two parts:

- The security objectives for the TOE are to meet the goal to counter all threats and enforce all organizational security policies defined in this ST.
- The security objectives for the operational environment are based on technical/ procedural measures supported by the IT environment and the non-IT environment for the TOE to provide the security functionalities correctly.

4.1 Security Objectives for the TOE

This section identifies and describes the security objectives for the TOE. This Security Target takes all the security objectives for the TOE from the PP.

4.1.1 Security Objectives for the TOE

This section describes the Security Objectives that the TOE shall fulfill. They are completely the same as the PP.

Table 18: Security Objectives for the TOE

Objective	Definition
O.DOC.NO_DIS	The TOE shall protect User Document Data from unauthorized disclosure.
O.DOC.NO_ALT	The TOE shall protect User Document Data from unauthorized alteration.
O.FUNC.NO_ALT	The TOE shall protect User Function Data from unauthorized alteration.
O.PROT.NO_ALT	The TOE shall protect TSF Protected Data from unauthorized alteration.
O.CONF.NO_DIS	The TOE shall protect TSF Confidential Data from unauthorized disclosure.
O.CONF.NO_ALT	The TOE shall protect TSF Confidential Data from unauthorized alteration.
O.USER.AUTHORIZED	The TOE shall require identification and authentication of Users and shall ensure that Users are authorized in accordance with security policies before allowing them to use the TOE.
O.INTERFACE.MANAGED	The TOE shall manage the operation of external interfaces in accordance with security policies.
O.SOFTWARE.VERIFIED	The TOE shall provide procedures to self-verify executable code in the TSF.
O.AUDIT.LOGGED	The TOE shall create and maintain a log of TOE use and security-relevant events and prevent its unauthorized disclosure or alteration.

4.1.2 Security Objectives for the TOE (Additional)

The security objectives for the TOE additionally defined are as follows:

Table 19: Security Objectives for the TOE (Additional)

Objective	Definition
O.AUDIT_STORAGE.PROTECTED	The TOE shall protect audit records from unauthorized access, deletion and modification.
O.AUDIT_ACCESS.AUTHORIZED	The TOE shall allow access to audit records only by authorized persons.

4.2 Security Objectives for Operational Environment

This section describes the Security Objectives that must be fulfilled by technical and procedural measures in the operational environment of the TOE. This Security Target conforms to the security objectives for the operational environment included in the PP.

4.2.1 Security Objectives for Operational Environment

The security objectives for the operational environment taken from the PP to which this Security Target conforms are as shown in the following Table 20 (they are completely the same as the PP):

Table 20: Security Objectives for Operational Environment

Objective	Definition
OE.AUDIT_STORAGE.PROTECTED	If audit records are exported from the TOE to another trusted IT product, the TOE Owner shall ensure that those records are protected from unauthorized access, deletion, and modification.
OE.AUDIT_ACCESS.AUTHORIZED	If audit records generated by the TOE are exported from the TOE to another trusted IT product, the TOE Owner shall ensure that those records can be accessed in order to detect potential security violations and only by authorized persons.
OE.INTERFACE.MANAGED	The IT environment shall provide protection from unmanaged access to TOE external interfaces.
OE.PHYSICAL.MANAGED	The TOE shall be placed in a secure or monitored area that provides protection from unmanaged physical access to the TOE.
OE.USER.AUTHORIZED	The TOE Owner shall grant permission to Users to be authorized to use the TOE according to the security policies and procedures of their organization.

Objective	Definition
OE.USER.TRAINED	The TOE Owner shall ensure that TOE Administrators are aware of the security policies and procedures of their organization and have the training and competency to follow those policies and procedures.
OE.ADMIN.TRAINED	The TOE Owner shall ensure that TOE Administrators are aware of the security policies and procedures of their organization; have the training, competency, and time to follow the manufacturer's guidance and documentation; and correctly configure and operate the TOE in accordance with those policies and procedures.
OE.ADMIN.TRUSTED	The TOE Owner shall establish trust that TOE Administrators will not use their privileged access rights for malicious purposes.
OE.AUDIT.REVIEWED	The TOE Owner shall ensure that audit logs are reviewed at appropriate intervals for security violations or unusual patterns of activity.

4.3 Security Objectives Rationale

This section demonstrates that each threat, organizational security policy, and assumption is mitigated by at least one security objective and that those security objectives counter the threats, enforce the policies, and uphold the assumptions. Table 21 shows the correspondences of security objectives, assumptions, threats, and organizational security policies. Table 22 shows that each security problem is covered by the defined security objectives.

Table 21: Completeness of Security Objectives

Threats/	Objective																				
Policies/ Assumptions	O.DOC.NO_DIS	O.DOC.NO_ALT	O.FUNC.NO_ALT	O.PROT.NO_ALT	O.CONF.NO_DIS	O.CONF.NO_ALT	O.USER.AUTHORIZED	OE.USER.AUTHORIZED	O.SOFTWARE.VERIFIED	O.AUDIT.LOGGED	O.AUDIT_STORAGE.PROTECT	O.AUDIT_ACCESS.AUTHORIZE	OE.AUDIT_STORAGE.PROTEC	OE.AUDIT_ACCESS.AUTHORIZ	OE.AUDIT.REVIEWED	OE.INTERFACE.MANAGED	OE.PHYSICAL.MANAGED	O.INTERFACE.MANAGED	OE.USER.TRAINED	OE.ADMIN.TRAINED	OE.ADMIN.TRUSTED
T.DOC.DIS	✓						✓	✓													
T.DOC.ALT		✓					✓	✓													
T.FUNC.ALT			✓				✓	✓													
T.PROT.ALT				✓			✓	✓													
T.CONF.DIS					✓		✓	✓													
T.CONF.ALT						✓	✓	✓													
P.USER.AUTHORI ZATION							✓	✓													
P.SOFTWARE.VE RIFICATION									✓												
P.AUDIT.LOGGIN G										✓	✓	✓	✓	✓	✓						
P.INTERFACE.M ANAGEMENT																✓		✓			
A.ACCESS.MANA GED																	→				
A.USER.TRAININ G																			✓		
A.ADMIN.TRAINI NG																				✓	
A.ADMIN.TRUST																					✓

Table 22: Sufficiency of Security Objectives

Threats, Policies, and Assumptions	Summary	Objectives and Rationale
T.DOC.DIS	User Document Data may be	O.DOC.NO_DIS protects D.DOC from
	disclosed to unauthorized persons	unauthorized disclosure
		O.USER.AUTHORIZED establishes user
		identification and authentication as the basis for
		authorization
		OE.USER.AUTHORIZED establishes
		responsibility of the TOE Owner to appropriately
		grant authorization
T.DOC.ALT	User Document Data may be	O.DOC.NO_ALT protects D.DOC from
	altered by unauthorized persons	unauthorized alteration
		O.USER.AUTHORIZED establishes user
		identification and authentication as the basis for
		authorization
		OE.USER.AUTHORIZED establishes
		responsibility of the TOE Owner to appropriately
		grant authorization
T.FUNC.ALT	User Function Data may be	O.FUNC.NO_ALT protects D.FUNC from
THE OTTEMBE	altered by unauthorized persons	unauthorized alteration
	ancrea by unaumorized persons	O.USER.AUTHORIZED establishes user
		identification and authentication as the basis for
		authorization
		OE.USER.AUTHORIZED establishes
		responsibility of the TOE Owner to appropriately
		grant authorization
T.PROT.ALT	TSF Protected Data may be	O.PROT.NO_ALT protects D.PROT from
1.PKU1.AL1		unauthorized alteration
	altered by unauthorized persons	O.USER.AUTHORIZED establishes user
		identification and authentication as the basis for
		authorization
		OE.USER.AUTHORIZED establishes
		responsibility of the TOE Owner to appropriately
		grant authorization
T.CONF.DIS	TSF Confidential Data may be	O.CONF.NO_DIS protects D.CONF from
	disclosed to unauthorized persons	unauthorized disclosure.
		O.USER.AUTHORIZED establishes user
		identification and authentication as the basis for
		authorization.
		OE.USER.AUTHORIZED establishes
		OE.USER.AUTHORIZED establishes responsibility of the TOE Owner to appropriately
		OE.USER.AUTHORIZED establishes responsibility of the TOE Owner to appropriately grant authorization.
T.CONF.ALT	TSF Confidential Data may be	OE.USER.AUTHORIZED establishes responsibility of the TOE Owner to appropriately grant authorization. O.CONF.NO_ALT protects D.CONF from
T.CONF.ALT	TSF Confidential Data may be altered by unauthorized persons	OE.USER.AUTHORIZED establishes responsibility of the TOE Owner to appropriately grant authorization. O.CONF.NO_ALT protects D.CONF from unauthorized alteration.
T.CONF.ALT	•	OE.USER.AUTHORIZED establishes responsibility of the TOE Owner to appropriately grant authorization. O.CONF.NO_ALT protects D.CONF from unauthorized alteration. O.USER.AUTHORIZED establishes user
T.CONF.ALT	•	OE.USER.AUTHORIZED establishes responsibility of the TOE Owner to appropriately grant authorization. O.CONF.NO_ALT protects D.CONF from unauthorized alteration. O.USER.AUTHORIZED establishes user identification and authentication as the basis for
T.CONF.ALT	•	OE.USER.AUTHORIZED establishes responsibility of the TOE Owner to appropriately grant authorization. O.CONF.NO_ALT protects D.CONF from unauthorized alteration. O.USER.AUTHORIZED establishes user identification and authentication as the basis for authorization.
T.CONF.ALT	•	OE.USER.AUTHORIZED establishes responsibility of the TOE Owner to appropriately grant authorization. O.CONF.NO_ALT protects D.CONF from unauthorized alteration. O.USER.AUTHORIZED establishes user identification and authentication as the basis for authorization. OE.USER.AUTHORIZED establishes
T.CONF.ALT	•	OE.USER.AUTHORIZED establishes responsibility of the TOE Owner to appropriately grant authorization. O.CONF.NO_ALT protects D.CONF from unauthorized alteration. O.USER.AUTHORIZED establishes user identification and authentication as the basis for authorization.
T.CONF.ALT	•	OE.USER.AUTHORIZED establishes responsibility of the TOE Owner to appropriately grant authorization. O.CONF.NO_ALT protects D.CONF from unauthorized alteration. O.USER.AUTHORIZED establishes user identification and authentication as the basis for authorization. OE.USER.AUTHORIZED establishes
	•	OE.USER.AUTHORIZED establishes responsibility of the TOE Owner to appropriately grant authorization. O.CONF.NO_ALT protects D.CONF from unauthorized alteration. O.USER.AUTHORIZED establishes user identification and authentication as the basis for authorization. OE.USER.AUTHORIZED establishes responsibility of the TOE Owner to appropriately
	altered by unauthorized persons	OE.USER.AUTHORIZED establishes responsibility of the TOE Owner to appropriately grant authorization. O.CONF.NO_ALT protects D.CONF from unauthorized alteration. O.USER.AUTHORIZED establishes user identification and authentication as the basis for authorization. OE.USER.AUTHORIZED establishes responsibility of the TOE Owner to appropriately grant authorization.
P.USER.AUTHORIZ	altered by unauthorized persons Users will be authorized to use	OE.USER.AUTHORIZED establishes responsibility of the TOE Owner to appropriately grant authorization. O.CONF.NO_ALT protects D.CONF from unauthorized alteration. O.USER.AUTHORIZED establishes user identification and authentication as the basis for authorization. OE.USER.AUTHORIZED establishes responsibility of the TOE Owner to appropriately grant authorization. O.USER.AUTHORIZED establishes user identification and authentication as the basis for
P.USER.AUTHORIZ	altered by unauthorized persons Users will be authorized to use	OE.USER.AUTHORIZED establishes responsibility of the TOE Owner to appropriately grant authorization. O.CONF.NO_ALT protects D.CONF from unauthorized alteration. O.USER.AUTHORIZED establishes user identification and authentication as the basis for authorization. OE.USER.AUTHORIZED establishes responsibility of the TOE Owner to appropriately grant authorization. O.USER.AUTHORIZED establishes user identification and authentication as the basis for authorization to use the TOE.
P.USER.AUTHORIZ	altered by unauthorized persons Users will be authorized to use	OE.USER.AUTHORIZED establishes responsibility of the TOE Owner to appropriately grant authorization. O.CONF.NO_ALT protects D.CONF from unauthorized alteration. O.USER.AUTHORIZED establishes user identification and authentication as the basis for authorization. OE.USER.AUTHORIZED establishes responsibility of the TOE Owner to appropriately grant authorization. O.USER.AUTHORIZED establishes user identification and authentication as the basis for

Threats, Policies, and Assumptions	Summary	Objectives and Rationale
P.SOFTWARE.VERIF ICATION	Procedures will exist to self- verify executable code in the TSF	O.SOFTWARE.VERIFIED provides procedures to self-verify executable code in the TSF.
P.AUDIT.LOGGING	An audit trail of TOE use and security-relevant events will be created, maintained, protected, and reviewed	O.AUDIT.LOGGED creates and maintains a log of TOE use and security-relevant events, and prevents unauthorized disclosure or alteration O.AUDIT_STORAGE.PROTEDTED protects audit records from unauthorized access, deletion, and modification. O.AUDIT_ACCESS.AUTHORIZED allows the access of audit records only by authorized persons, OE.AUDIT_STORAGE.PROTECTED protects exported audit records from unauthorized access, deletion and modification, OE.AUDIT_ACCESS.AUTHORIZED establishes responsibility of the TOE Owner to provide appropriate access to exported audit records. OE.AUDIT.REVIEWED establishes responsibility of the TOE Owner to ensure that audit logs are appropriately reviewed.
P.INTERFACAE.MA NAGEMENT	Operation of external interfaces will be controlled by the TOE and its IT environment	O.INTERFACE.MANAGED manages the operation of external interfaces in accordance with security policies. OE.INTERFACE.MANAGED establishes a protected environment for TOE external interfaces
A.ACCESS.MANAGE D	The TOE environment provides protection from unmanaged access to the physical components and data interfaces of the TOE	OE.PHYSICAL.MANAGED establishes a protected physical environment for the TOE.
A.ADMIN.TRAININ G	Administrators are aware of and trained to follow security policies and procedures	OE.ADMIN.TRAINED establishes responsibility of the TOE Owner to provide appropriate Administrator training.
A.ADMIN.TRUST	Administrators do not use their privileged access rights for malicious purposes	OE.ADMIN.TRUST establishes responsibility of the TOE Owner to have a trusted relationship with Administrators.
A.USER.TRAINING	TOE Users are aware of and trained to follow security policies and procedures	OE.USER.TRAINED establishes responsibility of the TOE Owner to provide appropriate user training.

5 Extended Component Definition

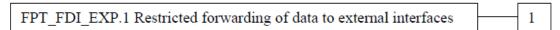
5.1 FPT FDI EXP Restricted forwarding of data to external interfaces

Family behaviour:

This family defines requirements for the TSF to restrict direct forwarding of information from one external interface to another external interface.

Many products receive information on specific external interfaces and are intended to transform and process this information before it is transmitted on another external interface. However, some products may provide the capability for attackers to misuse external interfaces to violate the security of the TOE or devices that are connected to the TOE's external interfaces. Therefore, direct forwarding of unprocessed data between different external interfaces is forbidden unless explicitly allowed by an authorized administrative role. The family FPT_FDI_EXP has been defined to specify this kind of functionality.

Component leveling:



FPT_FDI_EXP.1 Restricted forwarding of data to external interfaces provides for the functionality to require TSF controlled processing of data received over defined external interfaces before these data are sent out on another external interface. Direct forwarding of data from one external interface to another one requires explicit allowance by an authorized administrative role.

Management: FPT_FDI_EXP.1

The following actions could be considered for the management functions in FMT:

- a) Definition of the role(s) that are allowed to perform the management activities
- b) Management of the conditions under which direct forwarding can be allowed by an administrative role
- c) Revocation of such an allowance

Audit: FPT_FDI_EXP.1

The following actions should be auditable if FAU_GEN Security Audit Data Generation is included in the ST:

There are no auditable events foreseen.

Rationale:

Quite often, a TOE is supposed to perform specific checks and process data received on one external interface before such (processed) data are allowed to be transferred to another external interface. Examples are firewall systems but also other systems that require a specific work flow for the incoming data before it can be transferred. Direct forwarding of such data (i.e., without processing the

data first) between different external interfaces is therefore a function that—if allowed at all—can only be allowed by an authorized role.

It has been viewed as useful to have this functionality as a single component that allows specifying the property to disallow direct forwarding and require that only an authorized role can allow this. Since this is a function that is quite common for a number of products, it has been viewed as useful to define an extended component.

The Common Criteria defines attribute-based control of user data flow in its FDP class. However, in this Protection Profile, the authors needed to express the control of both user data and TSF data flow using administrative control instead of attribute-based control. It was found that using FDP_IFF and FDP_IFC for this purpose resulted in SFRs that were either too implementation-specific for a Protection Profile or too unwieldy for refinement in a Security Target. Therefore, the authors decided to define an extended component to address this functionality.

This extended component protects both user data and TSF data, and it could therefore be placed in either the FDP or the FPT class. Since its purpose is to protect the TOE from misuse, the authors believed that it was most appropriate to place it in the FPT class. It did not fit well in any of the existing families in either class, and this led the authors to define a new family with just one member.

FPT_FDI_EXP.1 Restricted forwarding of data to external interfaces

Hierarchical to: No other components

Dependencies: FMT_SMF.1 Specification of Management Functions

FMT_SMR.1 Security roles

FPT_FDI_EXP.1.1 The TSF shall provide the capability to restrict data received on [assignment: *list of external interfaces*] from being forwarded without further processing by the TSF to [assignment: *list of external interfaces*].

6 Security Requirements

This Security Target defines the subjects (user), objects, operations, security attributes, external entities, and other conditions used in the security requirements as follows:

Users

Users are entities that are external to the TOE and interact with the TOE. There may be two types of Users: Normal and Administrator.

Table 23: Users

	Designation	Definition
U.USER		Any authorized User
	U.NORMAL	A User who is authorized to perform User Document Data processing functions of the TOE
	U.ADMINISTRATOR	A User who has been specifically granted the authority to manage some portion or all of the TOE and whose actions may affect the TOE security policy (TSP). Administrators may possess special privileges that provide capabilities to override portions of the TSP.

Objects (Assets)

Objects are passive entities in the TOE, that contain or receive information, and upon which Subjects perform Operations. In this ST, Objects are equivalent to TOE Assets. There are three types of Objects: User Data, TSF Data, and Functions.

User Data

User Data are data created by and for Users and do not affect the operation of the TOE Security Functionality (TSF). This type of data is composed of two objects: User Document Data and User Function Data.

Table 24: User Data

Designation	Definition
D.DOC	User Document Data consist of the information contained in a user's document. This includes the original document itself (in either hardcopy or electronic form), image data, or residually-stored data created by the hardcopy device while processing an original document and printed hardcopy output.
D.FUNC	User Function Data are the information about a user's document or job to be processed by the TOE.

TSF Data

TSF Data are data created by and for the TOE and that might affect the operation of the TOE. This type of data is composed of two objects: TSF Protected Data and TSF Confidential Data.

Table 25: TSF Data

Designation	Definition
D.PROT	TSF Protected Data are assets for which alteration by a User who is neither an Administrator nor the owner of the data would have an effect on the operational security of the TOE but for which disclosure is acceptable.
D.CONF	TSF Confidential Data are assets for which neither disclosure nor alteration by a User who is neither an Administrator nor the owner of the data would have an effect on the operational security of the TOE.

A list of the TSF data used in this TOE is given in Table 26.

Table 26: TSF Data

TSF Data	D.CONF	D.PROT
Kerberos Server Configuration	✓	
SMB Server Configuration	✓	
LDAP Server Configuration	✓	
FTP Server Configuration	✓	
SMTP Server Configuration	✓	
Address Books		✓
Log- in Identification Configuration (Password Expiration Period, Password Policy)	*	
Log in Restriction Configuration (Minutes, No. of attempt, Lock period)	*	
Log out Policy (Logout Time)	✓	
User Role (Authority)		✓
External User Role		✓
User Profile (ID, Group)		✓
User Profile (Password)	✓	
Group Profile (Name, Role)		✓
Audit Log Data	✓	

Network Protocol and Port Configuration		✓
Digital Certificate	✓	
IPv4/IPv6 Filtering Address	✓	
MAC Filtering Address	✓	
Image Overwrite Configuration	✓	
Encryption Key Data	✓	
Scan/Fax/SMB/E-mail destination lists	✓	
Job status log		✓
Credentials for accessing external devices (LDAP, SMB, Kerberos, FTP, E-mail)	✓	

Functions

Functions perform processing, storage, and transmission of data that may be present in the MFP products.

Table 27: Functions

	Definition
F.PRT	Printing: a function in which electronic document input is converted to physical document output
F.SCN	Scanning: a function in which physical document input is converted to electronic document output
F.CPY	Copying: a function in which physical document input is duplicated to physical document output
F.FAX	Faxing: a function in which physical document input is converted to a telephone-based document facsimile (fax) transmission, and a function in which a telephone-based document facsimile (fax) reception is converted to physical document output
F.SMI	Shared-medium interface: a function that transmits or receives User Data or TSF Data over a communications medium which, in conventional practice, is or can be simultaneously accessed by multiple users, such as wired network media and most radio-frequency wireless media

Attributes

When a function is performing processing, storage, or transmission of data, the identity of the function is associated with that particular data as a security attribute. This attribute in the TOE model makes it possible to distinguish differences in Security Functional Requirements that depend on the function being performed.

Table 28: Attributes

Designation	Definition		
+PRT	Indicates data that are associated with a print job.		
+SCN	Indicates data that are associated with a scan job.		
+CPY	Indicates data that are associated with a copy job.		
+FAXIN	Indicates data that are associated with an inbound (received) fax job.		
+FAXOUT	Indicates data that are associated with an outbound (sent) fax job.		
+SMI	Indicates data that are transmitted or received over a shared-medium interface.		

Operations

Operations are a specific type of action performed by a Subject on an Object. In this ST, five types of operations are considered: those that result in disclosure of information (Read), those that result in alteration of information (Create, Modify, Delete), and those that invoke a function (Execute).

External Entities

Table 29: External Entities

Designation	Definition
Authentication Server	The authentication servers (Kerberos, LDAP and SMB servers) identify and authenticate U.NORMAL if remote authentication mode is enabled
Storage Server	The TOE sends received fax and scan data to the storage servers (FTP,SMB)

Channels

Channels are the mechanisms through which data can be transferred into and out of the TOE.

- **Private Medium Interface**: mechanisms for exchanging information that use (1) wired or wireless electronic methods over a communications medium which, in conventional practice, is not accessed by multiple simultaneous Users; or, (2) Operator Panel and displays that are part of the TOE. It is an input-output channel.
- Shared Media Interface: Mechanism for transmitting or receiving data that uses wired
 or wireless network or non-network electronic methods over a communications medium
 which, in conventional practice, is or can be simultaneously accessed by multiple users.
- Original Document Handler: mechanisms for transferring User Document Data into the TOE in hardcopy form. It is an input channel.
- Hardcopy Output Handler: mechanisms for transferring User Document Data out of the TOE in hardcopy form. It is an output channel.

6.1 Security Functional Requirements

The security functional requirements defined in this Security Target conform to the PP. Additional security functional requirements in this ST not defined in the PP are based on the functional requirements in Part 2 of the Common Criteria.

Table 30 summarizes the security functional requirements defined by this ST.

Table 30: Security Functional Requirements

Class		Component	Defined in
Security Audit	FAU_GEN.1	Audit data generation	PP
	FAU_GEN.2	User identity association	PP
	FAU_SAR.1	Audit review	This ST additionally
	FAU_SAR.2	Restricted audit review	This ST additionally
	FAU_STG.1	Protected audit trail storage	This ST additionally
	FAU_STG.4	Prevention of audit data loss	This ST additionally
Cryptographic	FCS_CKM.1	Cryptographic key generation	This ST additionally
Support	FCS_CKM.4	Cryptographic key destruction	This ST additionally
	FCS_COP.1	Cryptographic operation	This ST additionally
User Data Protection	FDP_ACC.1(1)(2)(3)	Subset access control	PP PRT package SCN package CPY package FAX package
	FDP_ACF.1(1)(2)(3)	Security attribute based access control	PP PRT package SCN package CPY package FAX package
	FDP_IFC.2	Complete information flow control	This ST additionally
	FDP_IFF.1	Simple security attributes	This ST additionally
	FDP_RIP.1	Subset residual information protection	PP
Identification	FIA_AFL.1	Authentication failure handling	This ST additionally
and Authentication	FIA_ATD.1	User attribute definition	PP
	FIA_UAU.1	Timing of authentication	PP
	FIA_UAU.7	Protected authentication feedback	This ST additionally

Class		Component	Defined in
	FIA_UID.1	Timing of identification	PP
	FIA_USB.1	User-subject binding	PP
Security	FMT_MSA.1(1)(2)	Management of security attributes	PP
Management	FMT_MSA.1(3)(4)	Management of security attributes	This ST additionally
	FMT_MSA.3(1)(2)	Static attribute initialization	PP
	FMT_MSA.3(3)(4)	Static attribute initialization	This ST additionally
	FMT_MTD.1	Management of TSF data	PP
	FMT_SMF.1	Specification of management functions	PP
	FMT_SMR.1	Security roles	PP
Protection of the TSF	FPT_STM.1	Reliable time stamps	PP
	FPT_TST.1	TSF testing	PP
	FPT_FDI_EXP.1	Restricted forwarding of data to external interfaces	PP SMI package
TOE Access	ETA CCL 2	TSE initiated termination	PP
TOE Access	FTA_SSL.3	TSF-initiated termination	rr
Trusted paths/channels	FTP_ITC.1	Inter-TSF trusted channel	PP SMI package

6.1.1 Class FAU: Security Audit

6.1.1.1 FAU_GEN.1 Audit data generation

Hierarchical to: No other components.

Dependencies: FPT_STM.1 Reliable time stamps

FAU_GEN.1.1 The TSF shall be able to generate an audit record of the following auditable events:

- a) Start-up and shutdown of the audit functions;
- b) All auditable events for the *not specified* level of audit; and
- c) All Auditable Events as each is defined for its Audit Level (if one is specified) for the

Relevant SFR in Table 31; [The Auditable Events specified in Table 31 below].

FAU_GEN.1.2 The TSF shall record within each audit record at least the following information:

- a) Date and time of the event, type of event, subject identity (if applicable), and the outcome (success or failure) of the event; and
- b) For each audit event type, based on the auditable event definitions of the functional components included in the PP/ST, for each Relevant SFR listed in Table 31: (1) information as defined by its Audit Level (if one is specified), and (2) all Additional Information (if any is required); [none].

Table 31: Audit data

Auditable Events	Relevant SFR	Audit Level	Additional Information
Job completion	FDP_ACF.1(1)(2)	Not specified	Type of job
Both successful and unsuccessful use of the authentication mechanism	FIA_UAU. 1	Basic	None required
Both successful and unsuccessful use of the identification mechanism	FIA_UID. 1	Basic	Attempted user identity, if available
Termination of an interactive session by the session termination mechanism	FTA_SSL.3	Minimum	None required
Use of the management functions	FMT_SMF.1	Minimum	None required
Modifications to the group of users that are part of a role	FMT_SMR.1	Minimum	None required
Log data access	FMT_MTD.1	Not specified	None required
Manual Image Overwrite	FDP_RIP.1	Not specified	None required
Execution of the TSF self tests and the results of the tests	FPT_TST.1	Not specified	None required
Failure of the trusted channel functions	FTP_ITC.1	Minimum	None required
Change to the time	FPT_STM.1	Minimum	None required

6.1.1.2 FAU_GEN.2 User identity association

Hierarchical to: No other components

Dependencies: FAU_GEN.1 Audit data generation

FIA_UID.1 Timing of identification

FAU_GEN.2.1 For audit events resulting from actions of identified users, the TSF shall be able to associate each auditable event with the identity of the user that caused the event.

Samsung CLX-9252 CLX-9352 CLX-9358 CLX-9358 CLX-9821 CLX-9822 SCX-8230 SCX-8240 SCX-8238 SCX-8248 SCX-8821 SCX-8822 Multi-Function Printers Security Target

6.1.1.3 FAU_SAR.1 Audit review

Hierarchical to: No other components.

Dependencies: FAU_GEN.1 Audit data generation

FAU_SAR.1.1 The TSF shall provide [U.ADMINISTRATOR] with the capability to read [all of

audit information] from the audit records.

FAU_SAR.1.2 The TSF shall provide the audit records in a manner suitable for the user to interpret

the information.

6.1.1.4 FAU_SAR.2 Restricted audit review

Hierarchical to: No other components

Dependencies:

FAU_SAR.1 Audit review

FAU SAR.2.1 The TSF shall prohibit all users read access to the audit records, except those users

that have been granted explicit read-access.

6.1.1.5 FAU_STG.1 Protected audit trail storage

Hierarchical to: No other components

Dependencies:

FAU_GEN.1 Audit data generation

FAU_STG.1.1 The TSF shall protect the stored audit records in the audit trail from unauthorized

deletion.

FAU_STG.1.2 The TSF shall be able to prevent unauthorized modifications to the stored audit

records in the audit trail.

6.1.1.6 FAU_STG.4 Prevention of audit data loss

Hierarchical to: FAU_STG.3 Action in case of possible audit data loss

49

Dependencies: FAU_STG.1 Protected audit trail storage

FAU_STG.4.1 The TSF shall *overwrite the oldest stored audit records* and [none] if the audit trail is full.

6.1.2 Class FCS: Cryptographic support

6.1.2.1 FCS_CKM.1(1) Cryptographic key generation

Hierarchical to: No other components.

Dependencies: [FCS_CKM.2 Cryptographic distribution or

FCS_COP.1 Cryptographic operation]

FCS_CKM.4 Cryptographic key destruction

FCS_CKM.1.1(1) The TSF shall generate cryptographic keys in accordance with a specified cryptographic key generation algorithm [random key generation method] and specified cryptographic key sizes [256-bit] that meet the following: [None].

6.1.2.2 FCS_CKM.4(1) Cryptographic key destruction

Hierarchical to: No other components

Dependencies: [FDP_ITC.1 or FDP_ITC.2 or

FCS_CKM.1Cryptographic key generation]

FCS_CKM.4.1(1) The TSF shall destroy cryptographic keys in accordance with a specified cryptographic key destruction method [an overwrite updates a cryptographic key by overwriting previous cryptographic key with newly generated cryptographic key] that meets the following: [None].

6.1.2.3 FCS COP.1(1) Cryptographic operation

Hierarchical to: No other components

Dependencies: [FDP_ITC.1 or FDP_ITC.2 or

FCS_CKM.1Cryptographic key generation] FCS_CKM.4 Cryptographic key destruction

FCS_COP.1.1(1) The TSF shall perform [encryption/decryption of data in HDD] in accordance with a specified cryptographic algorithm [AES] and cryptographic key sizes [256-bit] that meet the following: [FIPS PUB 197].

6.1.3 Class FDP: User data protection

6.1.3.1 FDP ACC.1(1) Subset access control

Hierarchical to: No other components

Dependencies: FDP_ACF.1 Security attribute based access control

FDP_ACC.1.1(1) The TSF shall enforce the Common Access Control SFP in Table 32 on the list of users as subjects, objects, and operations among subjects and objects covered by the

Common Access Control SFP in Table 32.

6.1.3.2 FDP_ACC.1(2) Subset access control

Hierarchical to: No other components.

Dependencies: FDP_ACF.1 Security attribute based access control

FDP_ACC.1.1(2) The TSF shall enforce the TOE Function Access Control SFP in Table 33 on users as subjects, TOE functions as objects, and the right to use the functions as operations.

6.1.3.3 FDP_ACC.1(3) Subset access control

Hierarchical to: No other components.

Dependencies: FDP_ACF.1 Security attribute based access control

FDP_ACC.1.1(3) The TSF shall enforce the Service (PRT, SCN, CPY, FAX) Access Control SFP in Table 34 on the list of users as subjects, TOE Functions as objects, and the right to use the functions as operations among subjects and objects covered by the Service (PRT, SCN, CPY,

FAX) Access Control SFP in Table 34.

6.1.3.4 FDP_ACF.1(1) Security attribute based access control

Hierarchical to: No other components

Dependencies: FDP_ACC.1 Subset access control

FMT_MSA.3 Static attribute initialization

FDP_ACF.1.1(1) The TSF shall enforce the Common Access Control SFP in Table 32 to objects based on the following: the list of users as subjects and objects controlled under the Common Access Control SFP in Table 32, and for each, the indicated security attributes in Table 32.

FDP_ACF.1.2(1) The TSF shall enforce the following rules to determine if an operation among controlled subjects and controlled objects is allowed: rules specified in the Common Access Control SFP in Table 32 governing access among controlled users as subjects and controlled objects using controlled operations on controlled objects.

FDP_ACF.1.3(1) The TSF shall explicitly authorize access of subjects to objects based on the following additional rules: [none].

FDP_ACF.1.4(1) The TSF shall explicitly deny access of subjects to objects based on the following additional rules: [none].

Table 32: Common Access Control SFP

Access Control SFP	Object	Attribute (Object)	Operation(s)	Subject	Security Attribute	Access control rule
Common Access Control	D.DOC	+PRT +SCN +FAXIN +FAXOUT	Delete	U.NORMAL	User ID	Denied, except for his/her own documents
	D.FUNC	+PRT +SCN +FAXIN +FAXOUT	Modify, Delete	U.NORMAL	User ID	Denied, except for his/her own function data

6.1.3.5 FDP_ACF.1(2) Security attribute based access control

Hierarchical to: No other components.

Dependencies: FDP_ACC.1 Subset access control

FMT_MSA.3 Static attribute initialisation

FDP_ACF.1.1(2) The TSF shall enforce the **TOE Function Access Control SFP in Table 33** to objects based on the following: **user and** [the list of TOE functions and the security attribute(s) used to determine the TOE Function Access Control SFP in Table 33].

FDP_ACF.1.2(2) The TSF shall enforce the following rules to determine if an operation among controlled subjects and controlled objects is allowed: <u>the user is explicitly authorized by U.ADMINISTRATOR to use a function</u>

FDP_ACF.1.3(2) The TSF shall explicitly authorize access of subjects to objects based on the following additional rules: **the user acts in the role U.ADMINISTRATOR**: [none].

FDP_ACF.1.4(2) The TSF shall explicitly deny access of subjects to objects based on the [none].

Table 33: TOE Function Access Control SFP

Access Control SFP	Object	Attribute (Object)	Operation(s)	Subject	Security Attribute	Access control rule
TOE Function	F.PRT				User ID,	Denied, except for the
Access Control	F.SCN	Permission	Execution	U.NORMAL	User Role, User group	U.NORMAL explicitly authorized by
	F.CPY				ID	U.ADMINISTRATOR
	F.FAX					to use a function

6.1.3.6 FDP_ACF.1(3) Security attribute based access control

Hierarchical to: No other components

Dependencies: FDP_ACC.1 Subset access control

FMT_MSA.3 Static attribute initialization

FDP_ACF.1.1(3) The TSF shall enforce the Service (PRT, SCN, CPY, FAX) Access Control SFP in Table 34 to objects based on the following: the list of subjects and objects controlled under the Service (PRT, SCN, CPY, FAX) Access Control SFP in Table 34, and for each, the indicated security attributes in Table 34...

FDP_ACF.1.2(3) The TSF shall enforce the following rules to determine if an operation among controlled subjects and controlled objects is allowed: rules specified in the Service (PRT, SCN, CPY, FAX) Access Control SFP in Table 34 governing access among Users and controlled objects using controlled operations on controlled objects.

FDP_ACF.1.3(3) The TSF shall explicitly authorize access of subjects to objects based on the following additional rules: [None].

FDP_ACF.1.4(3) The TSF shall explicitly deny access of subjects to objects based on the [None].

Table 34: Service (PRT, SCN, CPY, FAX) Access Control SFP

Access Control SFP	Object	Attribute (Object)	Operation(s)	Subject	Security Attribute	Access control rule
PRT Access Control	D.DOC	+PRT	Read	U.NORMAL	User ID	Denied, except for his/her own documents
SCN Access Control	D.DOC	+SCN	Read	U.NORMAL	User ID	Denied, except for his/her own documents
FAX Access Control	D.DOC	+FAXIN +FAXOUT	Read	U.NORMAL	User ID	Denied, except for his/her own documents
CPY Access Control	D.DOC	+CPY	Read	Not specify an	y access contr	ol restriction

Application Note:

Operation(s)	Attribute (Object)	Description
	+PRT	Refers (as a minimum) to the release of pending hardcopy output to a Hardcopy Output Handler. It may also be used to refer to previewing documents on a display device, if such a feature is present in a conforming TOE.
	+SCN	Refers (as a minimum) to the transmission of User Document Data through an Interface to a destination of the user's choice. It may also be used to refer to previewing documents on a display device, if such a feature is present in a conforming TOE.
Read	+ CPY	Refers to the release of pending hardcopy output to a Hardcopy Output Handler. It may also be used to refer to previewing documents on a display device, if such a feature is present in a conforming TOE.
	+FAXIN +FAXOUT	Refers (as a minimum) to the release of pending hardcopy output to a Hardcopy Output Handler for receiving faxes (+FAXIN) and to the transmission of User Document Data through an Interface for sending or receiving faxes (+FAXOUT or +FAXIN). It may also be used to refer to previewing documents on a display device, if such a feature is present in a conforming TOE.

6.1.3.7 FDP_IFC.2 Complete information flow control

Hierarchical to: FDP_IFC.1 Subset information flow control

Dependencies: FDP_IFF.1 Simple security attributes

FDP_IFC.2.1 The TSF shall enforce the [NAC Policy SFP] on [subjects: External IT entities, information: network packet] and all operations that cause that information to flow to and from subjects covered by the SFP.

Samsung CLX-9252 CLX-9352 CLX-9358 CLX-9358 CLX-9821 CLX-9822 SCX-8230 SCX-8240 SCX-8238 SCX-8248 SCX-8821 SCX-8822 Multi-Function Printers Security Target

FDP_IFC.2.2 The TSF shall ensure that all operations that cause any information in the TOE to flow

to and from any subject in the TOE are covered by an information flow control SFP.

6.1.3.8 FDP IFF.1 Simple security attributes

Hierarchical to: No other components.

Dependencies:

FDP_IFC.1 Subset information flow control

FMT MSA.3 Static attribute initialisation

FDP_IFF.1.1 The TSF shall enforce the [NAC Policy SFP] based on the following types of subject

and information security attributes: [security attribute of subject (External IT entities): IP/MAC

Address, security attribute of information (network packet): Service Port Number].

FDP_IFF.1.2 The TSF shall permit an information flow between a controlled subject and controlled

information via a controlled operation if the following rules hold: [

a) The source IP /MAC address should not match the IP/MAC filtering rule (blocking list)

registered by U.ADMINISTRATOR

b) The service port number of information should match the service port number registered by

U.ADMINISTRATOR]

FDP_IFF.1.3 The TSF shall enforce the [none].

FDP_IFF.1.4 The TSF shall explicitly authorise an information flow based on the following rules:

[none].

FDP_IFF.1.5 The TSF shall explicitly deny an information flow based on the following rules: [none].

6.1.3.9 FDP_RIP.1 Subset residual information protection

Hierarchical to: No other components

Dependencies:

No dependencies

FDP RIP.1.1 The TSF shall ensure that any previous information content of a resource is made

unavailable upon the <u>deallocation of the resource from</u> the following objects: **D.DOC**, [**D.FUNC**].

55

6.1.4 Class FIA: Identification and authentication

6.1.4.1 FIA AFL.1 Authentication failure handling

Hierarchical to: No other components

Dependencies: FIA_UAU.1 Timing of authentication

FIA_AFL.1.1 The TSF shall detect when [3] unsuccessful authentication attempts occur related to

[U.ADMINISTRATOR and U.NORMAL authentication]

FIA_AFL.1.2 When the defined number of unsuccessful authentication attempts has been surpassed

the TSF shall [lockout the U.ADMINISTRATOR and U.NORMAL's login for a period of 5 minutes].

6.1.4.2 FIA ATD.1 User attribute definition

Hierarchical to: No other components

Dependencies:

No dependencies

FIA ATD.1.1 The TSF shall maintain the following list of security attributes belonging to individual

users: [User ID, Group ID, and User Role].

6.1.4.3 FIA_UAU.1 User authentication before any action

Hierarchical to: No other components

Dependencies:

FIA_UID.1 Timing of identification

FIA UAU.1.1 The TSF shall allow [incoming faxes, and usage of the menus that has no relation with

security in browser (Device Information, Supplies Information, Options and Capabilities, Usage

Counters, Address Book, Maintenance Information, and Job Status)] on behalf of the user to be

performed before the user is authenticated.

56

Samsung CLX-9252 CLX-9352 CLX-9258 CLX-9358 CLX-9821 CLX-9822 SCX-8230 SCX-8240 SCX-8238 SCX-8248 SCX-8821 SCX-8822 Multi-Function Printers Security Target

FIA_UAU.1.2 The TSF shall require each user to be successfully authenticated before allowing any

other TSF-mediated actions on behalf of that user.

Application Note: U.ADMINISTRATOR authentication is performed internally by the TOE.

However, U.NORMAL authentication is performed internally by the TOE or externally by

authentication servers (SMB, Kerberos, LDAP server) in the operational environment of the TOE.

6.1.4.4 FIA_UAU.7 Protected authentication feedback

Hierarchical to: No other components

Dependencies:

FIA_UAU.1 Timing of authentication

FIA_UAU.7.1 The TSF shall provide only [*, •] to the user while the authentication is in progress.

6.1.4.5 FIA_UID.1 Timing of identification

Hierarchical to: No other components

Dependencies:

No dependencies

FIA UID.1.1 The TSF shall allow [Incoming faxes, and usage of the menus that has no relation with

security(Device Information, Supplies Information, Options and Capabilities, Usage Counters,

Address Book, Maintenance Information, and Job Status)] on behalf of the user to be performed

before the user is identified.

FIA UID.1.2 The TSF shall require each user to be successfully identified before allowing any other

TSF-mediated actions on behalf of that user.

Application Note: U.ADMINISTRATOR identification is performed internally by the TOE. However,

U.NORMAL identification is performed internally by the TOE or externally by identification servers

(SMB, Kerberos, LDAP server) in the operational environment of the TOE.

6.1.4.6 FIA_USB.1 User-subject binding

57

Samsung CLX-9252 CLX-9352 CLX-9258 CLX-9358 CLX-9821 CLX-9822 SCX-8230 SCX-8240 SCX-8238 SCX-8248 SCX-8821 SCX-8822 Multi-Function Printers Security Target

Hierarchical to: No other components.

Dependencies: FIA_ATD.1 User attribute definition

FIA_USB.1.1 The TSF shall associate the following user security attributes with subjects acting on

the behalf of that user: [User ID, Group ID, and User Role].

FIA USB.1.2 The TSF shall enforce the following rules on the initial association of user security

attributes with subjects acting on the behalf of users: [subjects will be assigned the security attributes

of the U.USER that they are acting on behalf of the users].

FIA_USB.1.3 The TSF shall enforce the following rules governing changes to the user security

attributes associated with subjects acting on the behalf of users: [the security attributes do not change

during a session].

6.1.5 Class FMT: Security management

6.1.5.1 FMT_MSA.1(1) Management of security attributes

Hierarchical to: No other components.

Dependencies:

[FDP ACC.1 Subset access control, or

FDP_IFC.1 Subset information flow control]

FMT_SMR.1 Security roles

FMT_SMF.1 Specification of Management Functions

FMT_MSA.1.1(1) The TSF shall enforce the Common access control SFP in Table 32, [none] to

restrict the ability to *query*, *delete*, *[create]* the security attributes [list of security attributes in Table

32] to [U.ADMINISTRATOR].

6.1.5.2 FMT MSA.1(2) Management of security attributes

Hierarchical to: No other components.

Dependencies:

[FDP_ACC.1 Subset access control, or

FDP_IFC.1 Subset information flow control]

58

FMT_SMR.1 Security roles

FMT_SMF.1 Specification of Management Functions

FMT_MSA.1.1(2) The TSF shall enforce the **TOE Function Access Control SFP in Table 33**, [none] to restrict the ability to *query, modify, delete, [create]* the security attributes [list of security attributes in Table 33] to [U.ADMINISTRATOR].

6.1.5.3 FMT_MSA.1(3) Management of security attributes

Hierarchical to: No other components.

Dependencies: [FDP_ACC.1 Subset access control, or

FDP_IFC.1 Subset information flow control]

FMT_SMR.1 Security roles

FMT_SMF.1 Specification of Management Functions

FMT_MSA.1.1(3) The TSF shall enforce the [Service (PRN, SCN, CPY, FAX) Access Control SFP in Table 34] to restrict the ability to *query, delete, [create]* the security attributes [list of security attributes in Table 34] to [U.ADMINISTRATOR].

6.1.5.4 FMT_MSA.1(4) Management of security attributes

Hierarchical to: No other components.

Dependencies: [FDP_ACC.1 Subset access control, or

FDP_IFC.1 Subset information flow control]

FMT_SMR.1 Security roles

FMT_SMF.1 Specification of Management Functions

FMT_MSA.1.1(4) The TSF shall enforce the [NAC Policy] to restrict the ability to *query, modify, delete, [add]* the security attributes [list of security attributes in Table 35] to [U.ADMINISTRATOR].

Table 35: Management of Security Attributes

Sagurity Attributes	Selection Operation						
Security Attributes	query	modify	delete	[add]			
MAC Address	0	0	0	0			
IPv4 or IPv6 Address	0	0	0	0			
Protocol	0	0					
Port	0	0					

6.1.5.5 FMT_MSA.3(1) Static attribute initialization

Hierarchical to: No other components.

Dependencies: FMT_MSA.1 Management of security attributes

FMT_SMR.1 Security roles

FMT_MSA.3.1(1) The TSF shall enforce the **Common Access Control SFP in Table 32**, [none] to provide *restrictive* default values for security attributes that are used to enforce the SFP.

FMT_MSA.3.2(1) The TSF shall allow the [none] to specify alternative initial values to override the default values when an object or information is created.

6.1.5.6 FMT_MSA.3(2) Static attribute initialization

Hierarchical to: No other components.

Dependencies: FMT_MSA.1 Management of security attributes

FMT_SMR.1 Security roles

FMT_MSA.3.1(2) The TSF shall enforce the **TOE Function Access Control SFP in Table 33**, [none] to provide *restrictive* default values for security attributes that are used to enforce the SFP.

FMT_MSA.3.2(2) The TSF shall allow the [none] to specify alternative initial values to override the default values when an object or information is created.

6.1.5.7 FMT_MSA.3(3) Static attribute initialization

Hierarchical to: No other components.

Dependencies: FMT_MSA.1 Management of security attributes

FMT_SMR.1 Security roles

FMT_MSA.3.1(3) The TSF shall enforce the [Service (PRN, SCN, CPY, FAX) Access Control SFP in Table 34] to provide <u>restrictive</u> default values for security attributes that are used to enforce the SFP.

FMT_MSA.3.2(3) The TSF shall allow the [none] to specify alternative initial values to override the default values when an object or information is created.

6.1.5.8 FMT_MSA.3(4) Static attribute initialization

Hierarchical to: No other components.

Dependencies: FMT_MSA.1 Management of security attributes

FMT_SMR.1 Security roles

FMT_MSA.3.1(4) The TSF shall enforce the [NAC Policy] to provide <u>restrictive</u> default values for security attributes that are used to enforce the SFP.

FMT_MSA.3.2(4) The TSF shall allow the [none] to specify alternative initial values to override the default values when an object or information is created.

6.1.5.9 FMT_MTD.1 Management of TSF data

Hierarchical to: No other components.

Dependencies: FMT_SMR.1 Security roles

FMT_SMF.1 Specification of Management Functions

FMT_MTD.1.1(1) The TSF shall restrict the ability to *query, modify, delete, [add]* the [list of TSF data in Table 36] to [the authorized identified roles in Table 36]

Table 36: Management of TSF data

TSF data	Selection Operation				the authorized identified roles	
	query	modify	delete	[add]		
Kerberos Server Configuration	0	0	0	0		
SMB Server Configuration	0	0	0	0	U.ADMINISTRATOR	
LDAP Server Configuration	0	0	0	0		

TSF data	Selection Operation			the authorized identified roles	
	query	modify	delete	[add]	
FTP Server Configuration	0	0			
SMTP Server Configuration	0	0			
Address Book	0	0	0	0	
Log in Identification	0	0			
Log in Restriction	0				
Log out Policy	0	0			
User Role (Authority)	0	0	0	0	
External User Role	0	0	0	0	
User Profile (Id, Password, Group)	0	0	0	0	
Group Profile (Name, Role)	0	0	0	0	
Audit Log Data	0				
Network Protocol and Port Configuration	0	0			
Digital Certificate	\cap	\circ	\circ	\cap	
IPv4/6 filtering Address	0	0	0	0	
MAC filtering Address	0	0	0	0	
Image Overwrite configuration	0	0			
Application Management	0	0	0	0	
Password(U.NORMAL)		0			
Network Protocol and Port Configuration	0				U.NORMAL

6.1.5.10 FMT_SMF.1 Specification of Management Functions

Hierarchical to: No other components.

Dependencies: No dependencies.

FMT_SMF.1.1 The TSF shall be capable of performing the following management functions: [the list of Management Functions in Table 37].

Table 37: Management Functions

Management Functions
Management of Audit data (review)
Management of Common Access Control rules
Management of TOE Function Access Control rules
Management of Service Access Control rules
Management of MAC filtering rules
Management of IP filtering rules
Management of Protocol/Port information flow control rules
Management of Image overwrite function
Management of User attributes (User ID, User Name, Password, Email, Fax No, and Group ID)
Management of security roles (User Group ID)
Management of TSF testing (initiation)
Management of fax forward functions

Samsung CLX-9252 CLX-9352 CLX-9358 CLX-9358 CLX-9821 CLX-9822 SCX-8230 SCX-8240 SCX-8238 SCX-8248 SCX-8821 SCX-8822 Multi-Function Printers Security Target

6.1.5.11 FMT_SMR.1 Security roles

Hierarchical to: No other components.

FIA_UID.1 Timing of identification Dependencies:

FMT_SMR.1.1 The TSF shall maintain the roles U.ADMINISTRATOR, U.NORMAL, [none].

FMT SMR.1.2 The TSF shall be able to associate users with roles, except for the role "Nobody" to

which no user shall be associated.

6.1.6 Class FPT: Protection of the TSF

6.1.6.1 FPT_FDI_EXP.1 Restricted forwarding of data to external interfaces

Hierarchical to: No other components

Dependencies: FMT_SMF.1 Specification of Management Functions

FMT_SMR.1 Security roles

FPT FDI EXP.1.1 The TSF shall provide the capability to restrict data received on any external

Interface from being forwarded without further processing by the TSF to any Shared-medium

Interface.

6.1.6.2 FPT_STM.1 Reliable time stamps

Hierarchical to: No other components.

Dependencies: No dependencies.

FPT STM.1.1 The TSF shall be able to provide reliable time stamps.

Application Note: TOE can only use internal time-stamps.

6.1.6.3 FPT_TST.1 TSF testing

Hierarchical to: No other components.

63

Samsung CLX-9252 CLX-9352 CLX-9358 CLX-9358 CLX-9821 CLX-9822 SCX-8230 SCX-8240 SCX-8238 SCX-8248 SCX-8821 SCX-8822 Multi-Function Printers Security Target

Dependencies: No dependencies.

FPT_TST.1.1 The TSF shall run a suite of self tests <u>during initial start-up</u> to demonstrate the correct

operation of [HDD Encryption Function].

FPT_TST.1.2 The TSF shall provide authorized users with the capability to verify the integrity of

[Encryption Key data].

FPT_TST.1.3 The TSF shall provide authorized users with the capability to verify the integrity of

[stored TSF executable code]..

6.1.7 Class FTA: TOE access

6.1.7.1 FTA_SSL.3 TSF-initiated termination

Hierarchical to: No other components.

Dependencies: No dependencies.

FTA_SSL.3.1 The TSF shall terminate an interactive session after a [3 minutes of

U.ADMINISTRATOR and U.NORMAL inactivity].

6.1.8 Class FTP: Trusted path/channels

6.1.8.1 FTP_ITC.1 Inter-TSF trusted channel

Hierarchical to: No other components.

Dependencies: No dependencies.

FTP_ITC.1.1 The TSF shall provide a communication channel between itself and another trusted IT

product that is logically distinct from other communication channels and provides assured

identification of its end points and protection of the communicated data from modification or

disclosure.

FTP_ITC.1.2 The TSF shall permit the TSF, another trusted IT product to initiate communication

via the trusted channel.

64

FTP_ITC.1.3 The TSF shall initiate communication via the trusted channel for communication of D.DOC, D.FUNC, D.PROT, and D.CONF over any Shared-medium Interface.

6.2 Security Assurance Requirements

Security assurance requirements (SAR) defined in this document consists of assurance component in Common Criteria for Information Technology Security Evaluation, Part 3. The Evaluation Assurance Levels (EALs) is EAL3 augmented by ALC_FLR.2. Following table shows the summary of assurance components. The SARs are not iterated or refined from Common Criteria for Information Technology Security Evaluation Part 3.

Table 38: Security Assurance Requirements (EAL3 augmented by ALC FLR.2)

Assurance Class		Assurance components
	ASE_CCL.1	Conformance claims
	ASE_ECD.1	Extended components definition
	ASE_INT.1	ST Introduction
ASE: Security Target evaluation	ASE_OBJ.2	Security objectives
	ASE_REQ.2	Derived security requirements
	ASE_SPD.1	Security problem definition
	ASE_TSS.1	TOE summary specification
	ADV_ARC.1	Security architecture description
ADV: Development	ADV_FSP.3	Functional specification with complete summary
	ADV_TDS.2	Architectural design
AGD: Guidance documents	AGD_OPE.1	Operational user guidance
AGD: Guidance documents	AGD_PRE.1	Preparative procedures
	ALC_CMC.3	Authorization controls
	ALC_CMS.3	Implementation representation CM coverage
ALC: Life evels summer	ALC_DEL.1	Delivery procedures
ALC: Life-cycle support	ALC_DVS.1	Identification of security measures
	ALC_FLR.2	Flaw reporting procedures (augmentation of EAL3)
	ALC_LCD.1	Developer defined life-cycle model
	ATE_COV.2	Analysis of coverage
ATE: Tests	ATE_DPT.1	Testing: basic design
ATE: Tests	ATE_FUN.1	Functional testing
	ATE_IND.2	Independent testing - sample

Assurance Class		Assurance components	
AVA: Vulnerability Assessment	AVA_VAN.2	Vulnerability analysis	

6.2.1 Class ASE: Security Target evaluation

6.2.1.1 ASE CCL.1 Conformance claims

Dependencies: ASE_INT.1 ST introduction

ASE_ECD.1 Extended components definition

ASE_REQ.1 Stated security requirements

Developer action elements:

ASE_CCL.1.1D The developer shall provide a conformance claim.

ASE_CCL.1.2D The developer shall provide a conformance claim rationale.

Content and presentation elements:

ASE_CCL.1.1C The conformance claim shall contain a CC conformance claim that identifies the version of the CC to which the ST and the TOE claim conformance.

ASE_CCL.1.2C The CC conformance claim shall describe the conformance of the ST to CC Part 2 as either CC Part 2 conformant or CC Part 2 extended.

ASE_CCL.1.3C The CC conformance claim shall describe the conformance of the ST to CC Part 3 as either CC Part 3 conformant or CC Part 3 extended.

ASE_CCL.1.4C The CC conformance claim shall be consistent with the extended

components definition.

ASE_CCL.1.5C The conformance claim shall identify all PPs and security

requirement packages to which the ST claims conformance.

ASE_CCL.1.6C The conformance claim shall describe any conformance of the ST to

a package as either package-conformant or package-augmented.

ASE CCL.1.7C The conformance claim rationale shall demonstrate that the TOE

type is consistent with the TOE type in the PPs for which

conformance is being claimed.

ASE_CCL.1.8C The conformance claim rationale shall demonstrate that the

statement of the security problem definition is consistent with the statement of the security problem definition in the PPs for which

conformance is being claimed.

ASE_CCL.1.9C The conformance claim rationale shall demonstrate that the

statement of security objectives is consistent with the statement of security objectives in the PPs for which conformance is being

claimed.

ASE_CCL.1.10C The conformance claim rationale shall demonstrate that the

statement of security requirements is consistent with the statement of security requirements in the PPs for which conformance is being

claimed.

Evaluator action elements:

ASE_CCL.1.1E The evaluator shall confirm that the information provided meets all

requirements for content and presentation of evidence.

6.2.1.2 ASE_ECD.1 Extended components definition

Dependencies: No dependencies.

Developer action elements:

ASE_ECD.1.1D The developer shall provide a statement of security requirements.

ASE_ECD.1.2D The developer shall provide an extended components definition.

Content and presentation elements:

ASE ECD.1.1C The statement of security requirements shall identify all extended

security requirements.

ASE_ECD.1.2C The extended components definition shall define an extended

component for each extended security requirement.

ASE_ECD.1.3C The extended components definition shall describe how each

extended component is related to the existing CC components,

families, and classes.

ASE_ECD.1.4C The extended components definition shall use the existing CC

components, families, classes, and methodology as a model for

presentation.

ASE_ECD.1.5C The extended components shall consist of measurable and objective

elements such that conformance or non-conformance to these

elements can be demonstrated.

Evaluator action elements:

ASE_ECD.1.1E The evaluator shall confirm that the information provided meets all

requirements for content and presentation of evidence.

ASE_ECD.1.2E The evaluator shall confirm that no extended component can be

clearly expressed using existing components.

6.2.1.3 ASE_INT.1 ST introduction

Dependencies: No dependencies.

Developer action elements:

ASE_INT.1.1D The developer shall provide an ST introduction.

Content and presentation elements:

ASE_INT.1.1C The ST introduction shall contain an ST reference, a TOE reference,

a TOE overview, and a TOE description.

ASE_INT.1.2C The ST reference shall uniquely identify the ST.

ASE_INT.1.3C The TOE reference shall identify the TOE.

ASE_INT.1.4C The TOE overview shall summarize the usage and major security

features of the TOE.

ASE_INT.1.5C The TOE overview shall identify the TOE type.

ASE INT.1.6C The TOE overview shall identify any non-TOE

hardware/software/firmware required by the TOE.

ASE_INT.1.7C The TOE description shall describe the physical scope of the TOE.

ASE INT.1.8C The TOE description shall describe the logical scope of the TOE.

Evaluator action elements:

ASE_INT.1.1E The evaluator shall confirm that the information provided meets all

requirements for content and presentation of evidence.

ASE_INT.1.2E The evaluator shall confirm that the TOE reference, the TOE

overview, and the TOE description are consistent with each other.

6.2.1.4 ASE_OBJ.2 Security objectives

Dependencies: ASE_SPD.1 Security problem definition

Developer action elements:

ASE_OBJ.2.1D The developer shall provide a statement of security objectives.

ASE_OBJ.2.2D The developer shall provide a security objectives' rationale.

Content and presentation elements:

ASE_OBJ.2.1C The statement of security objectives shall describe the security

objectives for the TOE and the security objectives for the operational

environment.

ASE_OBJ.2.2C The security objectives rationale shall trace each security objective

for the TOE back to threats countered by that security objective and

OSPs enforced by that security objective.

ASE_OBJ.2.3C The security objectives rationale shall trace each security objective

for the operational environment back to threats countered by that security objective, OSPs enforced by that security objective, and

assumptions upheld by that security objective.

ASE OBJ.2.4C The security objectives rationale shall demonstrate that the security

objectives counter all threats.

ASE_OBJ.2.5C The security objectives rationale shall demonstrate that the security

objectives enforce all OSPs.

ASE_OBJ.2.6C The security objectives rationale shall demonstrate that the security

objectives for the operational environment uphold all assumptions.

Evaluator action elements:

ASE_OBJ.2.1E The evaluator shall confirm that the information provided meets all

requirements for content and presentation of evidence.

6.2.1.5 ASE_REQ.2 Derived security requirements

Dependencies: ASE_OBJ.2 Security objectives

ASE_ECD.1 Extended components definition

Developer action elements:

ASE_REQ.2.1D The developer shall provide a statement of security requirements.

ASE_REQ.2.2D The developer shall provide a security requirements' rationale.

ASE_REQ.2.1C	The statement of security requirements shall describe the SFRs and the SARs.
ASE_REQ.2.2C	All subjects, objects, operations, security attributes, external entities and other terms that are used in the SFRs and the SARs shall be defined.
ASE_REQ.2.3C	The statement of security requirements shall identify all operations on the security requirements.
ASE_REQ.2.4C	All operations shall be performed correctly.
ASE_REQ.2.5C	Each dependency of the security requirements shall either be satisfied, or the security requirements rationale shall justify the dependency not being satisfied.
ASE_REQ.2.6C	The security requirements rationale shall trace each SFR back to the security objectives for the TOE.
ASE_REQ.2.7C	The security requirements rationale shall demonstrate that the SFRs meet all security objectives for the TOE.
ASE_REQ.2.8C	The security requirements rationale shall explain why the SARs were chosen.
ASE_REQ.2.9C	The statement of security requirements shall be internally consistent.
Evaluator action elements:	
ASE_REQ.2.1E	The evaluator shall confirm that the information provided meets all requirements for content and presentation of evidence.

6.2.1.6 ASE_SPD.1 Security problem definition

Dependencies: No dependencies.

Developer action elements:

ASE_SPD.1.1D The developer shall provide a security problem definition.

Content and presentation elements:

ASE_SPD.1.1C The security problem definition shall describe the threats.

ASE_SPD.1.2C All threats shall be described in terms of a threat agent, an asset, and an adverse action.

ASE_SPD.1.3C The security problem definition shall describe the OSPs.

ASE_SPD.1.4C The security problem definition shall describe the assumptions about the operational environment of the TOE.

Evaluator action elements:

ASE_SPD.1.1E The evaluator shall confirm that the information provided meets all requirements for content and presentation of evidence.

6.2.1.7 ASE_TSS.1 TOE summary specification

Dependencies: ASE_INT.1 ST introduction

ASE_REQ.1 Stated security requirements

ADV FSP.1 Basic functional specification

Developer action elements:

ASE_TSS.1.1D The developer shall provide a TOE summary specification.

Content and presentation elements:

ASE_TSS.1.1C The TOE summary specification shall describe how the TOE meets each SFR.

Evaluator action elements:

ASE_TSS.1.1E The evaluator shall confirm that the information provided meets all

requirements for content and presentation of evidence.

ASE_TSS.1.2E The evaluator shall confirm that the TOE summary specification is

consistent with the TOE overview and the TOE description.

6.2.2 Class ADV: Development

6.2.2.1 ADV_ARC.1 Security architecture description

Dependencies: ADV_FSP.1 Basic functional specification

ADV_TDS.1 Basic design

Developer action elements:

ADV_ARC.1.1D The developer shall design and implement the TOE so that the

security features of the TSF cannot be bypassed.

ADV_ARC.1.2D The developer shall design and implement the TSF so that it is

able to protect itself from tampering by untrusted active entities.

ADV_ARC.1.3D The developer shall provide a security architecture description

of the TSF.

Content and presentation elements:

ADV_ARC.1.1C The security architecture description shall be at a level of detail

commensurate with the description of the SFR-enforcing

abstractions described in the TOE design document.

ADV_ARC.1.2C The security architecture description shall describe the security

domains maintained by the TSF consistently with the SFRs.

ADV ARC.1.3C The security architecture description shall describe how the

TSF initialization process is secure.

ADV_ARC.1.4C The security architecture description shall demonstrate that the

TSF protects itself from tampering.

ADV_ARC.1.5C The security architecture description shall demonstrate that the

TSF prevents bypass of the SFR-enforcing functionality.

Evaluator action elements:

ADV_ARC.1.1E The evaluator shall confirm that the information provided meets all requirements for content and presentation of evidence.

6.2.2.2 ADV_FSP.3 Functional specification with complete summary

Dependencies: ADV_TDS.1 Basic design

Developer action elements:

ADV FSP.3.1D The developer shall provide a functional specification.

ADV_FSP.3.2D The developer shall provide a tracing from the functional

specification to the SFRs.

Content and presentation elements:

ADV_FSP.3.1C The functional specification shall completely represent the TSF.

ADV_FSP.3.2C The functional specification shall describe the purpose and method of

use for all TSFI.

ADV FSP.3.3C The functional specification shall identify and describe all parameters

associated with each TSFI.

ADV_FSP.3.4C For each SFR-enforcing TSFI, the functional specification shall

describe the SFR-enforcing actions associated with the TSFI.

ADV_FSP.3.5C For each SFR-enforcing TSFI, the functional specification shall

describe direct error messages resulting from SFR-enforcing actions

and exceptions associated with invocation of the TSFI.

ADV_FSP.3.6C The functional specification shall summarize the SFR-supporting and

SFR-non-interfering actions associated with each TSFI.

ADV_FSP.3.7C The tracing shall demonstrate that the SFRs trace to TSFIs in the

functional specification.

Evaluator action elements:

ADV_FSP.3.1E The evaluator shall confirm that the information provided meets all

requirements for content and presentation of evidence.

ADV FSP.3.2E The evaluator shall determine that the functional specification is an

accurate and complete instantiation of the SFRs.

6.2.2.3 ADV_TDS.2 Architectural design

Dependencies: ADV_FSP.3 Functional specification with complete summary

Developer action elements:

ADV_TDS.2.1D The developer shall provide the design of the TOE.

ADV TDS.2.2D The developer shall provide a mapping from the TSFI of the

functional specification to the lowest level of decomposition

available in the TOE design.

Content and presentation elements:

ADV_TDS.2.1C The design shall describe the structure of the TOE in terms of

subsystems.

ADV_TDS.2.2C	The design shall identify all subsystems of the TSF.
_	The design shall describe the behavior of each SFR non-interfering subsystem of the TSF in detail sufficient to determine that it is SFR non-interfering.
_	The design shall describe the SFR-enforcing behavior of the SFR-enforcing subsystems.
	The design shall summarize the SFR-supporting and SFR-non-interfering behavior of the SFR-enforcing subsystems.
-	The design shall summarize the behavior of the SFR-supporting subsystems.
-	The design shall provide a description of the interactions among all subsystems of the TSF.
	The mapping shall demonstrate that all TSFIs trace to the behavior described in the TOE design that they invoke.
Evaluatar action alaman	40.

Evaluator action elements:

ADV_TDS.2.1E	The evaluator shall confirm that the information provided meets all
	requirements for content and presentation of evidence.

ADV_TDS.2.2E The evaluator shall determine that the design is an accurate and complete instantiation of all security functional requirements.

6.2.3 Class AGD: Guidance documents

6.2.3.1 AGD_OPE.1 Operational user guidance

Dependencies: ADV_FSP.1 Basic functional specification

Developer action elements:

AGD_OPE.1.1C

AGD_OPE.1.1D The developer shall provide operational user guidance.

Content and presentation elements:

	secure processing environment, including appropriate warnings.
AGD_OPE.1.2C	The operational user guidance shall describe, for each user role, how to use the available interfaces provided by the TOE in a secure manner.
AGD_OPE.1.3C	The operational user guidance shall describe, for each user role, the available functions and interfaces, in particular all security parameters under the control of the user, indicating secure values as appropriate.
AGD_OPE.1.4C	The operational user guidance shall, for each user role, clearly present each type of security-relevant event relative to the user-

The operational user guidance shall describe, for each user role, the user-accessible functions and privileges that should be controlled in a

accessible functions that need to be performed, including changing

the security characteristics of entities under the control of the TSF.

AGD_OPE.1.5C The operational user guidance shall identify all possible modes of

operation of the TOE (including operation following failure or

operational error), their consequences and implications for

maintaining secure operation.

AGD_OPE.1.6C The operational user guidance shall, for each user role, describe the

security measures to be followed in order to fulfill the security objectives for the operational environment as described in the ST.

AGD_OPE.1.7C The operational user guidance shall be clear and reasonable.

Evaluator action elements:

AGD_OPE.1.1E The evaluator shall confirm that the information provided meets all

requirements for content and presentation of evidence.

6.2.3.2 AGD_PRE.1 Preparative procedures

Dependencies: No dependencies.

Developer action elements:

AGD_PRE.1.1D The developer shall provide the TOE including its preparative

procedures.

Content and presentation elements:

AGD_PRE.1.1C The preparative procedures shall describe all the steps necessary for

secure acceptance of the delivered TOE in accordance with the

developer's delivery procedures.

AGD_PRE.1.2C The preparative procedures shall describe all the steps necessary for

secure installation of the TOE and for the secure preparation of the operational environment in accordance with the security objectives

for the operational environment as described in the ST.

Evaluator action elements:

AGD_PRE.1.1E The evaluator shall confirm that the information provided meets all

requirements for content and presentation of evidence.

AGD_PRE.1.2E The evaluator shall apply the preparative procedures to confirm that

the TOE can be prepared securely for operation.

6.2.4 Class ALC: Life-cycle support

6.2.4.1 ALC_CMC.3 Authorization controls

Dependencies: ALC_CMS.1 TOE CM coverage

ALC_DVS.1 Identification of security measures

ALC_LCD.1 Developer defined life-cycle model

Developer action elements:

ALC_CMC.3.1D The developer shall provide the TOE and a reference for the TOE.

ALC_CMC.3.2D The developer shall provide the CM documentation.

ALC_CMC.3.3D The developer shall use a CM system.

Content and presentation elements:

ALC_CMC.3.1C	The TOE shall be labeled with its unique reference.
ALC_CMC.3.2C	The CM documentation shall describe the method used to uniquely identify the configuration items.
ALC_CMC.3.3C	The CM system shall uniquely identify all configuration items.
ALC_CMC.3.4C	The CM system shall provide measures such that only authorized changes are made to the configuration items.
ALC_CMC.3.5C	The CM documentation shall include a CM plan.
ALC_CMC.3.6C	The CM plan shall describe how the CM system is used for the development of the TOE.
ALC_CMC.3.7C	The evidence shall demonstrate that all configuration items are being maintained under the CM system.
ALC_CMC.3.8C	The evidence shall demonstrate that the CM system is being operated in accordance with the CM plan.

Evaluator action elements:

ALC_CMC.3.1E The evaluator shall confirm that the information provided meets all requirements for content and presentation of evidence.

6.2.4.2 ALC_CMS.3 Implementation representation CM coverage

Dependencies: No dependencies.

Developer action elements:

ALC_CMS.3.1D The developer shall provide a configuration list for the TOE.

Content and presentation elements:

ALC_CMS.3.1C The configuration list shall include the following: the TOE itself; the evaluation evidence required by the SARs; the parts that comprise the TOE; and the implementation representation.

ALC_CMS.3.2C The configuration list shall uniquely identify the configuration items.

For each TSF relevant configuration item, the configuration list shall

indicate the developer of the item.

Evaluator action elements:

ALC_CMS.3.1E The evaluator shall confirm that the information provided meets all requirements for content and presentation of evidence.

6.2.4.3 ALC_DEL.1 Delivery procedures

Dependencies: No dependencies.

Developer action elements:

ALC_DEL.1.1D The developer shall document and provide procedures for delivery of

the TOE or parts of it to the consumer.

ALC DEL.1.2D The developer shall use the delivery procedures.

Content and presentation elements:

ALC_DEL.1.1C The delivery documentation shall describe all procedures that are

necessary to maintain security when distributing versions of the TOE

to the consumer.

Evaluator action elements:

ALC_DEL.1.1E The evaluator shall confirm that the information provided meets all

requirements for content and presentation of evidence.

6.2.4.4 ALC_DVS.1 Identification of security measures

Dependencies: No dependencies.

Developer action elements:

ALC_DVS.1.1D The developer shall produce and provide development security

documentation.

Content and presentation elements:

ALC_DVS.1.1C The development security documentation shall describe all the

physical, procedural, personnel, and other security measures that are necessary to protect the confidentiality and integrity of the TOE

design and implementation in its development environment.

Evaluator action elements:

ALC_DVS.1.1E The evaluator shall confirm that the information provided meets all

requirements for content and presentation of evidence.

ALC_DVS.1.2E The evaluator shall confirm that the security measures are being

applied.

6.2.4.5 ALC_FLR.2 Flaw reporting procedures

Dependencies: No dependencies.

Developer action elements:

ALC_FLR.2.1D The developer shall document and provide flaw remediation

procedures addressed to TOE developers.

ALC_FLR.2.2D The developer shall establish a procedure for accepting and acting

upon all reports of security flaws and requests for corrections to those

flaws.

ALC_FLR.2.3D The developer shall provide flaw remediation guidance addressed to

TOE users.

Content and presentation elements:

ALC_FLR.2.1C The flaw remediation procedures documentation shall describe the

procedures used to track all reported security flaws in each release of

the TOE.

ALC_FLR.2.2C The flaw remediation procedures shall require that a description of

the nature and effect of each security flaw be provided, as well as the

status of finding a correction to that flaw.

ALC_FLR.2.3C	The flaw remediation procedures shall require that corrective actions be identified for each of the security flaws.
ALC_FLR.2.4C	The flaw remediation procedures documentation shall describe the methods used to provide flaw information, corrections and guidance on corrective actions to TOE users.
ALC_FLR.2.5C	The flaw remediation procedures shall describe a means by which the developer receives from TOE users reports and enquiries of suspected security flaws in the TOE.
ALC_FLR.2.6C	The procedures for processing reported security flaws shall ensure that any reported flaws are remediated and the remediation procedures issued to TOE users.
ALC_FLR.2.7C	The procedures for processing reported security flaws shall provide safeguards that any corrections to these security flaws do not introduce any new flaws.
ALC_FLR.2.8C	The flaw remediation guidance shall describe a means by which TOE users report to the developer any suspected security flaws in the TOE.
Evaluator action elem	nents:

ALC FLR.2.1E The evaluator shall confirm that the information provided meets all requirements for content and presentation of evidence.

6.2.4.6 ALC_LCD.1 Developer defined life-cycle model

No dependencies. Dependencies:

Developer action elements:

ALC LCD.1.1D The developer shall establish a life-cycle model to be used in the

development and maintenance of the TOE.

ALC_LCD.1.2D The developer shall provide life-cycle definition documentation.

Content and presentation elements:

ALC_LCD.1.1C The life-cycle definition documentation shall describe the model used

to develop and maintain the TOE.

ALC_LCD.1.2C The life-cycle model shall provide for the necessary control over the

development and maintenance of the TOE.

Evaluator action elements:

ALC LCD.1.1E The evaluator shall confirm that the information provided meets all

requirements for content and presentation of evidence.

6.2.5 Class ATE: Tests

6.2.5.1 ATE_COV.2 Analysis of coverage

ADV_FSP.2 Security-enforcing functional specification Dependencies:

ATE_FUN.1 Functional testing

Developer action elements:

ATE_COV.2.1D The developer shall provide an analysis of the test coverage.

Content and presentation elements:

ATE_COV.2.1C The analysis of the test coverage shall demonstrate the

correspondence between the tests in the test documentation and the

TSFIs in the functional specification.

ATE_COV.2.2C The analysis of the test coverage shall demonstrate that all TSFIs in

the functional specification have been tested.

Evaluator action elements:

ATE_COV.2.1E The evaluator shall confirm that the information provided meets all

requirements for content and presentation of evidence.

6.2.5.2 ATE_DPT.1 Testing: basic design

Dependencies: ADV_ARC.1 Security architecture description

ADV_TDS.2 Architectural design ATE_FUN.1 Functional testing

Developer action elements:

ATE_DPT.1.1D The developer shall provide the analysis of the depth of testing.

Content and presentation elements:

ATE_DPT.1.1C The analysis of the depth of testing shall demonstrate the

correspondence between the tests in the test documentation and the

TSF subsystems in the TOE design.

ATE_DPT.1.2C The analysis of the depth of testing shall demonstrate that all TSF

subsystems in the TOE design have been tested.

Evaluator action elements:

ATE DPT.1.1E The evaluator shall confirm that the information provided meets all

requirements for content and presentation of evidence.

6.2.5.3 ATE_FUN.1 Functional testing

Dependencies: ATE_COV.1 Evidence of coverage

Developer action elements:

ATE_FUN.1.1D The developer shall test the TSF and document the results.

ATE_FUN.1.2D The developer shall provide test documentation.

Content and presentation elements:

ATE_FUN.1.1C The test documentation shall consist of test plans, expected test

results, and actual test results.

ATE_FUN.1.2C The test plans shall identify the tests to be performed and describe the

scenarios for performing each test. These scenarios shall include any

ordering dependencies on the results of other tests.

ATE_FUN.1.3C The expected test results shall show the anticipated outputs from a

successful execution of the tests.

ATE FUN.1.4C The actual test results shall be consistent with the expected test

results.

Evaluator action elements:

ATE FUN.1.1E The evaluator shall confirm that the information provided meets all

requirements for content and presentation of evidence.

6.2.5.4 ATE_IND.2 Independent testing - sample

Dependencies: ADV_FSP.2 Security-enforcing functional specification

AGD_OPE.1 Operational user guidance AGD_PRE.1 Preparative procedures ATE_COV.1 Evidence of coverage ATE_FUN.1 Functional testing

Developer action elements:

ATE_IND.2.1D The developer shall provide the TOE for testing.

Content and presentation elements:

ATE_IND.2.1C The TOE shall be suitable for testing.

ATE_IND.2.2C The developer shall provide an equivalent set of resources to those

that were used in the developer's functional testing of the TSF.

Evaluator action elements:

ATE IND.2.1E The evaluator shall confirm that the information provided meets all

requirements for content and presentation of evidence.

ATE_IND.2.2E The evaluator shall execute a sample of tests in the test

documentation to verify the developer test results.

ATE_IND.2.3E The evaluator shall test a subset of the TSF to confirm that the TSF

operates as specified.

6.2.6 Class AVA: Vulnerability assessment

6.2.6.1 AVA_VAN.2 Vulnerability analysis

Dependencies: ADV_ARC.1 Security architecture description

ADV_FSP.2 Security-enforcing functional specification

ADV_TDS.1 Basic design

AGD_OPE.1 Operational user guidance

AGD_PRE.1 Preparative procedures.

Developer action elements:

AVA_VAN.2.1D The developer shall provide the TOE for testing.

Content and presentation elements:

AVA_VAN.2.1C The TOE shall be suitable for testing.

Evaluator action elements:

AVA_VAN.2.1E The evaluator shall confirm that the information provided meets all requirements for content and presentation of evidence.

AVA_VAN.2.2E The evaluator shall perform a search of public domain sources to

identify potential vulnerabilities in the TOE.

AVA_VAN.2.3E The evaluator shall perform an independent vulnerability analysis of

the TOE using the guidance documentation, functional specification, TOE design and security architecture description to identify potential

vulnerabilities in the TOE.

AVA_VAN.2.4E The evaluator shall conduct penetration testing, based on the

identified potential vulnerabilities, to determine that the TOE is resistant to attacks performed by an attacker possessing Basic attack

potential.

6.3 Security Requirements Rationale

This section demonstrates that the security requirements are satisfied with the security objectives for the TOE.

6.3.1 Security Functional Requirements' Rationale

The security functional requirements' rationale shall demonstrate the following:

- Each security objective is addressed based on at least one security functional requirement.
- Each security functional requirement addresses at least one security objective.

Bold typeface items provide principal (P) fulfillment of the objectives, and normal typeface items provide supporting (S) fulfillment.

Table 39: Completeness of Security Objectives

	TOE Security Function											
Security Functional										TED	ED	
Requirement										O.AUDIT_STORAGE.PROTECTED	O.AUDIT_ACCESS.AUTHORIZED	
							\circ	ED		PRO	HTU	GEI
							IZE	RIF	Ω	GE.1	S.At	ANA
	SI	LT	4LT	\LT	SIC	4LT	HOR	3.VE	3GE)	ORA	CES	E.M.
	Q_C	Ψ_C	Š	7_O	- Š	Š	LTJ.	ARI	ТОС	STC	AC	'AC
	C.Z	C.Z	NC.1	OT.N	NF.1	NF.	ER.	FTW	DIT	DIT	DIT	ER
	O.DOC.NO_DIS	O.DOC.NO_ALT	O.FUNC.NO_ALT	O.PROT.NO_ALT	O.CONF.NO_DIS	O.CONF.NO_ALT	O.USER.AUTHORIZED	O.SOFTWARE.VERIFIED	O.AUDIT.LOGGED).AU).AU	O.INTERFACE.MANAGED
FAU_GEN.1	0	0	0	0		0	0		P	0	0	
FAU_GEN.2									P			
FAU_SAR.1											P	
FAU_SAR.2											P	
FAU_STG.1										P		
FAU_STG.4										P		
FCS_CKM.1	S	S	S	S	S	S						
FCS_CKM.4	S	S	S	S	S	S						
FCS_COP.1	P	P	P	P	P	P						
FDP_ACC.1(1)	P	P	P									
FDP_ACC.1(2)							P					
FDP_ACC.1(3)	P	P	P									
FDP_ACF.1(1)	S	S	S				S					
FDP_ACF.1(2) FDP_ACF.1(3)	S	S	S				3					
FDP_IFC.2	S	S	S									P
FDP_IFF.1												S
FDP_RIP.1	P											Б
FIA_AFL.1	-						S					
FIA_ATD.1							S					
FIA_UAU.1							P					P
FIA_UAU.7							S					
FIA_UID.1	S	S	S	S	S	S	P		S			P
FIA_USB.1							P					
FMT_MSA.1(1)	S	S	S									
FMT_MSA.1(2)							S					
FMT_MSA.1(3)	S	S	S									
FMT_MSA.1(4)	-	-	-									S
FMT_MSA.3(1)	S	S	S				C					
FMT_MSA.3(2)	S	S	S				S					
FMT_MSA.3(3) FMT_MSA.3(4)	3	۵	3									S
FMT_MTD.1				P	P	P						3
FMT_SMF.1	S	S	S	S	S	S						
FMT_SMR.1	S	S	S	S	S	S	S					
FPT_FDI_EXP.1	5	5	5	5	5	5						P
FPT_STM.1									S			1
FPT_TST.1								P				
FTA_SSL.3							P					P
FTP_ITC.1	P	P	P	P	P	P						

Table 40: Security Requirements Rationale

Objectives	Description	SFRs	Purpose
O.DOC.NO_DIS O.DOC.NO_ALT O.FUNC.NO_ALT	Protection of User Data from unauthorized disclosure or alteration	FDP_ACC.1(1)(3)	Enforces protection by establishing an access control policy.
		FDP_ACF.1(1)(3)	Supports the access control policy by providing an access control function.
		FIA_UID.1	Supports access control and security roles by requiring user identification.
		FMT_MSA.1(1)(3)	Supports access control function by enforcing control of security attributes.
		FMT_MSA.3(1)(3)	Supports access control and information flow control function by enforcing control of security attribute defaults.
		FMT_SMF.1	Supports control of security attributes by requiring functions to control attributes.
		FMT_SMR.1	Supports control of security attributes by requiring security roles.
		FCS_CKM.1	Supports cryptographic operation by requiring the key generation for HDD encryption
		FCS_CKM.4	Supports cryptographic operation by requiring the key destruction for HDD encryption
		FCS_COP.1	Enforces protection by requiring the cryptographic operation for HDD encryption.
		FTP_ITC.1	Enforces protection by requiring the use of trusted channels for communication of data over Shared-medium Interfaces.
O.DOC.NO_DIS	Protection of User Document Data from unauthorized disclosure	FDP_RIP.1	Enforces protection by making residual data unavailable.
O.PROT.NO_ALT O.CONF.NO_DIS O.CONF.NO_ALT	Protection of TSF Data from Unauthorized disclosure or alteration	FIA_UID.1	Supports access control and security roles by requiring user identification.
_		FMT_MTD.1	Enforces protection by restricting access.
		FMT_SMF.1	Supports control of security attributes by requiring functions to control attributes.
		FMT_SMR.1	Supports control of security attributes by requiring security

Objectives	Description	SFRs	Purpose
			roles.
		FCS_CKM.1	Supports cryptographic operation by requiring the key generation for HDD encryption
		FCS_CKM.4	Supports cryptographic operation by requiring the key destruction for HDD encryption
		FCS_COP.1	Enforces protection by requiring the cryptographic operation for HDD encryption.
		FTP_ITC.1	Enforces protection by requiring the use of trusted channels for communication of data over Shared-medium Interfaces
O.USER. AUTHORIZED	Authorization of Normal Users and Administrators to use the TOE	FDP_ACC.1(2)	Enforces authorization by establishing an access control policy.
		FDP_ACF.1(2)	Supports the access control policy by providing an access control function.
		FIA_AFL.1	Supports authentication by handling authentication failure.
		FIA_ATD.1	Supports authorization by associating security attributes with users.
		FIA_UAU.1	Enforces authorization by requiring user authentication.
		FIA_UAU.7	Supports authorization by protecting authentication feedback.
		FIA_UID.1	Enforces authorization by requiring user identification.
		FIA_USB.1	Enforces authorization by distinguishing subject security attributes associated with user roles.
		FMT_MSA.1(2)	Supports access control function by enforcing control of security attributes.
		FMT_MSA.3(2)	Supports access control and information flow control function by enforcing control of security attribute defaults.
		FMT_SMR.1	Supports authorization by requiring security roles.
		FTA_SSL.3	Enforces authorization by terminating inactive sessions.
O.INTERFACE. MANAGED	Management of external interfaces	FDP_IFC.2	Enforces management by establishing a network access control policy.
		FDP_IFF.1	Supports the network access control policy by providing an information flow control

Objectives	Description	SFRs	Purpose
			function.
		FIA_UAU.1	Enforces management of external interfaces by requiring user authentication.
		FIA_UID.1	Enforces management of external interfaces by requiring user identification.
		FMT_MSA.1(4)	Supports information flow control function by enforcing control of security attribute.
		FMT_MSA.3(4)	Supports information flow control function by enforcing control of security attribute defaults.
		FTA_SSL.3	Enforces management of external interfaces by terminating inactive sessions.
		FPT_FDI_EXP.1	Enforces management of external interfaces by requiring (as needed) administrator control of data transmission from external Interfaces to Shared-medium Interfaces.
O.SOFTWARE. VERIFIED	Verification of software integrity	FPT_TST.1	Enforces verification of software by requiring self-tests.
O.AUDIT.LOGGED	Logging and authorized access to audit events	FAU_GEN.1	Enforces audit policies by requiring logging of relevant events.
		FAU_GEN.2	Enforces audit policies by requiring logging of information associated with audited events.
		FIA_UID.1	Supports audit policies by associating a user's identity with events.
		FPT_STM.1	Supports audit policies by requiring time stamps associated with events.
O.AUDIT_STORAG E.PROTECTED	Protected audit trail storage and prevention of audit data loss	FAU_STG.1	Enforces protection of audit trail storage by preventing unauthorized modifications to the stored audit records in the audit trail.
		FAU_STG.4	Enforces prevention of audit data loss by overwriting the oldest stored audit records.
O.AUDIT_ACCESS. AUTHORIZED	Access control of audit records only by authorized persons	FAU_SAR.1	Enforces the audit review function by providing authorized U.ADMINISTRATOR with the ability to read all of audit information from the audit records.
		FAU_SAR.2	Enforces restriction of the audit review function by prohibiting

Objectives	Description	SFRs	Purpose
			all users read access to the audit
			records, except those users that
			have been granted access
			specifically.

6.3.2 Security Assurance Requirements Rationale

Security assurance requirements of this security target conform to IEEE Std 2600.1-2009 Version 1.0 (CCEVS-VR-VID10340-2009, June 12, 2009) as known as U.S. Government Protection Profile for Hardcopy Devices in Basic Robustness Environments [PP].

This Security Target has been developed for Hardcopy Devices used in restrictive commercial information processing environments that require a relatively high level of document security, operational accountability, and information assurance. The TOE environment will be exposed to only a low level of risk because it is assumed that the TOE will be located in a restricted or monitored environment that provides almost constant protection from unauthorized and unmanaged access to the TOE and its data interfaces. Agents cannot physically access any non-volatile storage without disassembling the TOE, except for removable non-volatile storage devices, where protection of User and TSF Data are provided when such devices are removed from the TOE environment. Agents have limited or no means of infiltrating the TOE with code to effect a change, and the TOE self-verifies its executable code to detect unintentional malfunctions. As such, the Evaluation Assurance Level 3 is appropriate.

EAL 3 is augmented with ALC_FLR.2, Flaw reporting procedures. ALC_FLR.2 ensures that instructions and procedures for the reporting and remediation of identified security flaws are in place, and their inclusion is expected by the consumers of this TOE.

6.4 Dependency Rationale

6.4.1 SFR Dependencies

Table 41: Dependencies on the TOE Security Functional Components

No.	TOE Security Functional Requirements	Claimed Dependencies	Dependencies Satisfied in ST (No.)
1	FAU_GEN.1	FPT_STM.1	37
2	FAU_GEN.2	FAU_GEN.1, FIA_UID.1	1, 23
3	FAU_SAR.1	FAU_GEN.1	1
4	FAU_SAR.2	FAU_SAR.1	3
5	FAU_STG.1	FAU_GEN.1	1
6	FAU_STG.4	FAU_STG.1	5

7	FCS_CKM.1	[FCS_CKM.2 or FCS_COP.1] FCS_CKM.4	8, 9
8	FCS_CKM.4	[FDP_ITC.1, or FDP_ITC.2, or FCS_CKM.1]	7
9	FCS_COP.1	[FDP_ITC.1, or FDP_ITC.2, or FCS_CKM.1] FCS_CKM.4	7, 8
10	FDP_ACC.1(1)	FDP_ACF.1(1)	13
11	FDP_ACC.1(2)	FDP_ACF.1(2)	14
12	FDP_ACC.1(3)	FDP_ACF.1(3)	15
13	FDP_ACF.1(1)	FDP_ACC.1(1), FMT_MSA.3(1)	10, 29
14	FDP_ACF.1(2)	FDP_ACC.1(2), FMT_MSA.3(2)	11, 30
15	FDP_ACF.1(3)	FDP_ACC.1 (3), FMT_MSA.3(3)	11, 31
16	FDP_IFC.2	FDP_IFF.1	17
17	FDP_IFF.1	FDP_IFC.1, FMT_MSA.3(4)	16, 32
18	FDP_RIP.1	-	-
19	FIA_AFL.1	FIA_UAU.1	21
20	FIA_ATD.1	-	-
21	FIA_UAU.1	FIA_UID.1	23
22	FIA_UAU.7	FIA_UAU.1	21
23	FIA_UID.1	FIA_UAU.1	21
24	FIA_USB.1	FIA_ATD.1	20
25	FMT_MSA.1(1)	[FDP_ACC.1(1) or FDP_IFC.1], FMT_SMR.1, FMT_SMF.1	10, 34, 35
26	FMT_MSA.1(2)	[FDP_ACC.1(2) or FDP_IFC.1], FMT_SMR.1, FMT_SMF.1	11, 34, 35
27	FMT_MSA.1(3)	[FDP_ACC.1(3) or FDP_IFC.1], FMT_SMR.1, FMT_SMF.1	12, 34, 35

28	FMT_MSA.1(4)	[FDP_ACC.1 or FDP_IFC.1], FMT_SMR.1, FMT_SMF.1	16, 34, 35
29	FMT_MSA.3(1)	FMT_MSA.1(1) FMT_SMR.1	25, 34
30	FMT_MSA.3(2)	FMT_MSA.1(2) FMT_SMR.1	26, 34
31	FMT_MSA.3(3)	FMT_MSA.1(3) FMT_SMR.1	27, 34
32	FMT_MSA.3(4)	FMT_MSA.1(4) FMT_SMR.1	28, 34
33	FMT_MTD.1	FMT_SMR.1, FMT_SMF.1	34, 35
34	FMT_SMF.1	-	-
35	FMT_SMR.1	FIA_UID.1	23
36	FPT_FDI_EXP.1	FMT_SMF.1, FMT_SMR.1	34, 35
37	FPT_STM.1	-	-
38	FPT_TST.1	-	-
39	FTA_SSL.3	-	-
40	FTP_ITC.1	-	-

6.4.2 SAR Dependencies

The dependency of each assurance package (EAL3) provided by the CC is already satisfied.

ALC_FLR.2 added to the assurance package (EAL3) has no dependency relationship with others, so it is satisfied.

7 TOE Summary Specification

7.1 TOE Security Functions

This section presents the security functions performed by the TOE to satisfy the identified SFRs in Section 6.1

- Identification & Authentication (TSF_FIA)
- Network Access Control (TSF_NAC)
- Security Management (TSF_FMT)
- Security Audit (TSF_FAU)
- Image Overwrite (TSF_IOW)
- Data Encryption (TSF_NVE)
- Fax Data Control (TSF_FLW)
- Self Testing (TSF_STE)
- Secure Communication (TSF_SCO)

7.1.1 Identification & Authentication (TSF_FIA)

Relevant SFR: FIA_AFL.1, FIA_ATD.1, FIA_UAU.1, FIA_UAU.7, FIA_UID.1, FIA_USB.1, FTA_SSL.3, FDP_ACC.1(1)(2)(3), FDP_ACF.1(1)(2)(3)

U. ADMINISTRATOR can select the authentication method among basic authentication, application authentication, and device authentication. If the device authentication selected, it requests U.USER to login before using all device applications. In this case, U.USER cannot use any application without logging in.

U. ADMINISTRATOR can select the login identification method.

- Local authentication is performed internally by the TOE (for U.USER).
- Remote authentication is performed externally by authentication servers (SMB, Kerberos, LDAP server) in the operational environment of the TOE (only for U.NORMAL).

U.USER should be identified and authenticated by entering as ID and Password to access the TOE's functions.

The TOE restricted the number of consecutive invalid authentication attempts as 3 times. When the number of consecutive invalid authentication attempts has exceeded the limit number within 3 minutes, the account will be locked for 5 minutes. If U.USER is idle for 3 minutes, the mutual session will be terminated automatically.

The TOE can restrict U.USER from accessing the machine or application. U. ADMINISTRATOR can also give specific permission for U.USER to only use certain features of the machine based on User ID, Group ID.

The TOE does not display the entered U.USER's login password while the authentication is in progress. The TOE displays a sequence of '*' or '•' characters whose length is the same as that of the entered.

If U.USER is identified and authenticated, the use of the TOE by the U.USER is allowed as the identified User Role. The User Role assigned to the User ID and User group ID at login will be maintained during a session.

U.ADMINISTRATOR can make periodical password expiration compulsory. If password expiration period is enabled, the default period value is 90 days and can be set to 1-180 day(s).

TOE enforces the Common Access Control SFP, TOE Function Access Control SFP, and Service (PRT, SCN, CPY, FAX) Access Control SFP based on the User ID, User Role and User Group ID when U.NORMAL performs read/delete/modify operations on the data (D.DOC, D.FUNC) owned by U.NORMAL or when U.NORMAL accesses print/scan/copy/fax functions offered by the MFP.

- Common Access Control SFP

U.NORMAL is able to perform modify & delete operations on the objects (D.FUNC) owned by his/her own when doing print/scan/fax-in/fax-out job, and U.NORMAL is able to perform delete operation on the objects (D.DOC) owned by his/her own. In other words, U.NORAL is denied to perform the operations on the object except for his/her own documents.

- TOE Function Access Control SFP

Base on security attribute (User ID, User Role, User Group ID), U.NORMAL is able to execute the printing/scanning/copying/faxing functions explicitly authorized by U.ADMINISTRATOR to use the function.

- Service (PRT, SCN, CPY, FAX) Access Control SFP

U.NORMAL is able to perform read operation on the objects (D.DOC) owned by his/her own when doing print/scan/fax-in/fax-out job. In other words, U.NORAL is denied to perform the operation on the object except for his/her own documents. However, there is no access control restriction associated with a copy job.

7.1.2 Network Access Control (TSF NAC)

Relevant SFR: FDP IFC.2, FDP IFF.1, FMT MSA.1(4), FMT MSA.3(4)

The TOE has a network interface to communicate through the network. The TOE can send/receive data and configuration information.

The TOE enforces the network access control policy on external IT entities for the network packet and all operation that cause that information to flow to and from external IT entities.

The TOE provides two network access control policies.

- Protocol/Port control:
- 1) Network protocols: Raw TCP/IP Printing, LPR/LPD, HTTP, SLP, UPnP, mDNS, WINS, SNMPv1/v2, IPv6, HTTPS, DDNS, WSD, SNMPv3 Protocol
- 2) Service port number: Logical channel in the range of 1 to 65535

The TOE only allows access from authorized ports, connection using authorized protocol services by configuring the port number, and enabling/disabling network services accessing the MFP system. The default values of protocol/port are "disabled". Therefore, all packets will be denied until U.ADMINISTRATOR's changes. Only U.ADMINISTRATOR can query and modify these functions.

- IP and MAC Filtering:

U.ADMINISTRATOR can manage (query, modify, delete and add) filtering rules for IPv4/IPv6 address and MAC address.

U.ADMINISTRATOR can register specific IP/MAC filtering rules.

All packets are allowed if there is no IP and MAC filtering rule registered by U.ADMINISTRATOR.

1) IP filtering

All packets are only allowed as IP filtering rule registered by U.ADMINISTRATOR

U.ADMINISTRATOR can register priority to perform a filtering and services to accept.

(Services to accept: Raw TCP/IP Printing, LPR/LPD, HTTP, IPP, SNMP / Priority: 1~9)

2) MAC filtering

All packets via MAC addresses registered by U.ADMINISTRATOR are not allowed

In summary, all packets are denied if one of the below conditions are not satisfied;

- a) The source IP /MAC address should not match the IP/MAC filtering rule (blocking list) registered by U.ADMINISTRATOR
- b) The service port number of information should match the service port number registered by U.ADMINISTRATOR]

7.1.3 Security Management (TSF FMT)

Relevant SFR: FMT_MSA.1(1)(2)(3)(4), FMT_MSA.3(1)(2)(3)(4), FMT_MTD.1, FMT_SMF.1, FMT_SMR.1

The TOE accomplishes security management for the security function, TSF data, and security attribute. Only U.ADMINISTRATOR can manage the security functions after identification and authentication.

The TOE shall restrict the ability to query, modify, delete, and add the security attributes accessible to U.ADMINISTRATOR.

Table 42: Management of Security Attributes

Security Attributes	Selection Operation				
Security Attributes	query	modify	delete	[add]	
MAC Address	0	0	0	0	
IPv4 or IPv6 Address	0	O	Ö	0	

Protocol (to deny)	0	0		
Port	0	0		
User Role, User ID, User group ID	0	0	0	0

The TOE shall restrict the ability to query, modify, delete, and add the TSF data to the authorized identified roles.

Table 43: Management of TSF data

TSF data	Selection Operation				the authorized identified roles
	query	modify	delete	[add]	
Kerberos Server Configuration	0	0	0	0	
SMB Server Configuration	0	0	0	0	
LDAP Server Configuration	0	0	0	0	
FTP Server Configuration	0	0			
SMTP Server Configuration	0	0			
Address Book	\circ	0	0	0	
Log in Identification	\circ	0			
Log in Restriction	0				
Log out Policy	0	0			
User Role (Authority)	0	0	0	0	
External User Role	0	0	0	0	U.ADMINISTRATOR
User Profile (Id, Password, Group)	0	0	0	0	
Group Profile (Name, Role)	0	0	0	0	
Audit Log Data	0				
Network Protocol and Port Configuration	0	0			
Digital Certificate	\circ	0	\circ	0	
IPv4/6 filtering Address	0	0	0	0	
MAC filtering Address	0	0	\circ	0	
Image Overwrite configuration	0	0	-		
Application Management	0	0	0	0	
Password(U.NORMAL)		0	-		
Network Protocol and Port Configuration	0				U.NORMAL

The TOE shall be capable of performing the following management functions:

Table 44: Management Functions

Management Functions				
Management of Audit data (review)				
Management of Common Access Control rules				
Management of TOE Function Access Control rules				
Management of Service Access Control rules				
Management of MAC filtering rules				
Management of IP filtering rules				
Management of Protocol/Port information flow control rules				
Management of Image overwrite function				
Management of User attributes (User ID, User Name, Password, Email, Fax No, and Group ID)				

Management Functions		
Management of security roles (User Group ID)		
Management of TSF testing (initiation)		
Management of fax forward functions		

There are two types of Users in the TOE; U.NORMAL and U.ADMINISTRATOR:

U.ADMINISTRATOR has been specifically granted the authority to perform security management of the TOE and U.NORMAL is authorized to perform User Document Data processing functions (Copy, Scan, Fax, Print) of the TOE and to modify his/her own password.

U.USER has five roles: ADMIN, GENERAL USER, GUEST, LIMITED RESOURCE USER, RESTRICTED INFOR USER.

Each role type has different rights predefined. U.NORMAL has no permission to access the security management of the TOE as a general rule.

The TOE supports the role management and user profile to manage U.USER.

- -Role Management: U.ADMINISTRATOR can give permissions to U.NORMAL to only use certain features of the machine and can give different rights to different U.NORMAL by using role management.
- -User profile: The TOE shall store U.USER's information on the TOE. U.ADMINISTRATOR can use this feature to manage the U.USER's authorization. The U.NORMAL is allowed to modify his/her password.

7.1.4 Security Audit (TSF_FAU)

Relevant SFR: FAU_GEN.1 FAU_GEN.2, FAU_SAR.1, FAU_SAR.2, FAU_STG.1, FAU_STG.4, FPT_STM.1

The TOE provides an internal capability to generate a audit record of the security audit event (job log, security event log, operation log) and audit data includes the following information (type of event, date and time of the event, subject identity, success or failure, log out, access, enabled and disabled).

U.ADMINISTRATOR only has the capability to manage this function and to read all of the audit data (job log, security event log, operation log) from the audit records.

The TOE protects the stored audit records in the audit trail from unauthorized deletion. Additionally, the TOE provides a capability to export audit log data from the TOE.

If the audit trail is full, the TOE overwrites the oldest stored audit records. After that, a new audit log is generated.

Time & Date values used in security audit only can be changed by U.ADMINISTRATOR manually. TOE use only internal time-stamps.

Table 45: Security Audit Event

Auditable Events	Relevant SFR	Audit Level	Additional Information
Job completion	FDP_ACF.1(1)(2)	Not specified	Type of job

Both successful and unsuccessful use of the authentication mechanism	FIA_UAU. 1	Basic	None required
Both successful and unsuccessful use of the identification mechanism	FIA_UID. 1	Basic	Attempted user identity, if available
Termination of an interactive session by the session termination mechanism	FTA_SSL.3	Minimum	None required
Use of the management functions	FMT_SMF.1	Minimum	None required
Modifications to the group of users that are part of a role	FMT_SMR.1	Minimum	None required
Log data access	FMT_MTD.1	Not specified	None required
Manual Image Overwrite	FDP_RIP.1	Not specified	None required
Execution of the TSF self tests and the results of the tests	FPT_TST.1	Not specified	None required
Failure of the trusted channel functions	FTP_ITC.1	Minimum	None required
Change to the time	FPT_STM.1	Minimum	None required

7.1.5 Image Overwrite (TSF_IOW)

Relevant SFR: FDP_RIP.1

The TOE provides Image Overwrite functions that delete the stored file from the hard disk drive. The Image Overwrite function consists of Automatic Image Overwrite and Manual Image Overwrite. The TOE implements an Automatic Image Overwrite to overwrite temporary files created during the copying, printing, faxing and scanning (scan-to-email, scan-to-FTP, or scan-to-SMB task processes). The image overwrite security function can also be invoked manually only by U.ADMINISTRATOR (Manual Image Overwrite) through the LUI. Once invoked, the Manual Image Overwrite cancels all print and scan jobs, halts the printer interface (network), overwrites the contents of the reserved section on the hard disk according to the overwrite method set by U.ADMINISTRATOR, which are DoD 5200.28-M, Australian ACSI 33, and German standard (VSITR) standard, and Custom. If there are any problems during overwriting, the Manual Image Overwrite job automatically restarts to overwrite.

The options for U.ADMINISTRATOR to configure the Image Overwrite are as follows:..

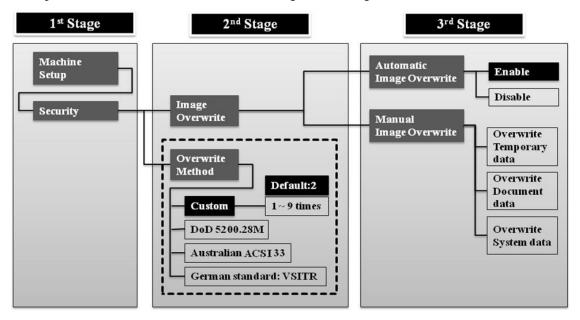


Figure 3: The process of Image Overwrite

Automatic Image Overwrite will remove temporary area used for job operation after job completion. U.ADMINISTRATOR shall manage the Automatic Image Overwrite feature whether it enable or disable.

7.1.6 Data Encryption (TSF NVE)

Relevant SFR: FCS_CKM.1, FCS_CKM.4, FCS_COP.1

The TOE provides an encryption function during the data storage procedure and decryption function in the process of accessing stored data from the hard disk drive.

The TOE generates cryptographic keys when the TOE is initialized at the first setout. The secure key (256 bits) is used for encrypting and decrypting user data and TSF data stored in the HDD.

The access to this key is not allowed to any U.USER including U.ADMINISTRATOR.

The TSF destroys cryptographic keys in accordance with overwriting a used cryptographic key with a newly generated cryptographic key.

- Encryption and Decryption:

Before storing temporary data, document data, and system data on the HDD of the MFP, the TOE encrypts the data using the AES 256 algorithm and cryptographic key.

When accessing stored data, the TOE decrypts the data using the same algorithm and key.

Therefore, the TOE protects data from unauthorized reading even if the HDD is stolen.

7.1.7 Fax Data Control (TSF FLW)

Relevant SFR: FPT_FDI_EXP.1

If the received fax data includes malicious content, it may threaten the TOE asset such as the TOE itself or network components. To prevent this kind of threat, the TOE inspects whether the received fax image is standardized with MMR, MR, or MH of T.4 specifications. When non-standardized format data are discovered, the TOE destroys the fax image.

- The fax modem controller in the TOE is physically separated from the MFP controller, and fax function is logically separated from MFP functions.
- The fax interface only answers to the predefined fax protocol and never answers to any other protocol.
- The fax modem controller provides only a standardized fax image format of MMR, MR, or MH of T.4 specification. Therefore, the TOE does not answer to non-standardized format data.

The TOE restricts forwarding of data to external interfaces. Direct forwarding of data from one external interface to another one requires explicit allowance by an authorized administrative role.

7.1.8 Self Testing (TSF_STE)

Relevant SFR: FPT_TST.1

The TOE performs a suite of self tests during initial start-up.

Self testing executes the TSF function to verify the correct operation of all of the HDD Encryption Function.

The TOE extracts the HDD encryption key data and calculates the hash value of HDD encryption key using SHA 256. Then, the TOE compares the calculated hash value with pre-stored hash value of encryption key data to verify the integrity of encryption key data.

Additionally, the TOE executes the SHA256 hash algorithm with executable codes for all of the TSF functions. It also compares the resulting hash data with saved data to verify the integrity

If the compared result is the same, integrity verification is successful.

When the TOE executes the self testing, the TOE generates audit log data for self testing.

U.ADMINISTRATOR is authorized to view the audit log.

7.1.9 Secure Communication (TSF_SCO)

Relevant SFR: FTP_ITC.1

The TOE also provides secure communication between the TOE and the other trusted IT product by IPSec.

IPSec provides securing Internet Protocol communications by authenticating and encrypting each IP packet of a communication session.

The IPSec will be initialized in the process of booting on MFP. The network using IPSec will be only allowed to communicate with MFP.